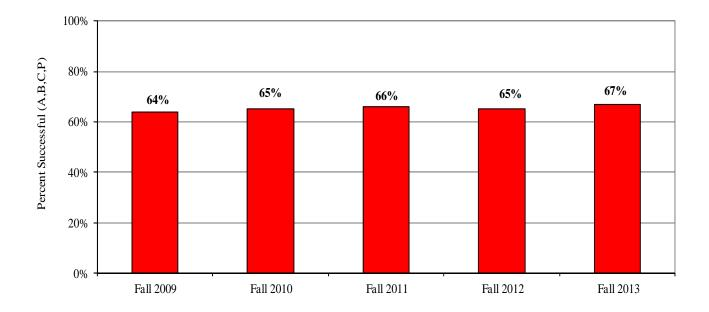


Institution-Set Standards for Improvement

November 2014

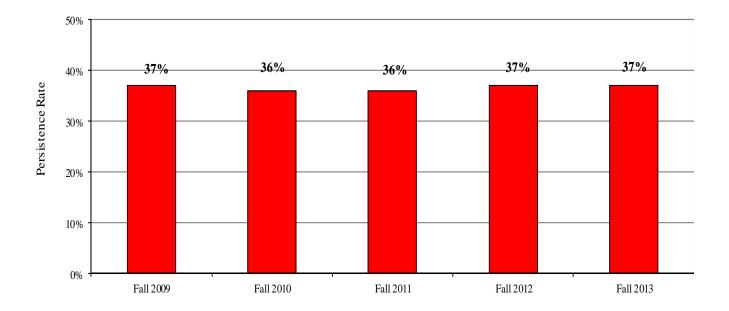
SUCCESSFUL COURSE COMPLETION



Course completion rates for traditional programs (not including fire academy, criminal justice academy, business seminar) increased 3 percentage points in the last five years.

Goal: increase 2% annually

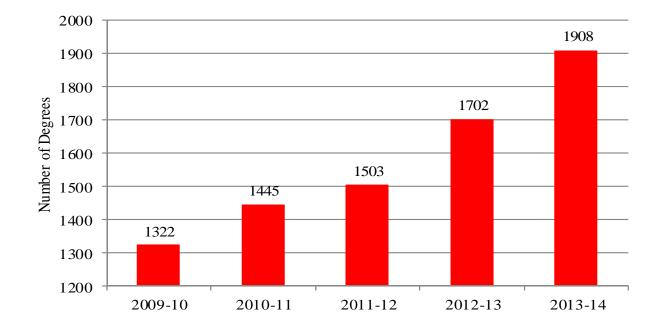
FALL TO FALL PERSISTENCE



The rates of students who completed a course in prior semester and found enrolled at census week in the next fall semester have held steady.

Goal: increase 1% annually

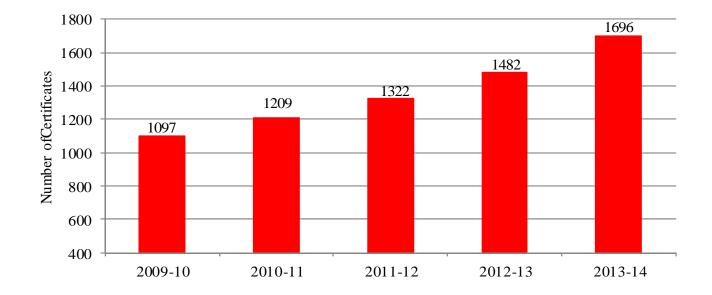
OF DEGREES AWARDED



The number of degrees awarded has increased 44 percentage points in the last five years. The top five degrees awarded are Liberal Arts, Nursing, Business Administration, Fire Technology - Public Service and Occupational Therapy Assistant.

Goal: increase 2% annually

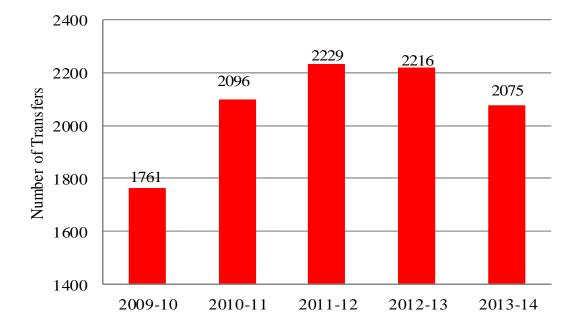
of CERTIFICATES AWARDED



The number of certificates of proficiency (<18 units) and certificates of achievement awarded increased 55 percentage points in the last five years.

Goal: increase 2% annually

TRANSFERS to 4-YR UNIVERSITIES



Transfers to four-year universities dropped 7 percentage points in the last three years.

Goal: increase 4% annually

GOALS FOR ACHIEVEMENT

Measures	Goals	Responsible Party	Progress Report (December 2014)	Reassessment of Goals
Successful Course Completion	Increase 2% annually		Increased 2 percentage points, from 65% to 67%	
Fall to Fall Persistence	Increase 1% annually		No growth, held steady at 37%	
# of Degrees Awarded	Increase 2% annually		Increased 12 percentage points (1702 to 1908)	
# of Certificates Awarded	Increase 2% annually		Increased 14 percentage points (1482 to 1696_	
Transfers to 4-yr Universities	Increase 4% annually		Decreased 6 percentage points (2216 to 2075)	