#### RANCHO SANTIAGO COMMUNITY COLLEGE DISTRICT

website: Fiscal Resources Committee

## Agenda for Wednesday, September 21, 2022

1:30 p.m. - 3:00 p.m. Zoom Meeting

- 1. Welcome
- 2. State/District Budget Update Iris Ingram
  - 2022-23 Adopted Budget
  - 9/12/2022 Board PowerPoint presentation on the 2022-23 Adopted Budget
  - SSC CPI Flat in July
  - SSC Fiscal Committees Take up Suspense Files
  - SSC Top Legislative issues-August 19, 2022
  - SSC Improving Economic indicators at the Start of the Fiscal Year
  - SSC Budget Cleanup Legislation Summarized
  - SSC Legislature Wraps up the 2021-22 Legislative Session
  - SSC Governor Newsom Signs a Handful of Community College Bills
  - SSC Calculating Your Annual Gann Limit
  - SSC U.S. Headline Inflation Ticks Up Again
  - DOF Finance Bulletin-August 2022
- 3. Proposed Increase in Board Policy Contingency Reserve
- 4. Multi-year Projections
- 5. Budget Town Halls Feedback for Topics
- 6. 2023-24 Draft Budget Calendar
- 7. Standing Report from District Council Jim Isbell
- 8. Informational Handouts
  - District-wide expenditure report link: https://intranet.rsccd.edu
  - Vacant Funded Position List as of September 12, 2022
  - Monthly Cash Flow Summary as of August 31, 2022
  - SAC Planning and Budget Committee Agendas and Minutes
  - SCC Budget Committee Agendas and Minutes
  - Districtwide Enrollment Management Workgroup Minutes
- 9. Approval of FRC Minutes August 17, 2022
- 10. Other

Next FRC Committee Meeting: Wednesday, October 19, 2022, 1:30 – 3:00 pm

The Rancho Santiago Community College District aspires to provide equitable, exemplary educational programs and services in safe, inclusive, and supportive learning environments that empower our diverse students and communities to achieve their personal, professional, and academic goals.

PUBLIC EDUCATION'S POINT OF REFERENCE FOR MAKING EDUCATED DECISIONS

# CPI Flat in July



Copyright 2022 School Services of California, Inc.

## posted August 11, 2022

The Bureau of Labor Statistics reported that the Consumer Price Index (CPI)—the U.S. measure of inflation—remained unchanged from June 2022, resulting in an unadjusted annual inflation of 8.5%. Recall that annual inflation just a month ago measured at 9.1%. When excluding the costs for food and energy, annual inflation increased by 5.9%.

Key drivers for July CPI were significant reductions in energy costs, which as a basket of goods, decreased by 4.6% from June 2022 levels. While this reduction offsets the more modest monthly cost increases of food and shelter, the unadjusted annual cost of energy is still up by 32.9% when compared to a year ago July, with gasoline up by 44.0% and fuel up by 75.6% from a year ago.

Certainly, U.S. residents are breathing a sigh of relief from what was mounting energy costs on the one hand, but on the other hand they continue to feel pressure in their wallets from the rising cost of food, which increased at an annual rate of 10.9%—the largest annual increase since May 1979.

Since inflation is one of the significant factors that can lead to an economic recession, as well as influences annual cost-of-living adjustments (COLAs), we will continue to monitor the CPI closely, recognizing that COLA for education funding purposes is specifically determined by a federal price deflator for government entities.

PUBLIC EDUCATION'S POINT OF REFERENCE FOR MAKING EDUCATED DECISIONS

# Fiscal Committees Take up Suspense Files



Copyright 2022 School Services of California, Inc.

posted August 12, 2022

On Thursday, August 11, 2022, Senator Anthony Portantino (D-La Cañada Flintridge) and Assemblymember Chris Holden (D-Pasadena), chairs of the Appropriations Committees in their respective houses, dispatched several hundred bills with little commentary other than to announce the vote and provide a short description of any amendments taken.

The committees met to act on the 800-plus bills that were pending consideration on each suspense file. The suspense files serve as a legislative 'purgatory' where legislation that has a fiscal impact is placed until all the measures having an impact on the state's finances can be considered together. The bills approved by the committees will move forward to the Senate and Assembly floors for consideration before the session adjourns on August 31, 2022. Since we are in the second year of the 2021–22 legislative session, any bill that was held by the committee is considered dead, absent any rule waivers.

Below is a summary of noteworthy community college bills that will be moving forward to the house floors, and also those significant community college bills that were ultimately held by the committee. Many of the approved bills that we summarize below will be amended (and some quite significantly), but since the specific language of those amendments is not yet available, we will use next week's "Top Legislative Issues" article to provide updated summaries for many of the key measures below.

## **Bills Approved by the Appropriations Committees**

<u>Assembly Bill (AB) 102</u> (Holden)—Pupil Attendance at Community Colleges: College and Career Access Pathways Partnerships: County Offices of Education. This bill would eliminate the 2027 sunset date for College and Career Access Pathways (CCAP) partnerships, effectively allowing dual enrollment programs to continue indefinitely. The bill would also allow county offices of education to participate in CCAP partnerships, which would provide students in juvenile court schools access to dual enrollment programs. *Will be amended*.

<u>AB 1187</u> (Irwin, D-Thousand Oaks)—Community Colleges: Tutoring. This bill would provide that supervised tutoring for all credit and noncredit courses, as authorized pursuant to regulations adopted by the Board of Governors (BOG) by July 31, 2023, is eligible for state apportionment funding. *Will be amended*.

- <u>AB 1232</u> (McCarty, D-Sacramento)—Community Colleges: Nonresident Tuition Fees: English as a Second Language Courses. This bill would add an exception to the requirement for payment of the California Community College (CCC) nonresident tuition for specified students enrolled in a credit English as a second language course.
- <u>AB 1655</u> (Jones-Sawyer, D-South Los Angeles)—State Holidays: Juneteenth. This bill would add June 19, known as "Juneteenth," to the list of state holidays and would thus require public K-12 schools and community colleges to close every June 19. *Will be amended*.
- <u>AB 1667</u> (Cooper, D-Elk Grove)—State Teachers' Retirement System: Administration. This bill would create a process to ensure that community college districts (CCDs) and K-12 school districts receive timely and accurate information from the California State Teachers' Retirement System, reducing the likelihood of reporting mistakes in the future.
- <u>AB 1705</u> (Irwin)—Seymour-Campbell Student Success Act of 2012: Matriculation: Assessment. This bill would require community colleges to maximize the probability that students enter and complete transfer-level coursework in English and mathematics within a one-year timeframe of their initial attempt in the discipline.
- <u>AB 1856</u> (Medina, D-Riverside)—Community Colleges: Part-Time Employees. This bill would increase the maximum amount of instructional hours that a part-time community college faculty member could teach at a community college from the range of 60-67% of a full-time equivalent load to 80-85%.
- <u>AB 1942</u> (Muratsuchi, D-Torrance)—Community Colleges: Funding: Instructional Service Agreements With Public Safety Agencies. This bill would, commencing with the 2024-25 fiscal year, require instruction provided by CCDs, under instructional service agreements with public safety agencies, to be funded under the apportionment formula used for instruction in career development and college preparation.
- <u>AB 1949</u> (Low, D-Campbell)—Bereavement Leave. This bill would require private employers with five or more employees and public sector employers to provide their employees, who have been employed for at least 30 days, five unpaid days of bereavement leave upon the death of a family member (spouse or a child, parent, sibling, grandparent, grandchild, domestic partner, or parent-in-law).
- <u>AB 1958</u> (Fong, D-Monterey Park)—The Community College Student Access, Retention, and Debt Cancellation Program. This bill would establish the Community College Student Access, Retention, and Debt Cancellation Program to provide fiscal incentives to encourage the enrollment and re-enrollment of students at the CCC.
- <u>AB 2232</u> (McCarty)—School Facilities: Heating, Ventilation, and Air Conditioning Systems. This bill would require a covered school, including community colleges, to ensure that facilities have heating, ventilation, and air conditioning systems that meet the minimum ventilation rate requirements.

<u>AB 2459</u> (Cervantes, D-Riverside)—Postsecondary Education: Student Housing: Data Collection. This bill would require the office of the Chancellor of the CCC to require each campus that provides student housing to post on its external and internal internet websites, on the first day of every other month, information about the campus housing stock, the number of students requesting housing, and how many students are on waitlists. Will be amended.

<u>Senate Bill (SB) 886</u> (Wiener, D-San Francisco)—California Environmental Quality Act: Exemption: Public Universities: University Housing Development Projects. This bill would exempt from the California Environmental Quality Act a university housing development project carried out by a public university that meets specified conditions, until January 1, 2030.

<u>SB 1141</u> (Limon, D-Santa Barbara)—Public Postsecondary Education: Exemption From Payment of Nonresident Tuition. This bill would modify the current residency eligibility for tuition purposes for nonresident students (regardless of citizenship status) by requiring two years, instead of three years, of full-time attendance and attainment of credits at a California school or community college or at a combination of such schools. *Will be amended*.

## **Bills Held by the Appropriations Committees**

<u>AB 295</u> (Jones-Sawyer)—Public Postsecondary Education: Pilot Program for Free Cost of Attendance: Working Group. This bill would have required the Student Aid Commission to convene a working group to research and develop recommendations for the creation of a pilot program that would cover the cost of postsecondary education.

<u>AB 1505</u> (Rodriguez, D-Pomona)—Community Colleges: Full-Time Faculty Obligation. This bill would have required the BOG to adopt regulations to re-bench the full-time faculty obligation number (FON) for each CCD to be set to the actual FON reported for fall 2022 and then annually adjusted.

<u>AB 1602</u> (McCarty)—Student, Faculty, and Staff Housing: California Student Housing Revolving Loan Fund Act of 2022. This bill would have established the California Student Housing Revolving Loan Fund to provide zero-interest loans to qualifying applicants of public higher education segments for the purpose of constructing affordable student, faculty, and staff housing.

<u>AB 2738</u> (Reyes, D-San Bernardino)—Public Postsecondary Education: Community Colleges: Matriculation: Assessment. This bill would have required each CCD to make publicly available the schedule of courses and amount of time needed to obtain each associate degree and certificate offered by a community college in the district.

PUBLIC EDUCATION'S POINT OF REFERENCE FOR MAKING EDUCATED DECISIONS

# Top Legislative Issues—August 19, 2022



Copyright 2022 School Services of California, Inc. posted August 19, 2022

The last dash to the end of the legislative year kicked off last Thursday, August 11, 2022, with the Senate and Assembly Appropriations Committees taking up their suspense files and dispensing with more than 800 bills (see "Fiscal Committees Take up Suspense Files" in the August 2022 Community College Update).

Many of the bills that cleared the Appropriations Committees were amended over the past few days to address cost concerns or any issues that would make them potentially less successful in seeking Governor Gavin Newsom's signature. This week's "Top Legislative Issues" focuses on a number of noteworthy bills, with implications for community college districts (CCDs), that have been amended since last week's suspense file hearings.

All of these bills will get a full floor vote in the second house and, if they have been amended during their time there, will go back to their house of origin for a concurrence vote on amendments, and then it is off to Governor Newsom's desk. This all must be done before Friday, August 31, 2022—the deadline for bills to be sent to Governor Newsom in the regular session.

Due to the passage of Proposition 54 in 2016, all bills must be published in print and online for at least 72 hours before each house of the Legislature can vote on them. This means that all amended bills must be in print by Sunday, August 28, 2022, in order to comply with the 72-hour rule in the California Constitution.

To jump to certain topics, click on any of the appropriate links below:

- Access
- Education Finance
- <u>Employees</u>
- Governance and District Operations
- <u>Student Services</u>
- Tuition and Fees

• 2022 Legislative Calendar—Upcoming Holidays and Deadlines

#### Access

<u>Assembly Bill (AB) 102</u> (Holden, D-Pasadena)—Pupil Attendance at Community Colleges: College and Career Access Pathways Partnerships: County Offices of Education. As amended on August 11, 2022, this bill would eliminate the 2027 sunset date for College and Career Access Pathways (CCAP) partnerships, effectively allowing dual enrollment programs to continue indefinitely. AB 102 would also remove the 10% statewide limit for full-time equivalent students claimed as special admits and would allow county offices of education to participate in CCAP partnerships. Finally, the measure would specify that high schools, for the purposes of a CCAP partnership, include community schools, juvenile court schools, and adult education programs.

#### **Education Finance**

<u>AB 1187</u> (Irwin, D-Thousand Oaks)—Community Colleges: Tutoring. As amended on August 11, 2022, this bill would expand the type of noncredit courses that are eligible for state apportionment funding to include supervised tutoring for foundational skills, and for degree-applicable and transfer level courses authorized by the Board of Governors by July 31, 2023.

<u>AB 14.91</u> (McCarty, D-Sacramento)—Adult Education: Consortia: Carryover of Allocated Funds. As amended on August 11, 2022, this bill would authorize an adult education consortium to reduce a member's allocation by no more than the amount of the member's carryover if the consortium makes a finding by a majority vote, based on the member having excessive carryover for at least two consecutive fiscal years beginning with the 2022–23 fiscal year.

AB 1491 would also require a consortium with carryover from one or more prior fiscal years exceeding 20% to submit a written expenditure plan, including future corrective actions to reduce the consortium's carryover to below 20%, to the California Community Colleges (CCC) Chancellor and the State Superintendent of Public Instruction (SSPI). The bill would specify that, for each fiscal year that a consortium has carryover of more than 20%, the CCC Chancellor and the SSPI shall prescribe and assign technical assistance to that consortium to ensure that adequate adult education services are provided to the region in proportion to the region's available funding. The measure would also clarify that the CCC Chancellor and the SSPI ensure that the consortium funding remains dedicated to that consortium's region.

# **Employees**

<u>AB 1691</u> (Medina, D-Riverside)—Education Finance: Classified School and Community College Employee Summer Assistance Programs. As amended on August 11, 2022, this bill would add clarifying language to the CCC and K-12 Classified School Employee Summer Assistance Program. More specifically, AB 1691 would define "month" to mean 20 days or 4 weeks of 5 days each (including legal holidays) and would add clarifying language that for the 2023-24 fiscal year and beyond the program's operation shall be contingent upon an appropriation in the annual State Budget Act.

SSC Comment: As a reminder, the CCC Classified School Employee Summer Assistance Program was established via the 2022–23 Enacted State Budget, and this is the first fiscal year that CCDs can opt into the program on behalf of their classified employees.

<u>AB 2413</u> (Carrillo, D-Los Angeles)—Classified School and Community College Employees: Disciplinary Hearings: Compensation. As amended on August 10, 2022, this bill would prohibit suspension without pay, suspension or demotion with a reduction in pay, or dismissal of a permanent employee in a CCD or school district who timely requests a hearing on charges against them before a decision is rendered after the hearing. The exception to this rule would be if the governing board or impartial third-party hearing officer finds that the employer demonstrated that the employee engaged in criminal misconduct, misconduct that presents a risk of harm to students, staff, or property, or committed habitual violations of the district's policies or regulations.

If a hearing on the charges is conducted by an impartial third-party hearing officer pursuant to a collective bargaining agreement, AB 2413 would authorize a CCD or school district to stop paying a permanent employee before a decision is rendered after 30 calendar days from the date the hearing is requested.

Finally, the measure would specify that, to the extent it conflicts with a collective bargaining agreement entered into before January 1, 2023, its terms would not apply to the CCD or school district that is subject to that agreement until the expiration or renewal of the agreement.

# **Governance and District Operations**

<u>AB 2449</u> (Rubio, D-Baldwin Park)—Open Meetings: Local Agencies: Teleconferences. As amended on August 8, 2022, this bill would authorize, until January 1, 2026, members of a legislative body of a local agency, including CCDs, to use teleconferencing without noticing each teleconference location or making it publicly accessible, provided that at least a quorum of the members of the body participates in person at a singular physical location. The location of the in-person meeting must be clearly identified on the agenda, must be open to the public, and must be within the boundaries of the local agency's jurisdiction.

In order to use the above flexibility, AB 2449 would require the legislative body to meet the following requirements:

- Provide a two-way audio-visual platform and a live webcasting of the meeting by which the public may remotely observe the meeting and also address the legislative body
- Give notice of the means for the public to access the meeting and offer public comment in each instance the legislative body notices the meeting or posts the agenda
- Identify and include an opportunity for all persons to attend and address the legislative body directly via a call-in or virtual option, and at the in-person location of the meeting
- Provide an opportunity for the public to address the legislative body and offer comment in real time

<u>AB 2647</u> (Levine, D-Marin County)—Local Government: Open Meetings. As amended on August 4, 2022, this bill would exempt local agencies, including CCDs, from making materials available for public inspection at the time they distribute them to members of the legislative body less than 72 hours before the meeting, if the agency meets the following requirements:

- An initial staff report containing an executive summary and staff recommendation relating to the agenda item is made available for public inspection at least 72 hours before the meeting
- The local agency immediately posts any writing on its website in a position and manner that makes it clear that the writing relates to an agenda for an upcoming meeting
- The local agency lists the web address of its website on the agendas for all meetings of the legislative body of that agency
- The local agency makes physical copies available for public inspection, beginning the next regular business hours for the local agency, at the designated public office or location

#### **Student Services**

<u>AB 2459</u> (Cervantes, D-Riverside)—Postsecondary Education: Student Housing: Data Collection. As amended on August 11, 2022, this bill would require the CCC and California State University (CSU) chancellor offices to ensure that the campuses that provide campus-owned, campus-operated, or campus-affiliated student housing post on their external and internal websites, on the first day of every other month, information about the campus housing stock, the number of students requesting housing, and how many students are on waitlists.

<u>AB 2881</u> (Berman, D-Menlo Park)—Public Postsecondary Education: Students With Dependent Children. As amended on August 11, 2022, this bill would require each CCD and the CSU to grant priority enrollment to a student parent by July 1, 2023. The bill defines "student parent" as a student who has a child or children under 18 years of age who will receive more than half of their support from that student.

AB 2881 would require CCDs and the CSU to host a student parent webpage with on- and off-campus student parent services and resources and expand the information that students are to receive to include information about the California Special Supplemental Food Program for Women, Infants, and Children, the California Earned Income Tax Credit, and the Young Child Tax Credit by February 1, 2023.

#### **Tuition and Fees**

<u>Senate Bill 1141</u> (Limon, D-Santa Barbara)—Public Postsecondary Education: Exemption From Payment of Nonresident Tuition. As amended on August 15, 2022, this bill would modify the eligibility for paying nonresident tuition exemption at a California public postsecondary institution established for long-term

California residents, regardless of citizenship status, by removing the two-year cap on full-time attendance achieved in for-credit courses at a CCC campus that may count towards the three-year total attendance requirement that applies in existing law.

# 2022 Legislative Calendar—Upcoming Holidays and Deadlines

August 25—Last day to amend bills on the floor

August 31—Last day for each house to pass bills; Final Recess begins upon adjournment

PUBLIC EDUCATION'S POINT OF REFERENCE FOR MAKING EDUCATED DECISIONS

# Improving Economic Indicators at the Start of the Fiscal Year



Copyright 2022 School Services of California, Inc.

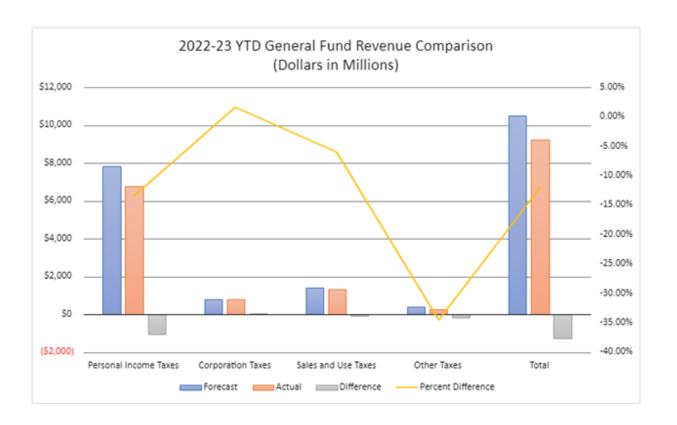
## posted August 29, 2022

The Department of Finance's August 2022 <u>Finance Bulletin</u> provides the first economic update for the new fiscal year, with indicators of decelerating inflation, ongoing strong labor conditions, and slowing revenues to start the year. Inflation continues to be front and center, with core inflation—excluding food and energy costs—remaining steady at 5.9% for the second month in a row. In more positive news, headline inflation is down from 9.1% to 8.5% in July, with transportation costs, including gasoline, down from 19.4% in June to 16.4% in July, with correlating declines in the price of a tank of gas.

Unemployment rates continue to fall. The U.S. employment rate hit the pre-pandemic low of 3.5%. There were fewer unemployed people in the nation, and at the same time, there was a slight decline in labor force participation. All major sectors added jobs, and analysis shows that the job recovery from losses during the pandemic shutdown is complete as of July 2022. California continues to experience record-low unemployment, with the jobless rate now at 3.9%, adding jobs in most sectors. With these robust employment numbers, California has recovered about 97.3% of jobs lost during March and April 2020.

The federal interest rate remains on the radar when monitoring the impact of inflation and the unsettled issue of whether a recession is on the horizon. The Federal Reserve raised interest rates to 2.5% in July 2022, citing job gains, low unemployment, and elevated inflationary concerns as reasons for the increase. Rate increases may not be over, as officials are committed to avoiding substantial inflation by raising rates at the upcoming meeting in September. While untamed inflation impacts the labor market and housing, rising interest rates are also concerning because they typically correlate to higher rates of joblessness, decreased consumer and business spending, and impacts on housing affordability. In California, the cost of housing decreased slightly for the second month, and sales of existing homes are lower as higher interest rates make obtaining a mortgage more challenging and costly.

Turning to state revenues, in the first month of the 2022-23 fiscal year, state General Fund revenues fell short of forecasts, with July cash receipts 12.1% below the forecast, largely due to lower personal income tax receipts. July is not usually a critical month for tax cash receipts, but the impact of withholding taxes, which fell short of projections for the past two months is something to monitor. Sales and use taxes and other cash receipts were also below forecasts for July, while corporate tax receipts were the lone area above forecasts.



PUBLIC EDUCATION'S POINT OF REFERENCE FOR MAKING EDUCATED DECISIONS

# Budget Cleanup Legislation Summarized







Copyright 2022 School Services of California, Inc. posted August 30, 2022

On Friday, August 26, 2022, the Legislature published the anticipated cleanup language for the 2022–23 Enacted State Budget. Most of the details impacting community college districts (CCDs) are included in <u>Assembly Bill (AB)/Senate Bill (SB) 190</u>. The two bills are identical, and it is unknown at this time which one will pass the Legislature and get signed into law by Governor Gavin Newsom. Below we summarize several of the key provisions in AB/SB 190 with implications for CCDs, as well as the relevant details of AB 152, which is the cleanup bill that makes changes to the COVID-19 supplemental paid sick leave provisions.

## **Student Housing Revolving Loan Fund**

AB/SB 190 establishes the California Student Housing Revolving Loan Fund to provide zero-interest loans to qualifying college and university applicants for the purpose of constructing affordable student, faculty, and staff housing. The bill authorizes deposits of \$900 million in 2023–24 and another \$900 million in 2024–25 for the fund. The fund continues to be dependent upon the Legislature's intent to provide those deposits.

The bill outlines a process for the California School Finance Authority (CSFA) and the California Educational Facilities Authority to create and receive applications from campuses and how to allocate the funds. The bill requires applications to include relevant information, including project goals, costs, number of students or faculty and staff to be housed, timeline for the project, financial feasibility of the project, and other information deemed necessary for evaluation. Applications are required to be made available by April 1, 2024, and preliminary project applications are required to be submitted to the designated authority (which is the CSFA for CCDs) by July 1, 2024.

## Part-Time Faculty Health Insurance Program

As a reminder, the 2022-23 Enacted Budget included \$200 million ongoing to augment the Part-Time Faculty Health Insurance Program to expand healthcare coverage provided to part-time faculty by CCDs. The cleanup language in AB/SB 190 clarifies that, in addition to "part-time faculty" members, "multidistrict part-time faculty" members and their eligible dependents are also eligible to participate in the program. The bill defines "multidistrict part-time faculty" members as any faculty member whose total teaching assignments at two or more CCDs is at least 40% of the cumulative equivalent of a minimum full-time teaching assignment.

The language states that a CCD shall reimburse a multidistrict part-time faculty member for the district's proportionate share of the total health insurance premium paid by the faculty member, up to a proportionate share of the maximum of the full cost of the district's most commonly subscribed family coverage plan.

Additionally, the existing program provides a reimbursement of half of the total cost of the individual premiums required to be paid for the health insurance coverage. After that funding is provided, any remaining funds will be distributed to pay for up to the total cost of the premiums if a district's health care coverage program meeting the following criteria:

- Offers health insurance coverage to all qualifying part-time faculty
- Offers part-time faculty the same health insurance benefits provided to the full-time faculty
- Limits individual premiums paid by part-time faculty to no more than the actual individual premium paid by full-time faculty
- Offers health insurance coverage to all qualifying multidistrict part-time faculty

## **Higher Education Student Housing Grant Program**

AB/SB 190 also makes the following changes to the Higher Education Student Housing Grant Program:

- Clarifies that applicants submit their applications to their respective administering entities and that applications for intersegmental projects be submitted to each of the administering entities overseeing a campus or college involved in the intersegmental project
- States that CCDs and intersegmental partners that receive planning grants may submit applications for construction grants to their respective administering entities only after feasibility studies and all other preliminary planning have been completed and reliable project cost estimates have been developed
- Adds applicants that are reapplying with a project that was previously deemed ineligible to the list of measures used in ranking applications, with a higher ranking given to the updated project applications that address any issues identified in a previous application

## Classified Community College Employee Summer Assistance Program

AB/SB 190 makes a clarifying amendment to the Classified Community College Employee Summer Assistance Program, a new program included in the Enacted State Budget. The bill defines "month" for the purposes of this program to mean 20 days or four weeks of five days each, including legal holidays.

## AB 152—COVID-19 Supplemental Paid Sick Leave

<u>AB 152</u> is another bill that includes an important change for CCDs. Through this bill, the deadline for the current allotment of COVID-19 supplemental paid sick leave would be extended from September 30 to December 31, 2022. This leave has been available for eligible employees, including CCD employees, since January 1, 2022 (see "<u>New COVID-19 Paid Sick Leave Expected</u>" in the February 2022 *Community College Update*).

## SB/AB 185—K-12 Education Trailer Bill Language

Finally, in the mostly K-12 education budget trailer bill, language in SB/AB 185 will affect community college classified employees as well. Classified employees going through the layoff process may now be represented at the hearing by an attorney or a union representative.

## **Next Steps**

Because of constitutional deadlines, no further amendments may be made to the cleanup legislation, and the Legislature must complete its work of approving legislation and sending it to the Governor Newsom by midnight on August 31, 2022. CCDs should anticipate these bills to take effect in the next week or so, which is when the Governor is expected to sign the bills. Stay tuned.

PUBLIC EDUCATION'S POINT OF REFERENCE FOR MAKING EDUCATED DECISIONS

# Legislature Wraps up the 2021-22 Legislative Session



Copyright 2022 School Services of California, Inc.

posted September 2, 2022

Around 1:30 a.m. on Thursday morning, September 1, 2022, the California Legislature concluded its work for the final year of the 2021–22 legislative session. While the California Constitution explicitly states that no bill can be approved by the Legislature after August 31 of the second year of the legislative session, that deadline does not apply to urgency measures, which was the case of the final bill heard by lawmakers before they gaveled the session to a close.

The final bill approved for the session was perhaps the most consequential as Californians head into the Labor Day weekend worried about potential rolling blackouts due to the forecasted heat wave scheduled to hit the golden state. That measure, Senate Bill (SB) 846 (Dodd, D-Napa), extends the operation of the state's last nuclear power plant, the Diablo Canyon Power Plant in San Luis Obispo County, by five years. The bill also provides the power plant's owner, Pacific Gas and Electric, a \$1.4 billion forgivable loan to operate the plant's two reactors through October 2029 and October 2030. The hope is that by prolonging the lifespan of the power plant, the state can better meet its energy needs and renewable energy goals. The power plant generates over 8% of the state's electricity, including 17% of the state's carbon-free electricity.

On the education front, the Legislature sent a number of significant bills to Governor Gavin Newsom over the final days of session that have implications for community college districts (CCDs), should they be signed into law. Below, we highlight the noteworthy measures that lawmakers have sent to the Governor during the final days of session.

As a reminder, since we are in the final year of the legislative session, any bill that did not meet the August 31 deadline is officially dead. This means if a legislator wants to pursue these proposals next year when the 2023-24 legislative session begins, they will have to reintroduce the proposals as new bills and start the legislative process anew.

#### Bills Sent to Governor Newsom

<u>Assembly Bill (AB) 152</u> (Committee on Budget)—COVID-19 Relief: Supplemental Paid Sick Leave. This bill would extend the deadline for the current allotment of COVID-19 supplemental paid sick leave from September 30 to December 31, 2022 (see "<u>COVID-19 Paid Sick Leave Extended</u>" in the September 2022 Community College Update).

- <u>AB 190</u> (Committee on Budget)—Higher Education Budget Trailer Bill. This bill is the higher education cleanup trailer bill for the 2022–23 Enacted Budget. The bill establishes the California Student Housing Revolving Loan Fund and also makes various changes to the Part-Time Faculty Health Insurance Program and the Higher Education Student Housing Grant Program (see "<u>Budget Cleanup Legislation Summarized</u>" in the August 2022 Community College Update).
- <u>AB 102</u> (Holden, D-Pasadena)—Pupil Attendance at Community Colleges: College and Career Access Pathways Partnerships: County Offices of Education. This bill would eliminate the 2027 sunset date for College and Career Access Pathways (CCAP) partnerships, effectively allowing dual enrollment programs to continue indefinitely. The bill would also remove the 10% statewide limit for full-time equivalent (FTE) students claimed as special admits and would allow county offices of education to participate in CCAP partnerships. The bill would also specify that high schools, for the purposes of a CCAP partnership, include community schools, juvenile court schools, and adult education programs.
- <u>AB 1187</u> (Irwin, D-Thousand Oaks)—Community Colleges: Tutoring. This bill would expand the type of noncredit courses eligible for apportionment funding to include supervised tutoring for foundational skills and transfer-level courses offered by California Community Colleges (CCC) after regulations are adopted by the CCC Board of Governors by July 31, 2023.
- <u>AB 1232</u> (McCarty, D-Sacramento)—Community Colleges: Nonresident Tuition Fees: English as a Second Language Courses. This bill would add an exception to the requirement for payment of the CCC nonresident tuition for specified students enrolled in a credit English as a second language course.
- <u>AB 1655</u> (Jones-Sawyer, D-South Los Angeles)—State Holidays: Juneteenth. This bill would add June 19, known as "Juneteenth," to the list of state holidays and would thus require public K-12 schools and community colleges to close every June 19.
- <u>AB 1667</u> (Cooper, D-Elk Grove)—State Teachers' Retirement System: Administration. This bill would alter the manner in which the California State Teachers' Retirement System (CalSTRS) can audit public school employers, employees, and retirees related to the reporting of creditable service and compensation and limit CalSTRS's ability to collect pension overpayments arising from errors in reporting disallowed compensation.
- <u>AB 1705</u> (Irwin)—Seymour-Campbell Student Success Act of 2012: Matriculation: Assessment. This bill would establish additional regulations for course placement by stipulating the manner in which high school transcript data, whether formal or provided by the student, will be used to determine a student's placement and enrollment in English and mathematics courses.
- <u>AB 1856</u> (Medina, D-Riverside)—Community Colleges: Part-Time Employees. This bill would increase the maximum amount of instructional hours that a part-time community college faculty member could teach at a community college from the range of 60-67% of a FTE load to 80-85%.

<u>AB 1942</u> (Muratsuchi, D-Torrance)—Community Colleges: Funding: Instructional Service Agreements With Public Safety Agencies. This bill would, by December 31, 2024, require the Chancellor's Office to issue a recommendation to the Department of Finance and the Legislature on the instructional service agreement FTE student apportionment that CCDs are eligible to claim, and would authorize, beginning January 1, 2024, CCDs to submit data on course offerings, student enrollment and FTE students, and completion, including data from the 2020-21, 2021-22, and 2022-23 academic years.

<u>AB 1949</u> (Low, D-Campbell)—Bereavement Leave. This bill would require that private employers with five or more employees and public sector employers provide their employees, who have been employed for at least 30 days, five unpaid days of bereavement leave upon the death of a family member (spouse or a child, parent, sibling, grandparent, grandchild, domestic partner, or parent-in-law).

<u>AB 1958</u> (Fong, D-Monterey Park)—The Community College Student Access, Retention, and Debt Cancellation Program. This bill would establish the Community College Student Access, Retention, and Debt Cancellation Program to provide fiscal incentives to encourage the enrollment and re-enrollment of students at the CCC.

<u>AB 2232</u> (McCarty)—School Facilities: Heating, Ventilation, and Air Conditioning Systems. This bill would require a covered school, including community colleges, to ensure that facilities, including classrooms for students, have heating, ventilation, and air conditioning systems that meet minimum ventilation rate requirements and to install filtration that achieves minimum efficiency reporting values levels of 13 or higher. The bill would also require the Building Standards Commission and the Division of the State Architect to propose for adoption mandatory standards for carbon dioxide monitors in classrooms of a covered school.

<u>AB 2459</u> (Cervantes, D-Riverside)—Postsecondary Education: Student Housing: Data Collection. This bill would make the CCC Chancellor's Office require each campus that provides student housing to post on its external and internal internet websites, on the first day of every other month, information about the campus housing stock, the number of students requesting housing, and how many students are on waitlists.

<u>SB 490</u> (Caballero, D-Merced)—The Buy American Food Act: Public Institutions: Purchase of Nondomestic Agricultural Food Products. This bill would require a public institution that receives federal meal reimbursement funding to include in their solicitation for bids and contracts that only the purchase of agricultural food products grown, packed, or processed domestically is authorized, unless the bid or price of the nondomestic agricultural product is more than 25% lower than the bid or price of the domestic agricultural product.

<u>SB 886</u> (Wiener, D-San Francisco)—California Environmental Quality Act: Exemption: Public Universities: University Housing Development Projects. This bill would exempt from the California Environmental Quality Act a university housing development project carried out by a public university that meets specified conditions, until January 1, 2030.

<u>SB</u> <u>1141</u> (Limon, D-Santa Barbara)—Public Postsecondary Education: Exemption From Payment of Nonresident Tuition. This bill would expand eligibility for the exemption from paying nonresident tuition at a California public postsecondary institution established for long-term California residents, regardless of citizenship status, by removing the two-year cap on CCC credit courses that may count towards eligibility.

<u>SB 1144</u> (Wiener)—Water Efficiency Plumbing Fixtures. This bill would require state agencies and public schools to complete a water efficiency and quality assessment report on their facilities and, if the report identifies noncompliant plumbing fixtures and appliances or contaminants, the bill requires the operating agency to remedy the problem at the earliest practical time, subject to dedicated funding.

#### **Next Steps**

The Legislature is now on recess until Monday, December 5, 2022. When they return in December, they will swear in the new legislators that won their November 2022 elections and then will not return until January 2023, which is when the 2023–24 legislative session officially begins.

The Governor has until September 30, 2022, to sign or veto the bills sent to him during the final days of the legislative session. As budget bills, AB 152 and AB 190 would go into effect immediately upon signature. The remaining bills would take effect beginning January 1, 2023, unless an alternative implementation date is included in the bill.

We will monitor Governor Newsom's actions on these bills over the next month through subsequent Community College Update articles and provide our analysis on how these bills will impact CCDs.

PUBLIC EDUCATION'S POINT OF REFERENCE FOR MAKING EDUCATED DECISIONS

# Governor Newsom Signs a Handful of Community College Bills



Copyright 2022 School Services of California, Inc.

posted September 7, 2022

While the Legislature sent hundreds of bills to Governor Gavin Newsom during the final week of the 2021–22 legislative session (see "<u>Legislature Wraps up the 2021–22 Legislative Session</u>" in the September 2022 *Community College Update*), he has also been busy over the last several weeks taking action on legislation sent to him earlier in the legislative process. This includes signing several bills with implications for community college districts (CCDs) that are detailed below.

<u>Assembly Bill (AB) 2122</u> (Choi, Statutes of 2022) was signed by Governor Newsom on Friday, August 26, 2022. The bill requires each California Community College (CCC) and California State University (CSU) campus to print the telephone number of their mental health hotline on either side of their student identification cards. If the CCC or CSU campus does not have a campus mental health hotline, AB 2122 requires the campus to print the city's or county's mental health hotline on either side of their student identification cards. The bill's provisions officially go into effect on January 1, 2023.

<u>Senate Bill (SB) 367</u> (Hurtado, Statues of 2022) was signed by Governor Newsom on Monday, August 29, 2022. This bill requires each CCD and the CSU to collaborate with campus-based and community-based recovery advocate organizations to provide educational and preventive information about opioid overdose from the California Department of Public Health (CDPH), and the use and location of opioid overdose reversal medication on campus, as part of their established campus orientations. SB 367 also requires each CCD and CSU to apply to use the statewide standing order to distribute dosages of opioid overdose reversal medication and apply to participate in the Naloxone Distribution Project administered by the CDPH. This bill's provisions will officially go into effect on January 1, 2023.

<u>SB 874</u> (Cortese, Statutes of 2022) was signed by Governor Newsom on Monday, August 15, 2022. The bill requires merit community college and K-12 districts to re-employ promoted permanent employees in their previous classifications if those employees do not complete their probationary period for their promoted position. While the bill's provisions will officially take effect on January 1, 2023, SB 874 clarifies that if the bill's provisions conflict with a collective bargaining agreement (CBA) approved before January 1, 2023, then the bill will not apply to the community college or K-12 district until the CBA's expiration or renewal date. All other merit community college and K-12 districts must abide by the bill's provisions beginning January 1, 2023.

| We will continue to monitor the Governor's action on legislation subsequent <i>Community College Update</i> articles until his September 30 |  |
|---|--|
|   |  |
|   |  |
|   |  |
|   |  |
|   |  |
|   |  |
|   |  |
|   |  |
|   |  |
|   |  |
|   |  |
|   |  |
|   |  |
|   |  |
|   |  |
|   |  |

PUBLIC EDUCATION'S POINT OF REFERENCE FOR MAKING EDUCATED DECISIONS

# Calculating Your Annual Gann Limit

BY PATTI F. HERRERA, EDD

Copyright 2022 School Services of California, Inc.

posted September 8, 2022

It's that time of the year for community college districts (CCDs) to perform their Gann Limit calculations, submit the information to their governing boards for approval via a board resolution, and, per Government Code Section (GC §) 7908(c), provide the information to the California Community College Chancellor's Office (CCCCO) and the Director of Finance. This information is reported to the CCCCO on the Annual Financial and Budget Report, CCFS-311 Gann Appropriations Limit form. CCDs are required to submit this report by October 10, 2022.

The Gann Limit is calculated by multiplying the prior-year limit by (1) the statewide factor for per capita personal income change and (2) the CCD's percentage change in full-time equivalent students from the prior year to the current year. The Department of Finance's publication of the 2022 change in fourth quarter per capita personal income can be found <u>here</u>.

Once computed, if a CCD should find itself over its Gann Limit for any reason, the CCD is required to increase its Gann Limit to an amount equal to its proceeds of taxes, which reduces the state's Gann Limit by an equal dollar amount (see <u>GC § 7902.1</u>). Conversely, beginning in 2021–22 and retroactively applied to fiscal years 2019–20 and 2020–21, if a CCD's Gann Limit *exceeds* its revenue from taxes (both local revenues and applicable state funding), then the CCD must *decrease* its limit to equal its proceeds of taxes, which increases the state's Gann Limit by an equal dollar amount. The Chancellor is responsible for calculating these decreases and notifying affected CCDs accordingly.

A copy of the Gann Limit Worksheet can be found here.

PUBLIC EDUCATION'S POINT OF REFERENCE FOR MAKING EDUCATED DECISIONS

# U.S. Headline Inflation Ticks Up Again

BY PATTI F. HERRERA, EDD

Copyright 2022 School Services of California, Inc.

posted September 13, 2022

The U.S. Bureau of Labor Statistics reports that national headline inflation increased by an unadjusted 8.3% annually, with a modest 0.1% increase in August when compared to July. The costs of food, housing, and medical care led the increase, but were offset by a much-welcomed drop in gasoline prices of 10.6%. Of the categories of goods and services that comprise headline inflation, energy is the only category that decreased on a monthly basis but is still higher on an annual basis.

Today's news, following the news in July that inflation remained unchanged, is not expected to influence how much the Federal Reserve (Fed) will increase the federal funds rate when its Federal Open Market Committee meets again on September 20–21, 2022. The Fed has aggressively increased interest rates in 2022 to combat headline inflation and has signaled that it will continue doing so until it achieves its goal of restoring inflation to 2.0%. Recent and anticipated Fed action raises concerns that efforts to tame cost increases will usher in an economic recession.

Fears of a recession are bolstered by one of the most accurate predictors of recessions, which is when the yield between two-year and ten-year U.S. treasurys inverts—meaning the former return on investment is higher than the latter. This two-year and ten-year yield curve has been inverted since July 6, 2022, or for nearly the whole third quarter of the year. As we have reported, an inverted yield curve suggests a two-thirds probability that an economy is likely to experience a recession within a year and a 98% chance that a recession will occur within two years (see "Inverted Yield Curve Signals Looming Economic Downturn" in the April 2022 Community College Update).

How recent economic performance is affecting state revenues is of course why we monitor the macroeconomy closely. The August 2022 Department of Finance (DOF) update on general revenues hints that it is negatively impacting revenue collections. Based on revised estimates in June for the 2021–22 fiscal year, state revenues are below forecast by \$2.2 billion and year-to-date revenues for 2022–23 were \$1.3 billion below Budget Act estimates. We expect an updated DOF bulletin for August state revenues in the coming days.

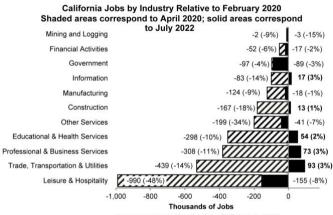
Joe Stephenshaw, Director

## **Economic Update**

U.S. year-over-year headline inflation decelerated to 8.5 percent in July 2022, down from a 40-year record-high of 9.1 percent in June. Core inflation—which excludes food and energy—remained at 5.9 percent year over year for the second consecutive month. Transportation inflation, which includes gasoline, decelerated to 16.4 percent in July from 19.4 percent in June, in line with declines in gasoline prices.

#### LABOR MARKET CONDITIONS

- The U.S. unemployment rate fell 0.1 percentage point in July 2022 to its February 2020 pre-pandemic low of 3.5 percent. U.S. civilian unemployment decreased by 242,000 in July and civilian employment increased by 179,000. The labor force declined by a net 63,000 participants in July, and labor force participation rate inched down 0.1 percentage point to 62.1 percent. There were 576,000 (0.4 percent) fewer employed and around 623,000 (0.4 percent) fewer persons in the labor force in July 2022 than in February 2020. The U.S. added 528,000 nonfarm jobs in July 2022, following an average monthly gain of around 460,000 in the first six months of 2022. All major sectors added jobs: educational and health services (122,000), leisure and hospitality (96,000), professional and business services (89,000), government (57,000), trade, transportation, and utilities (54,000), construction (32,000), manufacturing (30,000), other services (15,000), information (13,000), financial activities (13,000), and mining and logging (7,000). As of July 2022, the U.S. has recovered all of the 22 million jobs lost in March and April 2020.
- California's unemployment rate fell to a new record-low of 3.9 percent in July 2022, now 0.2 percentage point lower than the February 2020 pre-pandemic rate of 4.1 percent. California civilian unemployment decreased by 46,000 in July. Civilian employment increased by 23,000, and 23,000 people left the labor force, following an average monthly gain of 116,000 and 67,000, respectively in the first half of 2022. There were 166,000 (0.9 percent) fewer employed and around 209,000 (1.1 percent) fewer persons in the labor force in July 2022 than in February 2020. California added 84,800 nonfarm jobs in July 2022, driven by gains in professional and business services and educational and health services (20,500 jobs each), followed by leisure and hospitality (14,900), construction (11,400). other services (4,900), government (4,500), information



Mining and Logging had fewer jobs in July 2022 than in April 2020. Information, Construction, Education & Health Services, Professional and Business Service and Trade, Transportation and Utilities had more jobs in July 2022 than in February 2020. Source: California Employment Development Department, Labor Market Information Division

(4,400), trade, transportation and utilities (4,100), manufacturing (1,400) and mining and logging (100). Financial activities (-1,900) was the only sector that lost jobs. As of July 2022, California has recovered 97.3 percent of the nearly 2.8 million nonfarm jobs lost in March and April 2020.

#### **BUILDING ACTIVITY & REAL ESTATE**

- Year-to-date through June 2022, California permitted 126,000 units on a seasonally adjusted annualized rate (SAAR) basis, up 2.3 percent from May and 3.5 percent from June 2021. June 2022 permits consisted of 70,000 single-family units (down 2.5 percent from May, but up 0.8 percent year over year) and 56,000 multi-family units (up 9.2 percent from May and up 7.0 percent year over year).
- The statewide median price of existing single-family homes decreased for a second consecutive month to \$833,910 in July 2022, down 3.5 percent from June, but up 2.8 percent from July 2021. Sales of existing single-family homes in California fell to 295,460 units (SAAR) in July 2022, down 14.4 percent from June, and down 31.1 percent from July 2021.

#### MONTHLY CASH REPORT

Preliminary General Fund agency cash receipts for July, the first month of the 2022-23 fiscal year, were \$1.275 billion, or 12.1 percent, below the 2022-23 Budget Act forecast of \$10.517 billion. Preliminary General Fund agency cash receipts for the entire 2021-22 fiscal year were \$2.183 billion below the Budget Act forecast of \$233.987 billion, or 0.9 percent below forecast. Shortfalls in July continued to be largely driven by lower proceeds from personal income tax.

- Personal income tax cash receipts to the General Fund for July were \$1.057 billion below the month's forecast of \$7.858 billion. July is not a significant month for personal income tax cash receipts, except for withholding, which is significant every month. Notably, withholding receipts fell \$731 million short of projections in July, or 10.1 percent. This follows a \$437 million, or 5.8 percent, shortfall in withholding in June.
- Corporation tax cash receipts for July were \$13 million, or 1.6 percent, above the forecast of \$807 million. July is also not a significant month for corporation tax cash receipts. A modest shortfall in estimated and other payments was offset by a small amount of unanticipated Pass-Through Entity (PTE) elective payments.
- Sales and use tax cash receipts for July were \$87 million, or 6 percent, below the month's forecast of \$1.434 billion. July includes a portion of the final payments for second quarter taxable sales, however, the majority of those final payments will be reflected in August given that the due date this year was August 1.
- Other cash receipts, which include insurance tax, alcoholic beverage taxes, tobacco taxes, pooled money interest, and "not otherwise classified" revenues, were \$144 million below the forecast of \$418 million for July.

2022-23 Comparison of Actual and Forecast Agency General Fund Revenues (Dollars in Millions)

| JULY 2022          |          |         |            |                       |   | 2022-23 YEAR-TO-DATE |         |            |                       |  |  |  |
|--------------------|----------|---------|------------|-----------------------|---|----------------------|---------|------------|-----------------------|--|--|--|
| Revenue Source     | Forecast | Actual  | Difference | Percent<br>Difference |   | Forecast             | Actual  | Difference | Percent<br>Difference |  |  |  |
| Personal Income    | \$7,858  | \$6,801 | -\$1,057   | -13.5%                | 1 | \$7,858              | \$6,801 | -\$1,057   | -13.5%                |  |  |  |
| Withholding        | 7,243    | 6,511   | -731       | -10.1%                |   | 7,243                | 6,511   | -731       | -10.1%                |  |  |  |
| Estimated Payments | 645      | 335     | -310       | -48.0%                |   | 645                  | 335     | -310       | -48.0%                |  |  |  |
| Final Payments     | 214      | 297     | 83         | 38.7%                 | 1 | 214                  | 297     | 83         | 38.7%                 |  |  |  |
| Other Payments     | 435      | 456     | 21         | 4.7%                  | ĺ | 435                  | 456     | 21         | 4.7%                  |  |  |  |
| Refunds            | -501     | -655    | -153       | 30.6%                 | ĺ | -501                 | -655    | -153       | 30.6%                 |  |  |  |
| MHSF Transfer      | -141     | -122    | 20         | -13.9%                | ĺ | -141                 | -122    | 20         | -13.9%                |  |  |  |
| Corporation        | \$807    | \$820   | \$13       | 1.6%                  | 1 | \$807                | \$820   | \$13       | 1.6%                  |  |  |  |
| Estimated Payments | 524      | 480     | -45        | -8.5%                 | 1 | 524                  | 480     | -45        | -8.5%                 |  |  |  |
| PTE Payments       | 0        | 82      | 82         | n/a                   | ĺ | 0                    | 82      | 82         | n/a                   |  |  |  |
| Other Payments     | 393      | 356     | -37        | -9.5%                 | ĺ | 393                  | 356     | -37        | -9.5%                 |  |  |  |
| Refunds            | -111     | -98     | 13         | -11.8%                | İ | -111                 | -98     | 13         | -11.8%                |  |  |  |
| Sales & Use        | \$1,434  | \$1,347 | -\$87      | -6.0%                 | 1 | \$1,434              | \$1,347 | -\$87      | -6.0%                 |  |  |  |
| Other              | \$418    | \$274   | -\$144     | -34.5%                | 1 | \$418                | \$274   | -\$144     | -34.5%                |  |  |  |
| Total              | \$10,517 | \$9,242 | -\$1,275   | -12.1%                | 1 | \$10,517             | \$9,242 | -\$1,275   | -12.1%                |  |  |  |

This is an agency cash report and the data may differ from the Controller's report to the extent that cash received by agencies has not yet been reported to the Controller. The personal income total includes Individual Shared Responsibility Penalty transfers. "Other" revenues include pooled money interest, insurance, alcoholic beverage, and tobacco taxes, and "not otherwise classified" revenues. The forecast is from the 2022 Budget Act.

# PRESENTATION REGARDING INCREASE IN RESERVE BALANCE



Fiscal/Audit Review Committee Meeting September 9, 2022

Iris Ingram, Vice Chancellor, Business Services Adam O'Connor, Assistant Vice Chancellor, Fiscal Services

# RESERVE BALANCE HISTORY

- Prior to 2019, the State Chancellor's Office recommended a prudent reserve level at 5% of unrestricted general fund expenditures
- In 2019, due to the significant funding variability and uncertainty related to the Student Centered Funding Formula (SCFF), the RSCCD Board of Trustees increased unrestricted general reserves to be no less than 12.5% of unrestricted general fund expenditures.
- In February 2022, the State Chancellor's Office recommended that districts adopt policies and practices consistent with the Budgeting Best Practices published by the Government Finance Officers Association (GFOA).
- GFOA recommends that a sufficient unrestricted reserves balance, which is critical
  to a district's ability to operate effectively and maintain fiscal resiliency, be
  maintained at a minimum of two months of total general fund operating
  expenditures.
- The State Chancellor's Office is requiring boards adopt a policy "aiming to align reserve balances to recommendations" by GFOA in order to apply for Emergency Conditions Allowance.

# COMPARISON OF RESERVE LEVEL

AT 12.5% OF UNRESTRICTED GENERAL FUND (CURRENT)

AT TWO MONTHS OF TOTAL GENERAL FUND (PROPOSED)

\$26,825,849

\$54,479,635

- This would represent more than 100% increase to reserves based on the 2022/23 proposed adopted budget
- The reserve level would also fluctuate over time as grants increase or decrease

# HOW DO WE GET THERE?

- Recommend the Board Policy be updated to include the goal of reaching a minimum of two months of <u>total</u> general fund operating expenditures in the Board Policy Contingency as of each Adopted Budget.
- Recommend that this be achieved over time with one-time revenues received in a fiscal year rather than flowing those one-time revenues through our Budget Allocation Model (One-time revenues could include the reduction or elimination of a budgeted deficit factor).
- Recommend also any remaining one-time accumulated SRP/Rightsizing
   Contingency Fund be moved to the Board Policy Contingency Reserve.
- Doing these two things will not require any budget reductions to fund the reserves.
- Recommend that we revisit our progress toward this goal every three years.

#### Rancho Santiago Community College District Unrestricted General Fund 5 Year MYP

Based on No Change in Enrollment or Other Metrics (with 2% Deficit)

|  |                   |                      |                      |                      | Stabilization        |                |   |
|--|-------------------|----------------------|----------------------|----------------------|----------------------|----------------|---|
| ASSUMPTIONS  | Actual            | Projected            | Projected            | Projected            | Projected            | Projected      | Projection Assumptions                  |
|  | 2021-22           | 2022-23              | 2023-24              | 2024-25              | 2025-26              | 2026-27        |   |
| Revenue  |                   |                      |                      |                      |                      |                |   |
| Apportionment COLA %                                   | 5.07%             | 6.56%                | 5.38%                | 4.02%                | 3.72%                | 0.00%          | Based on SSC's Recommended Planning COI |
| Credit FTES  | 16,942.17         | 16,942.17            | 16,942.17            | 16,942.17            | 16,942.17            |                | Based on FY 2021-22 Actuals @ Annual    |
| Non-credit FTES  | 1,274.79          | 1,274.79             | 1,274.79             | 1,274.79             | 1,274.79             |                | Based on FY 2021-22 Actuals @ Annual    |
| CDCP FTES  | 5,616.21          | 5,616.21             | 5,616.21             | 5,616.21             | 5,616.21             | ,              | Based on FY 2021-22 Actuals @ Annual    |
| Special Admit - FTES                                   | 920.83            | 920.83               | 920.83               | 920.83               | 920.83               |                | Based on FY 2021-22 Actuals @ Annual    |
| Total Reported FTES                                    | 24,754.00         | 24,754.00            | 24,754.00            | 24,754.00            | 24,754.00            | 24,754.00      |   |
| Change in Funded FTES                                  | -2.29%            | 0.00%                | 0.00%                | 0.00%                | 0.00%                | 0.00%          |   |
| 3 Year Credit Average Used in SCFF                     | 18,883.90         | 17,357.02            | 16,942.17            | 16,942.17            | 16,942.17            |                | 3 Year Average Credit FTES              |
| Lottery Revenue - Unrestricted                         |                   |                      |                      |                      |                      |                | Based on SSC's Dartboard 22-23          |
| Deficit Factor - 2%                                    | - \$              | (3,931,390) \$       | (4,125,696)          | \$ (4,291,549)       | \$ (4,451,195)       | \$ (4,451,195) |   |
| - "  |                   |                      |                      |                      |                      |                |   |
| Expenditure  |                   |                      |                      |                      |                      |                |   |
| Expenditure COLA % (except Management through 2020-21) | 40/ /20/          | 5.000/               | 5.000/               | 4.000/               | 2.720/               | 0.000/         |   |
| 4% for FARSCCD/CSEA/CEFA and                           | 4%/3%             | 5.00%                | 5.00%                | 4.00%                | 3.72%                | 0.00%          |   |
| 3% Management FY 2021/22                               | 1.000/            | 4.000/               | 4.0001               | 4.05-1               |                      | 4.0==          |   |
| Step/Column  | 1.20%             | 1.20%                | 1.20%                | 1.20%                |                      | 1.20%          |   |
| STRS   | 16.92%            | 19.10%               | 19.10%               | 19.10%               |                      |                | STRS based on SSC's Dartboard 22-23     |
| PERS   | 22.91%            | 25.37%               | 25.20%               | 24.60%               |                      |                | PERS based on SSC's Dartboard 22-23     |
| SUI  | 0.50%             | 0.50%                | 0.20%                | 0.20%                |                      |                | SUI based on SSC's Dartboard 22-23      |
| H/W Premium Increase (District Cost)                   | 3.50%             | 3.50%                | 3.50%                | 3.50%                |                      | 3.50%          |   |
| Utilities Cost Increase                                | 2.50%             | 2.50%                | 2.50%                | 2.50%                |                      | 2.50%          |   |
| ITS Licensing/Contract Escalation Cost \$              | 125,000 \$        | 125,000 \$           | 125,000              | \$ 125,000           | \$ 125,000           | \$ 125,000     |   |
| MULTI YEAR PROJECTION                                  | Actual<br>2021-22 | Projected<br>2022-23 | Projected<br>2023-24 | Projected<br>2024-25 | Projected<br>2025-26 | Projected      |   |
| Desir Allegation                                       |                   |                      |                      |                      |                      | 2026-27        | l                                       |
| Basic Allocation                                       | 12,751,831        | 17,851,268           | 18,811,666           | 19,567,895           | 20,295,821           | 20,295,821     |   |
| - Less large college factor                            |                   | (991,738)            | (1,045,094)          | (1,087,106)          | (1,127,547)          | (1,127,547)    |   |
| FTES allocation  | 70 542 042        | 04.007.077           | 06 444 700           | ć 00.005.450         | ć 00.005.450         | ć 00.005.450   |   |
| Credit   | 79,543,813        | 84,007,977           | 86,411,708           |                      |                      |                |   |
| Special Admit  | 5,439,317         | 6,250,594            | 6,586,876            |                      |                      | \$ 6,851,668   |   |
| CDCP   | 33,174,797        | 38,122,833           | 40,173,842           |                      |                      | \$ 41,788,830  |   |
| Non-Credit   | 4,528,090         | 5,203,693            | 5,483,651            |                      | \$ 5,704,094         | \$ 5,704,094   |   |
| Supplemental   | 21,494,056        | 24,707,955           | 26,037,243           | \$ 27,083,940        | \$ 27,083,940        | \$ 27,083,940  |   |
| Student Success  | 18,641,350        | 21,416,919           | 22,569,149           |                      |                      | \$ 23,476,429  | _                                       |
| Calculated Amount                                      | 175,573,254       | 196,569,501          | 205,029,042          | 213,271,210          | 213,958,695          | 213,958,695    |   |
| HOLD HARMLESS  | 183,702,418       | 195,753,297          | 206,284,824          | 214,577,474          | 214,577,474          | 214,577,474    |   |
| TCR + COLA   |                   |                      |                      |                      | 222,559,756          | 222,559,756    |   |
| st Apportionment (FD 11)                               | 183,702,418       | 192,638,111          | 202,159,127          | 210,285,924          | 210,126,279          | 210,126,279    |   |
| st Other Income (FD 11)                                | 21,456,972        | 17,813,387           | 17,813,387           | 17,813,387           | 17,813,387           | 17,813,387     |   |
| st Orgoing Expense (FD 11)                             | 184,320,851       | 210,451,498          | 220,840,604          | 230,315,843          | 239,088,064          | 241,645,290    |   |
| t One Time Net Expense (FD 13)                         | 7,792,773         | 210,731,430          | 220,040,004          | 230,313,043          | 233,000,004          | 271,043,230    |   |
| · · · ·  |                   | (2 120 E11)          | (E EOO 275)          | /E EOO 275\          | /E FOO 275\          | /E FOO 275\    |   |
| ermanently Reduce SRP/Rightsizing Savings              | (9,201,153)       | (3,120,511)          | (5,509,375)          | (5,509,375)          | (5,509,375)          | (5,509,375)    |   |
| ARS Payment (Cost of SRP)                              |                   | (1 564 070)          |                      |                      | (1,214,560)          | (1,979,622)    |   |
| ON Penalty   | 2 022 522         | (1,561,878)          |                      |                      |                      |                |   |
| ne-Time Faculty Allocation                             | 2,020,503         | 959,203              | 4.644.305            | 2 202 042            | (4.424.462)          | (C 24 C C27)   |   |
| st Unrestricted FD change                              | 13,045,766        | (0)                  | 4,641,285            | 3,292,843            | (4,424,463)          | (6,216,627)    | =                                       |
| _  |                   |                      |                      |                      |                      |                |   |
| st Running Balance SRP Savings                         | 14,655,522        | 17,173,358           | 21,814,643           | 25,107,486           | 20,683,023           | 14,466,396     | =                                       |

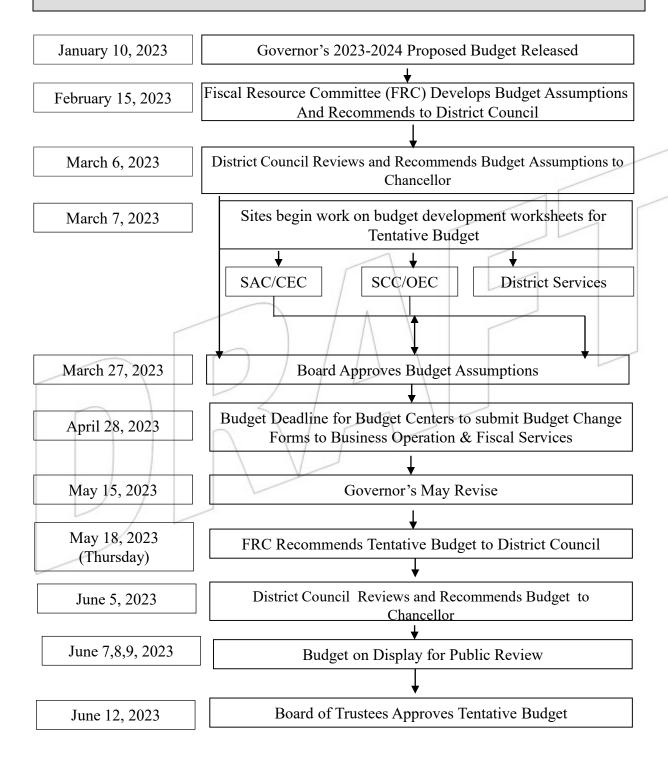
#### Rancho Santiago Community College District Unrestricted General Fund 5 Year MYP

#### Based on College's Projected Growth in Enrollment or Other Metrics (with 2% Deficit)

| st Ongoing Expense (FD 11)  184,320,851 210,451,498 220,840,604 230,315,843 239,088,064 241,645,290 st One Time Net Expense (FD 13)  7,792,773  ermanently Reduce SRP/Rightsizing Savings (9,201,153) (3,120,511) (5,509,375) (5,509,375) (5,509,375) (5,509,375) (4RS Payment (Cost of SRP)  ON Penalty One-Time Faculty Allocation  184,320,851 210,451,498 220,840,604 230,315,843 239,088,064 241,645,290 (5,509,375) (5,509,375) (5,509,375) (5,509,375) (1,214,560) (1,979,622) (1,979,622)   |   |  |   |  |  |      | abilization   |   |  |
|---|---|--|---|--|--|------|---|---|--|
| Review   Report   R  | ASSUMPTIONS   |  |   |  |  |      |   |   | Projection Assumptions                   |
| Appendomente COLA N   | Pavanua   | 2021-22  | 2022-23   | 2023-24  | 2024-25  | 2    | 2025-26   | 2026-27   |  |
| Control   Title   1,241,27   17,860.5   18,857.05   19,771.76   |   | 5.07%  | 6.56%   | 5.38%  | 4.02%  |      | 3.72%   | 0.00%   | Based on SSC's Recommended Planning COLA |
| Non-redit FIES   1,47,99   1,338,25   1,409.91   1,476.95   1,47  |   |  |   |  |  |      |   |   | _  |
| COPPTES   Spice   COPPTES   Spice   |   |  |   |  |  |      |   |   |  |
| Special Admin: FIFS   920.38   927.40   1,076.91   1,  |   | ,  |   | ,  | ,  |      | ,   |   |  |
| SAC Projected growth   S.31%   S.57%   4.99%   C.526  |   |  |   |  |  |      |   |   |  |
| Total Reprocise (Titol Reprocise (Tito  | ·   | 320.03   |   | •  |  |      | 1,070.01  | 2,070.52  | _ susca on conege s projected growth     |
| Total Reported FTES   24,754.00   76,082.33   27,355.00   28,868.79   28,868.70   0.00%   0.  |   |  |   |  |  |      |   |   |  |
| Change in Funded FTES   2.29%   5.37%   5.57%   4.84%   0.00%   0.00%   |   | 24 754 00  |   |  |  |      | 28 868 70   | 28 868 70   | _  |
| A Year Credit Average Used in SCFF   18,883 on   17,681.28   17,886.79   17,886.79   19,468.66   19,771.76   3 Year Average Credit FTES   Littery Revenue - Unrestricted   5   0   5   170   5   1  |   |  |   |  |  |      | •   | ,   |  |
| Lottery Revenue Unrestricted   S  | •   |  |   |  |  |      |   |   |  |
| Expenditure   COLA % (except Management through 2020-21)   All Forestitute   CoLA % (except Management through 2020-22)   All Forestitute   CoLA % (except  |   |  |   |  |  | \$   |   |   |  |
| Expenditure COLA % (excers Management through 200-21)   All Color (excers of ASSCC)/CESA(CEA and 4%/3%   5.00%   5.00%   5.00%   4.00%   3.72%   0.00%     Step/Column  | •   |  |   |  |  |      |   |   |  |
| Expenditure COLA % (except Management Hronogh 2002-12)   S.00%   S.0  | Deficit ractor 270  | ,  | (4,013,324)   | ) (4,313,200) J  | (4,044,301)  | Ÿ    | (4,007,072)   | 7 (4,321,423  | 1  |
| ### A   | Expenditure   |  |   |  |  |      |   |   |  |
| Step/Column   1.20k   | Expenditure COLA % (except Management through 2020-21)  |  |   |  |  |      |   |   |  |
| Step/Column   120%  | 4% for FARSCCD/CSEA/CEFA and  | 4%/3%  | 5.00%   | 5.00%  | 4.00%  |      | 3.72%   | 0.00%   |  |
| STRS   16.92%   19.10%   19.  | 3% Management FY 2021/22  |  |   |  |  |      |   |   |  |
| PERS   22.91%   22.537%   22.50%   24.60%   23.70%   22.60%   PERS based on SSC's Darboard 22-23  | Step/Column   | 1.20%  | 1.20%   | 1.20%  | 1.20%  |      | 1.20%   | 1.20%   | 5  |
| March   Marc  | STRS  | 16.92%   | 19.10%  | 19.10%   | 19.10%   |      | 19.10%  | 19.10%  | S STRS based on SSC's Dartboard 22-23    |
| H/W Premium Increase (District Cost) 1 3.50% 2.5  | PERS  | 22.91%   | 25.37%  | 25.20%   | 24.60%   |      | 23.70%  | 22.60%  | 5 PERS based on SSC's Dartboard 22-23    |
| Utilities Cost Increase   2.50%   2.  | SUI   | 0.50%  | 0.50%   | 0.20%  | 0.20%  |      | 0.20%   | 0.20%   | S SUI based on SSC's Dartboard 22-23     |
| MULTI YEAR PROJECTION   | H/W Premium Increase (District Cost)  | 3.50%  | 3.50%   | 3.50%  | 3.50%  |      | 3.50%   | 3.50%   |  |
| MULTI YEAR PROJECTION   Actual   Projected   2021-22   2022-23   2023-24   2024-25   2025-26   2025-26   2026-27  | Utilities Cost Increase   | 2.50%  | 2.50%   | 2.50%  | 2.50%  |      | 2.50%   | 2.50%   |  |
| Molify Park Projection   12,751,831   17,851,268   18,811,666   19,567,895   20,255,821   20,295,821   20,2  | ITS Licensing/Contract Escalation Cost  | 125,000  | 125,000   | \$ 125,000 \$  | 125,000  | \$   | 125,000   | \$ 125,000  |  |
| Molify Park Projection   12,751,831   17,851,268   18,811,666   19,567,895   20,255,821   20,295,821   20,2  |   | Actual   | Projected   | Projected  | Projected  | Di   | rojected  | Projected   | Notes                                    |
| -Less large college factor FTES allocation Credit Special Admit CDCP 33,174,797 40,136,318 46,640,318 46,448,130 544,448,130 544,641,310 544,448,130 544,641,310 5  | MULTI YEAR PROJECTION   |  |   |  |  |      |   |   | Notes                                    |
| -Less large college factor FTES allocation Credit Special Admit CDCP 33,174,797 40,136,318 46,640,318 46,448,130 544,448,130 544,641,310 544,448,130 544,641,310 5  | Basic Allocation  | 12,751,831   | 17,851,268  | 18,811,666   | 19,567,895   |      | 20,295,821  |   | •  |
| FTES allocation Credit 79,543,813 85,490,283 91,229,317 \$ 99,900,805 \$ 107,122,043 \$ 108,799,861 Special Admit 5,439,317 6,600,645 7,344,982 \$ 8,013,002 \$ 8,311,086 \$ 8,311,086 CDCP 33,174,797 40,136,318 44,648,130 \$ 48,685,392 \$ 50,496,489 \$ 50,496,489 Non-Credit 4,528,090 5,454,562 6,064,902 \$ 6,608,674 \$ 6,854,517 \$ 6,854,517 Supplemental 21,494,056 24,707,955 26,037,243 \$ 27,083,940 \$ 28,091,463 \$ 28,091,463 Student Success 18,641,350 21,1416,919 22,559,149 \$ 23,476,429 \$ 24,349,752 \$ 24,349,752 Calculated Amount 175,573,254 200,666,212 215,660,295 232,249,031 244,393,623 246,071,442 HOLD HARMLESS 183,702,418 195,753,297 206,284,824 214,577,474 214,577,474 214,577,474 TCR + COLA  St Apportionment (FD 11) 183,702,418 196,652,888 211,347,089 227,604,050 239,505,751 241,150,013 st Other Income (FD 11) 184,320,851 210,451,498 220,840,604 230,315,843 239,088,064 241,645,290 st One Time Net Expense (FD 13) 7,792,773 Lermanently Reduce SRP/Rightsizing Savings (9,201,53) (3,120,511) (5,509,375) (5,509,375) (5,509,375) (5,509,375) ARS Payment (Cost of SRP) ON Penalty ON Penalty Unrestricted FD change 13,045,766 4,014,777 13,829,247 20,610,969 24,955,009 24,807,107   |   |  |   |  |  |      |   |   | ) SAC still < 20,000 FTES                |
| Credit         79,543,813         85,490,283         91,229,317         \$ 99,900,805         \$ 107,122,043         \$ 108,799,861           Special Admit         5,439,317         6,600,645         7,344,982         \$ 8,013,002         \$ 8,311,086         \$ 8,311,086           CDCP         33,174,797         40,136,318         44,648,130         \$ 48,685,392         \$ 50,496,489         \$ 50,496,489           Non-Credit         4,528,090         5,445,62         6,004,902         \$ 6,608,674         \$ 6,884,517         \$ 6,884,517         \$ 6,884,517           Supplemental         21,494,056         24,707,955         26,037,243         \$ 27,083,940         \$ 28,091,463         \$ 28,091,463           Student Success         18,641,350         21,416,919         22,569,149         \$ 23,476,429         \$ 24,349,752         \$ 24,349,752           Calculated Amount         175,573,254         200,666,212         215,660,295         232,249,031         244,393,623         246,071,442           HOLD HARMLESS         183,702,418         195,753,297         206,284,824         211,577,474         214,577,474         214,577,474         214,577,474         214,577,474         214,577,474         214,577,474         214,577,474         214,577,474         214,577,474         214,577,474         214,577,474 <td></td> <td></td> <td>, , ,</td> <td>., ,</td> <td>,,,,,</td> <td></td> <td>, , , ,</td> <td>. , ,</td> <td>•</td>  |   |  | , , ,   | ., ,   | ,,,,,  |      | , , , ,   | . , ,   | •  |
| Special Admit         5,439,317         6,600,645         7,344,982         8,013,002         8,311,086         8,311,086           CDCP         33,174,797         40,136,318         44,648,130         5,4868,392         5,0496,489         6,064,902         6,064,902         6,064,902         6,064,902         6,064,902         2,0686,674         2,0891,463         2,891,463         5,889,11,463         5,849,1463         5,849,1463         5,849,1463         5,849,1463         5,849,1463         5,849,1463         5,849,1463         5,849,1463         5,849,1463         5,849,1463         5,849,1463         5,849,1463         5,849,1463         5,849,1463         5,849,1463         5,849,1463         5,849,1463         5,849,1463         5,849,1463         2,849,1463         2,849,1463         2,849,1463         2,849,1463         2,849,1463         2,849,1463         2,849,1463         2,849,1443         2  |   | 79.543.813   | 85.490.283  | 91.229.317   | 99.900.805   | \$ 1 | 107.122.043   | \$ 108,799,861  |  |
| CDCP Non-Credit 4,528,090 5,454,562 6,064,902 6,608,674 6,685,517 5,6,854,517 6,6854,517 5,6,844,517 5,6,844,517 5  |   |  |   |  |  |      |   |   |  |
| Non-Credit 4,528,090 5,454,562 6,064,902 \$ 6,608,674 \$ 6,854,517 \$ 6,854,517 \$ Supplemental 21,494,056 24,707,955 26,037,243 \$ 27,083,940 \$ 28,091,463 \$ 28,091,463 \$ Student Success 18,641,350 21,416,919 22,569,149 \$ 23,476,429 \$ 24,349,752 \$ 24,349,75 | •   |  |   |  |  |      |   |   |  |
| Supplemental         21,494,056         24,707,955         26,037,243         \$ 27,083,940         \$ 28,091,463         \$ 28,091,463           Student Success         18,641,350         21,416,919         22,569,149         \$ 23,476,429         \$ 24,349,752         \$ 24,349,752           Calculated Amount         175,573,254         200,666,212         215,660,295         232,249,031         244,393,623         246,071,442           HOLD HARMLESS         183,702,418         195,753,297         206,284,824         214,577,474         214,577,474         214,577,474           TCR + COLA         183,702,418         196,652,888         211,347,089         227,604,050         239,505,751         241,150,013           st Opportionment (FD 11)         183,702,418         196,652,888         211,347,089         227,604,050         239,505,751         241,150,013           st Other Income (FD 11)         21,456,972         17,813,387         17,813,38  |   |  |   |  |  |      |   |   |  |
| Student Success         18,641,350         21,416,919         22,569,149         \$ 23,476,429         \$ 24,349,752         \$ 24,349,752           Calculated Amount         175,573,254         200,666,212         215,660,295         232,249,031         244,393,623         246,071,442           HOLD HARMLESS         183,702,418         195,753,297         206,284,824         214,577,474         214,577,474         214,577,474           TCR + COLA         222,559,756         222,559,756         222,559,756           st Apportionment (FD 11)         183,702,418         196,652,888         211,347,089         227,604,050         239,505,751         241,150,013           st Other Income (FD 11)         21,456,972         17,813,387<   |   |  |   |  |  |      |   |   |  |
| Calculated Amount 175,573,254 200,666,212 215,660,295 232,249,031 244,393,623 246,071,442  HOLD HARMLESS 183,702,418 195,753,297 206,284,824 214,577,474 214,577,474 212,575,7474  TCR + COLA 222,559,756 222,559,756  st Apportionment (FD 11) 183,702,418 196,652,888 211,347,089 227,604,050 239,505,751 241,150,013  st Other Income (FD 11) 21,456,972 17,813,387 17,8  | · ·   |  |   |  |  |      |   |   |  |
| HOLD HARMLESS  183,702,418 195,753,297 206,284,824 214,577,474 214,577,474 214,577,474  TCR + COLA  183,702,418 196,652,888 211,347,089 227,604,050 239,505,751 241,150,013  st Other Income (FD 11) 184,320,851 210,451,498 220,840,604 230,315,843 239,088,064 241,645,290  st Ongoing Expense (FD 13) 7,792,773  termanently Reduce SRP/Rightsizing Savings (9,201,153) (3,120,511) (5,509,375) (5,509,375) (5,509,375)  ON Penalty (1,561,878)  One-Time Faculty Allocation 2,020,503 959,203  st Unrestricted FD change 183,702,418 195,753,297 206,284,824 214,577,474 2  |   |  |   |  |  | _    |   |   |  |
| TCR + COLA  183,702,418 196,652,888 211,347,089 227,604,050 239,505,751 241,150,013 st Other Income (FD 11) 21,456,972 17,813,387 17  |   |  |   |  |  |      |   |   | <del>-</del>                             |
| st Other Income (FD 11)   | TCR + COLA  | , ,  | , ,   | , ,  |  |      |   |   |  |
| st Other Income (FD 11)   |   |  |   |  |  |      |   |   |  |
| st Ongoing Expense (FD 11) 184,320,851 210,451,498 220,840,604 230,315,843 239,088,064 241,645,290 st One Time Net Expense (FD 13) 7,792,773  germanently Reduce SRP/Rightsizing Savings (9,201,153) (3,120,511) (5,509,375) (5,509,375) (5,509,375) (5,509,375) PARS Payment (Cost of SRP) ON Penalty One-Time Faculty Allocation 2,020,503 959,203 st Unrestricted FD change 13,045,766 4,014,777 13,829,247 20,610,969 24,955,009 24,807,107   | E.I. A (FD 44)  |  |   |  |  |      |   |   |  |
| Set One Time Net Expense (FD 13)  7,792,773  Fermanently Reduce SRP/Rightsizing Savings (9,201,153) (9,201,153) (9,201,153) (1,20,511) (1,509,375) (1,214,560) (1,979,622) (1,  |   |  |   |  |  |      |   |   |  |
| Permanently Reduce SRP/Rightsizing Savings (9,201,153) (3,120,511) (5,509,375)  | Est Other Income (FD 11)  | 21,456,972   | 17,813,387  | 17,813,387   | 17,813,387   |      | 17,813,387  | 17,813,387  |  |
| ARS Payment (Cost of SRP) (1,214,560) (1,979,622) ON Penalty (1,561,878) One-Time Faculty Allocation 2,020,503 959,203 st Unrestricted FD change 13,045,766 4,014,777 13,829,247 20,610,969 24,955,009 24,807,107   | Est Other Income (FD 11) Est Ongoing Expense (FD 11)  | 21,456,972<br>184,320,851  | 17,813,387  | 17,813,387   | 17,813,387   |      | 17,813,387  | 17,813,387  |  |
| ON Penalty (1,561,878) One-Time Faculty Allocation 2,020,503 959,203 st Unrestricted FD change 13,045,766 4,014,777 13,829,247 20,610,969 24,955,009 24,807,107   | Est Other Income (FD 11) Est Ongoing Expense (FD 11)  | 21,456,972<br>184,320,851  | 17,813,387  | 17,813,387   | 17,813,387   |      | 17,813,387  | 17,813,387  |  |
| Dire-Time Faculty Allocation 2,020,503 959,203 st Unrestricted FD change 13,045,766 4,014,777 13,829,247 20,610,969 24,955,009 24,807,107   | Est Other Income (FD 11) Est Ongoing Expense (FD 11) Est One Time Net Expense (FD 13)   | 21,456,972<br>184,320,851<br>7,792,773   | 17,813,387<br>210,451,498   | 17,813,387<br>220,840,604                              | 17,813,387<br>230,315,843                              |      | 17,813,387<br>239,088,064   | 17,813,387<br>241,645,290   |  |
| st Unrestricted FD change 13,045,766 4,014,777 13,829,247 20,610,969 24,955,009 24,807,107  | Est Other Income (FD 11) Est Ongoing Expense (FD 11) Est One Time Net Expense (FD 13) Permanently Reduce SRP/Rightsizing Savings  | 21,456,972<br>184,320,851<br>7,792,773   | 17,813,387<br>210,451,498   | 17,813,387<br>220,840,604                              | 17,813,387<br>230,315,843                              |      | 17,813,387<br>239,088,064<br>(5,509,375)                              | 17,813,387<br>241,645,290<br>(5,509,375                             |  |
|   | Est Other Income (FD 11) Est Ongoing Expense (FD 11) Est One Time Net Expense (FD 13) Permanently Reduce SRP/Rightsizing Savings PARS Payment (Cost of SRP)   | 21,456,972<br>184,320,851<br>7,792,773   | 17,813,387<br>210,451,498<br>(3,120,511)  | 17,813,387<br>220,840,604                              | 17,813,387<br>230,315,843                              |      | 17,813,387<br>239,088,064<br>(5,509,375)                              | 17,813,387<br>241,645,290<br>(5,509,375                             |  |
| st Running Balance SRP Savings 14,655,522 21,188,135 35,017,382 55,628,351 80,583,360 105,390,467   | Est Apportionment (FD 11)  Est Other Income (FD 11)  Est Ongoing Expense (FD 11)  Est One Time Net Expense (FD 13)  Permanently Reduce SRP/Rightsizing Savings  PARS Payment (Cost of SRP)  FON Penalty  One-Time Faculty Allocation  | 21,456,972<br>184,320,851<br>7,792,773<br>(9,201,153)                            | 17,813,387<br>210,451,498<br>(3,120,511)<br>(1,561,878)                         | 17,813,387<br>220,840,604                              | 17,813,387<br>230,315,843                              |      | 17,813,387<br>239,088,064<br>(5,509,375)                              | 17,813,387<br>241,645,290<br>(5,509,375                             |  |
| 51 Ruilling Balance or Savings 14,000,022 21,188,130 30,017,382 55,028,351 80,583,360 105,390,467   | Est Other Income (FD 11) Est Ongoing Expense (FD 11) Est One Time Net Expense (FD 13) Permanently Reduce SRP/Rightsizing Savings PARS Payment (Cost of SRP) FON Penalty   | 21,456,972<br>184,320,851<br>7,792,773<br>(9,201,153)<br>2,020,503               | 17,813,387<br>210,451,498<br>(3,120,511)<br>(1,561,878)<br>959,203              | 17,813,387<br>220,840,604<br>(5,509,375)               | 17,813,387<br>230,315,843<br>(5,509,375)               | 2    | 17,813,387<br>239,088,064<br>(5,509,375)<br>(1,214,560)               | 17,813,387<br>241,645,290<br>(5,509,375<br>(1,979,622               |  |
|   | Est Other Income (FD 11)  Est Ongoing Expense (FD 11)  Est One Time Net Expense (FD 13)  Permanently Reduce SRP/Rightsizing Savings  PARS Payment (Cost of SRP)  FON Penalty  One-Time Faculty Allocation  Est Unrestricted FD change | 21,456,972<br>184,320,851<br>7,792,773<br>(9,201,153)<br>2,020,503<br>13,045,766 | 17,813,387<br>210,451,498<br>(3,120,511)<br>(1,561,878)<br>959,203<br>4,014,777 | 17,813,387<br>220,840,604<br>(5,509,375)<br>13,829,247 | 17,813,387<br>230,315,843<br>(5,509,375)<br>20,610,969 | 2    | 17,813,387<br>239,088,064<br>(5,509,375)<br>(1,214,560)<br>24,955,009 | 17,813,387<br>241,645,290<br>(5,509,375<br>(1,979,622<br>24,807,107 |  |

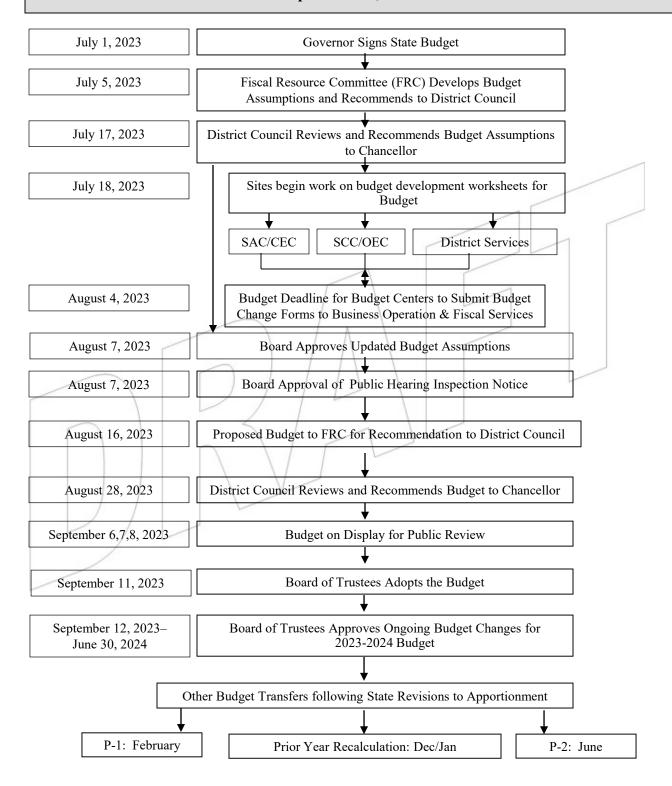
# **RSCCD Tentative Budget Calendar**

Fiscal Year 2023 – 2024 September 21, 2022



# **RSCCD Adopted Budget Calendar**

Fiscal Year 2023 – 2024 September 21, 2022



#### Vacant Funded Positions for FY2022-23- Projected Annual Salary and Benefits Savings As of September 12, 2022

| Fund   | Management/<br>Academic/<br>Confidential  | EMPLOYEE ID#   | Position ID   | Title Director of Academic and End User Support  | Site   | Effective Date                                 |                       |   | Vacant Account   | 2022-23 Estimated<br>Annual Budgeted<br>Sal/Ben | Total Unr. Genera<br>Fund by Site |
|--|---|--|---|--|--|--|-----------------------|---|--|---|-----------------------------------|
| 1  | 1 Brown, Thurman  | 2493521  | 5YAS-UF-DIR2  | Services/SCC   | District                                     | 6/21/2022                                      |                       | Hired Derrick Chan #2652974 Eff:7/12/22<br>Reorg#1276 Changed position from Chief   | 11-0000-678000-54143-2110  |   |                                   |
| 1  | Asst. Vice Chancellor, People & Culture/Chief Diversity & Social 1 Impact Officer                         | REORG#1276   |   | Asst. Vice Chancellor, People & Culture/Chief Diversity & Social Impact Officer  | District                                     | 7/1/2021                                       |                       | Advisor for Academic & Diversity Programs<br>to Asst. Vice Chancellor, People &<br>Culture/Chief Diversity & Social Impact<br>Officer.End Interim Assignment Nrages<br>Rabii-Rakin#1027587 Eff:7/8/22                                     | 11-0005-660000-53110-2110  | 267,997   |                                   |
| 1  | 1 Clark, Letitia C.   | 2633790  | SPAG-UF-DIR1  | Chief Communication Officer  | District                                     | 4/20/2022                                      |                       | Interim Assignment Nhadira<br>Johnson#2567956 Eff:6/28/22, CL22-00343.<br>Hired Lettia Clark#2633790 CL21-00109<br>Reorg#1230 Eliminated Director, Public<br>Affairs/Publications position and changed<br>to Chief Communication Officer. | 11-0000-671000-52200-2110  | 116,212   |                                   |
| 30%-fd 11                                      |   |  | J-AG-01-DIKI  |  |  |  |                       | CL22-00371 Reorg#1228 Elinimated<br>Executive Director Resource Development   | 11-0000-679000-53345-2110-30%  |   | 914,81                            |
| 70%-fd 12                                      | Director of Grants  | REORG#1228   |   | Director of Grants  Revised Title to Asst.Vice Chancellor PC/HR, Learning, Innovation, Wellness & Equity from Director Admin, institutional Equity, Compliance   | District                                     | 6/22/2026                                      |                       | and added Director of Grants Jennifer De La Rosa Interim Assignment 7/1/22-9/30/22. Revised Title to Asst.Vice Chancellor PC/HR, Learning, Innovation, Wellness & Equity from Director Admin, Institutional Equity, Compilance & Title IX | 12-????-70%  | 63,047  |                                   |
| 1  | 1 Estevez, Jean   | 2439960  | 5HR-LF-ADMR   | & Title IX Director of Academic and End User Support   | District                                     | 5/11/2021                                      | 207,721               | on Board docket March 14, 2022<br>Hired Ronald Gonzalves#2651410  | 11-0000-673000-53110-2110  | 309,111   |                                   |
| 1  | 1 Hoang, Michael  | 2456217  | 5SAS-UF-DIR2  | Services/SAC   | District                                     | 12/3/2021                                      |                       | Eff:6/29/22   | 11-0000-678000-54142-2110  |   |                                   |
| 1  | 1 Taylor, Darryl  | 1402038  | 5CONS-LF-DIR  | Director, District Construction Support Services   | District                                     | 5/27/2022                                      |                       |   | 11-0000-710000-54132-2110<br>11-0000-677000-54164-2110-50%                                   | 2,451   |                                   |
| 1  | 1 Wert, Raymond   | 1056289  | 5SSO-UF-SRG   | Sergeant, District Safety & Security   | District                                     | 8/2/2022                                       | 87,729                | Hired Timothy Butler#1489928  | 11-0000-695000-54164-2110-50%  | 156,000   |                                   |
| _  |   |  |   |  |  |  |                       | Eff:8/3/2022 AC21-00132 Fred Ramsey   |  |   |                                   |
|  | 1 Dominguez, Gary M.<br>1 Dower, Kellori  | 1029208<br>2435759   | 1FIAC-AF-DIR<br>1FPA-AF-DN  | Director, Fire Instruction Dean, Fine and Permorning Arts  | SAC<br>SAC                                   | 8/23/2019<br>7/1/2022                          | 214,362               | Interim Assignment 7/1/22-8/2/2022  | 11-0000-601000-15715-1210<br>11-0000-601000-15505-1210                                       | 307,786   |                                   |
| 1  | 1 Funaoka, Marygrace  | 1058592  | 1CDEV-FF-IN1  | Instructor, General Ed   | SAC  | 6/30/2021                                      |                       | Hired Trudy Naman#1067854 Eff:8/15/22<br>AC21-00244   | 11-0000-080100-15717-1110-20%<br>11-0000-080100-15717-1190-80%                               |   |                                   |
| 1  | 1 Gilreath, Genice  | 1026037  | 1ENGL-FF-IN/1READ-FF-IN   | English & Read Instructor  | SAC  | 7/24/2022                                      | 136,690               |   | 11-0000-150100-15620-1110-20% 11-<br>0000-15200-15675-1110-80%                               | 184,157   |                                   |
| 1  | 1 Hardy, Michelle   | 1029393  | 1CDEV-FF-IN   | Instructor, Human Development  | SAC  | 6/10/2022                                      | 127,590               |   | 11-0000-130500-15717-1110  | 188,908   |                                   |
| 1  | 1 Horenstein, Daniel  | 2314022  | 1ASTR-FF-IN   | Instructor, Planetarium  | SAC  | 6/4/2022                                       | 85,539                |   | 11-0000-191100-16431-1110-80%<br>11-0000-619000-16431-1280-20%                               | 118,467   |                                   |
| 1  | 1 Lamourelle, Chantal   | 1053437  | 1CDEV-FF-IN   | Instructor, Human Development  | SAC  | 8/22/2022                                      |                       | Chantal Lamourelle replaced Maria Aguilar<br>Beltran as the new Equity Facultuy<br>Coordinator  | 11-0000-130500-15717-1110  | 173,430   |                                   |
| _ 1  | 1 Manning, R Douglass   | 2308931  | 1KNHA-AF-DN   | Dean Kinesiology,  | SAC  | 6/30/2022                                      | 176,356               | Hired Interim Dean Courtney Doussett#2665165 Eff:8-29-22 AC22-00303   | 11-0000-601000-15410-1210  | 246,425   |                                   |
|  | 1 Mandir, Joshua  | 1961420  | 1CHEM-FF-IN   | Instructor, Chemistry  | SAC  | 6/9/2021                                       | 130,969               |   | 11-0000-190500-16420-1110-80% 11-<br>0000-601000-16420-1280-20%                              | 191,857   | 2,667,17                          |
|  | 1 McMillan, Jeffrey   | 1028829  | 1CHEM-FF-IN   | Instructor, Chemistry  | SAC  | 6/4/2022                                       | 140,059               |   | 11-0000-190500-16420-1110  | 188,288   |                                   |
| 1  | 1 Sotelo, Sergio R.   | 1028661  | 10AD-AF-DN3   | Dean, Instr & Std Svcs   | CEC  | 6/30/2020                                      | 185,174               | Interim Assignment Lorena<br>Chaverz#2346958 (7/1/22-9/30/22)<br>New Hire Tami Cleary Martin#2451764  | 11-0000-601000-18100-1210-50%<br>11-2490-601000-18100-1210-50%                               | 255,361   |                                   |
| 1  | 1 Steckler, Mary  | 1029650  | 1NURS-FF-IN   | Instructor, Nursing  | SAC  | 6/30/2021                                      | -                     | AC21-00237 Interim Assignment Sophanareth   | 11-0000-123010-16640-1110  | -   |                                   |
| 1  | 1 Stowers, Deon   | 2483416  | 1CUST-UF-SUPR   | Custodial Supervisor   | SAC  | 8/13/2020                                      |                       | Tuon#1028354 7/1/22-9/16/22<br>Employee om Bank Leave Fall2022 and  | 11-0000-653000-17200-2110  | 149,998   |                                   |
| 1  | 1 Tran, Melissa   | 1027087  | 1ENGL-FF-IN   | English Instructor   | SAC  | 6/30/2023                                      | -                     | Spring2023 Interim Assignment Ernestp Gomez   | 11-0000-150100-15620-1110  | -   |                                   |
| 1  | 1 Virgoe, Brad  | 1055072  | 1CJA-AF-DIR   | Director of Criminal Justice   | SAC  | 6/30/2021                                      | 127,058               | #1277463 Eff:7/1/22-6/30/23<br>Dalilah Davaloz #1026125 Interim   | 11-0000-601000-15712-1210  | 184,080   |                                   |
| 1  | 1 Wall. Brenda L.   | 2460354  | 1PAG-UF-OFCR  | Public Information Officer   | SAC  | 5/18/2020                                      |                       | Assignment and HR approved FT MGMT<br>benefits (7/1/22-6/30/23), (7/1/21-<br>6/30/22) CL22-00258 (CL20-00039 OLD#)  | 11-0000-671000-11500-2110  | 190.676   |                                   |
|  |   |  | 1MAIN-UF-SUPR   |  |  |  |                       |   |  |   |                                   |
|  | 1 Ward, Robert  | 2409846  |   | Maintenance Supervisor   | SAC  | 11/15/2021                                     | 89,951                |   | 11-0000-651000-17400-2110  | 149,998   |                                   |
|  | Waterman, Patricia J.  Arteaga, Elizabeth   | 1027281  | 1ART-FF-IN<br>2CAR-AF-DNAC  | Instructor, Art Associate Dean, Business and Career Technical Education  | SAC  | 6/9/2019<br>2/24/2020                          | 110,923<br>167,765    |   | 11-0000-100200-15510-1110<br>11-0000-601000-25205-1210-86%<br>11-3230-601000-25205-1210-14%  | 137,747<br>255,128                              | 1                                 |
| 1  | 1 Bailey, Denise  | 1668755  | 2CHEM-FF-IN   | Instructor, Chemistry  | scc  | 8/24/2022                                      | 135,513               |   | 11-0000-190500-25163-1110  | 192,309   |                                   |
| 1  | 1 Carrera, Cheryl   | 1027004  | 2MATH-FF-IN   | Instructor, Math   | scc  | 12/15/2019                                     | 110,923               |   | 11-0000-170100-25150-1110  | 161,767   |                                   |
|  | 1 Coto, Jennifer  | 1029536  | 2ESS-AF-DN  | Dean, Enrollment & Support Services  | scc  | 10/13/2020                                     | 194,433               |   | 11-0000-620000-29100-1210  | 266,706   |                                   |
|  | 1 Geissler, Joseph  | 1027221  | 2LIB-NF-LIB   | Librarian  | scc  | 3/9/2019                                       |                       | Hired AC21-00073 Erin Fletcher-Singley<br>#2513535 eff:8/15/22  | 11-0000-612000-25430-1220<br>11-0000-083700-25133-1110-4% 11-                                | -   | 1,205,92                          |
| 1  | 1 Medina, Guillermo   | 2444288  | 2KNHE-FF-IN   | Instructor, Health Education   | scc  | 6/2/2022                                       | 116,992               |   | 0000-083500-25133-1110-36% 11-0000-<br>083550-25132-1110-60%                                 | 168,249   |                                   |
| 1  | 1 Nguyen, Steven  | 2318451  | 2CHEM-FF-IN   | Chemistry Instructor   | scc  | 8/19/2019                                      | 110,923               | Hired Michelle Samura#2629581 Eff:7/1/22<br>Jonanne Armstrong Interim Assignment  | 11-0000-190500-25163-1110  | 161,767   |                                   |
| 1  | 1 Vakil, David  | 1891924  | 2HSS-AF-DN  | Dean, Arts, Humanities and Social Sciences   | scc  | 6/30/2020                                      |                       | extended 7/1/21-6/3/22.   | 11-0000-601000-25305-1210  | 4,787,919                                       |                                   |
|  |   |  |   |  |  |  |                       |   |  | 2022-23 Estimated                               | Total Unv. C                      |
| Fund   | Classified  | EMPLOYEE ID#   | Position ID   | Title  | Site   | Effective Date                                 | Annual Salary         | Notes   | 44 0000 C77000 F44 C7 0 C7   | Annual Budgeted<br>Sal/Ben                      | Total Unr. Genera<br>Fund by Site |
| 60%-fd 11<br>40%-fd 12                         | Aguilar, Gina   | 2159056  | 5YSP-CF-DSOS4   | Senior District Safety Officer   | District                                     | 7/29/2022                                      | 47,655                | Reorg#1275 Eliminated Position, Added (2)   | 11-0000-677000-54167-2130-60% 12-<br>3610-695000-54167-2130-40%                              | 83,745  |                                   |
|  | A Andread Control of the Control  | 244  | FACCT CF  | Control Account to the Control of th | D  | a faw *  |                       | Senior Accountant-Accounting and  | 44 0000 672062 5 5 5 5 5 5   |   |                                   |
| 1  | 1 Avala Jaca A  | 2444290  | SACCT-CF-ANYS   | Senior Accounting Analyst  | District                                     | 9/27/2019                                      |                       | Accounts Payable  | 11-0000-672000-54212-2130<br>11-0000-677000-54167-2310-60%<br>11-                            | -   |                                   |
|  | 1 Ayala, Jose A.  | 1335325  | 5YSP-CM-DSO6<br>5SSP-CF-DSOS5   | P/T District Safety Officer Sr. District Safety Officer  | District                                     | 8/30/2020                                      | 19,587                |   | 0000-695000-54167-2310-40%<br>11-0000-677000-54166-2130-60%<br>11-0000-695000-54166-2130-40% | 20,517  |                                   |
| 1  | 1 Donismin D-b  | 1333325  | 5SSP-CF-DSOS5<br>5APPS-CF-SPA3F   | Sr. District Safety Officer Application Specialist III   | District<br>District                         | 9/23/2021<br>2/24/2022<br>1/24/2021            | 112,418               |   | 11-0000-678000-54144-2130  | 175,690   | 740,16                            |
| 1<br>1<br>1                                    | 1 Benjamin, Robert<br>1 Elhadidy, Anas  | 2473844  |   | D/T District Cofety Office -   |  | 1/24/2021                                      | 19,586                |   | 11-0000-695000-54166-2310  | 20,516  |                                   |
| 1<br>1<br>1<br>1                               | Elhadidy, Anas     Lee, Patrick     Medrano, Miranda M.   | 2473844<br>1416553<br>1933132                                  | 5SSP-CM-DSO8<br>5GCOM-CF-GRPH2  | P/T District Safety Officer Graphic Designer P/T Custodian   | District                                     | 3/24/2020                                      | 68,835                |   | 11-0000-677000-52600-2130  | 116,823   |                                   |
| 1<br>1<br>1<br>1<br>1                          | 1 Elhadidy, Anas<br>1 Lee, Patrick<br>1 Medrano, Miranda M.<br>1 Nieto, Vicente                           | 2473844<br>1416553<br>1933132<br>1988380                       | SSSP-CM-DSO8<br>SGCOM-CF-GRPH2<br>SMOPS-CM-CUS3                                 | Graphic Designer P/T Custodian   | District<br>District                         | 3/24/2020<br>8/21/2022                         | 16,429                | Hired Vicente Nieto#1988380 Eff:8-22-22   | 11-0000-653000-54133-2310  | 116,823<br>22,183                               | _                                 |
| 1<br>1<br>1<br>1<br>1<br>1<br>1                | 1 Elhadidy, Anas 1 Lee, Patrick 1 Medrano, Miranda M. 1 Nieto, Vicente 1 Nguyen, James V. 1 Panotes, Joel | 2473844<br>1416553<br>1933132<br>1988380<br>2420063<br>2093161 | SSSP-CM-DSO8<br>SGCOM-CF-GRPH2<br>SMOPS-CM-CUS3<br>SDMC-CF-CUSR<br>SMOPS-CM-CUS | Graphic Designer P/T Custodian Senior Custodian/Utility Worker Custodian   | District<br>District<br>District<br>District | 3/24/2020<br>8/21/2022<br>8/6/2019<br>6/6/2022 | 16,429<br>-<br>19,281 | Ci21-00068  Reorg#1275 Eliminated Position, Added (2) Senior Accountant-Accounting and  | 11-0000-653000-54133-2310<br>11-0000-653000-53330-2130<br>11-0000-653000-54133-2310          |   |                                   |
| 1<br>1<br>1<br>1<br>1<br>1<br>1<br>1<br>1<br>1 | 1 Elhadidy, Anas 1 Lee, Patrick 1 Medrano, Miranda M. 1 Nieto, Vicente 1 Nguyen, James V.                 | 2473844<br>1416553<br>1933132<br>1988380<br>2420063            | SSSP-CM-DSO8<br>SGCOM-CF-GRPH2<br>SMOPS-CM-CUS3<br>SDMC-CF-CUSR                 | Graphic Designer P/T Custodian Senior Custodian/Utility Worker   | District<br>District                         | 3/24/2020<br>8/21/2022<br>8/6/2019             | 16,429<br>-<br>19,281 | Cl21-00068  Reorg#1275 Eliminated Position, Added (2)   | 11-0000-653000-54133-2310<br>11-0000-653000-53330-2130                                       | 22,183  |                                   |

#### Vacant Funded Positions for FY2022-23- Projected Annual Salary and Benefits Savings As of September 12, 2022

|                        | Management/                                      |                       |                                 |  |            |                        |                        | T.   |   | 2022-23 Estimated |                   |
|------------------------|--|-----------------------|---------------------------------|--|------------|------------------------|------------------------|--|---|-------------------|-------------------|
|                        | Academic/  |                       |                                 |  |            |                        |                        |  |   | Annual Budgeted   | Total Unr. Genera |
| und                    | Confidential                                     | EMPLOYEE ID#          | Position ID                     | Title  | Site       | Effective Date         | Annual Salary          | Notes  | Vacant Account  | Sal/Ben           | Fund by Site      |
|                        | 11 Shipma, Phil L                                | 1209698               | 5PARK-CM-DSO16                  | P/T District Safety Officer  | District   | 2/11/2021              | 23,258                 |  | 11-0000-695000-54163-2310                                       | 24,363            |                   |
|                        |  |                       |                                 |  |            |                        |                        | Jose Garcia#1026942 moved from Child Dev                           | ,   |                   |                   |
|                        | 11 Amaton, Jose                                  | 1030626               | 1CUST-CM-CUS4                   | P/T Custodian  | SAC        | 1/29/2021              | -                      | to SAC eff 7/1/22  | 11-0000-653000-17200-2310<br>11-0000-632000-19510-2130-5%       | -                 | _                 |
| 36%-fd 11              |  |                       |                                 |  |            |                        |                        | Hired Claudia Ruesga#1030364 Eff:7/5/22                            | 11-2410-632000-19510-2130-31%                                   |                   |                   |
| 64%-fd 12              | Ball, Grace                                      | 1259571               | 1ASMT-CF-TECH5                  | Instructional Center tech  | SAC        | 6/3/2022               | -                      | CL22-00338   | 12-2412-632000-19510-2130-64%                                   |                   |                   |
|                        | 11 Benavides, Ricardo                            | 1029648               | 1CUST-CF-CUS4                   | Custodian  | SAC        | 1/15/2020              |                        | Hired Amelia Chavez-Barajas CL21-00059<br>Eff:5/2/22               | 11-0000-653000-17200-2130                                       |                   |                   |
|                        | 11 Burke, Tamy                                   | 1460227               | 1MAIN-CM-CLAD                   | P/T Administrative Clerk   | SAC        | 2/22/2022              | 24,319                 | 111.3/2/22   | 11-0000-651000-17400-2310                                       | 32,836            |                   |
|                        |  |                       |                                 |  |            |                        |                        | Interim assignment Toinette  |   |                   |                   |
|                        | 11 Castillo, Norma                               | 1026405               | 1FIRE-CF-SECA                   | Administrative Secretary   | SAC        | 7/10/2022              | 85,527                 | Boster#1029574 eff 7/11/22-10/11/22                                | 11-0000-601000-15716-2130<br>11-2250-643000-19300-2130-25% 12-  | 137,643           |                   |
| 25%-fd 11              |  |                       |                                 |  |            |                        |                        |  | 2250-643000-19300-2130-64% 12-2090-                             |                   |                   |
| 75%-fd 12              | Fernandez Gonzalez, Irma                         | 1030855               | 1EOPS-CF-ASCN1                  | Counseling Assistant   | SAC        | 2/14/2020              | 12,138                 |  | 643000-19300-2130-11%   | 22,355            |                   |
|                        | 11 Flores, Rodrigo                               | 1107246               | 1CUST-CF-CUS9                   | Custodian  | SAC        | 1/4/2021               | -                      | Hired Joel Panotes Eff:6/6/22<br>Hired Araceli Gonzalez CL22-00267 | 11-0000-653000-17200-2130                                       | -                 |                   |
|                        | 11 Gutierrez (Diaz), Claudia R.                  | 1029121               | 10AD-CF-CLAD4                   | Administrative Clerk   | CEC        | 4/5/2020               |                        | Eff:5/23/22  | 11-0000-601000-18100-2130                                       |                   |                   |
| 50%-fd 11              |  |                       |                                 |  |            |                        |                        |  | 11-0000-709000-11300-2130-50% 12-                               |                   |                   |
| 50%-fd 12              | Hamman, Jessica<br>11 Hayes, Charles F.          | 2319759<br>1026480    | 1ADV-CF-CORD<br>1CUST-CF-CUS11  | Development Coordinator Custodian                                    | SAC        | 7/7/2022<br>6/1/2020   | 41,491                 | CL20-00021   | 2549-649000-11300-2130-50%<br>11-0000-653000-17200-2130         | 70,474<br>92,078  |                   |
|                        | 11 Hayes, Charles F.<br>11 Hernandez, Eric       | 1026480               | 1CUST-CM-CUS3                   | P/T Custodian  | SAC        | 5/1/2022               | 20,245                 |  | 11-0000-653000-17200-2130                                       | 27,335            |                   |
|                        |  | 1                     |                                 |  |            | 5, 5, 5022             | ,23                    | Hired Jazmin Quijada Ett: 5/9/2022. F/T                            |   | 2.,555            |                   |
| 86%-fd 11<br>14%-fd 12 | Instructional Center Technician                  | DEODC#44C             | RFORG#1162                      | F/T Instructional Center Technician                                  | SAC        | 7/1/2020               |                        | Instructional Center Technician<br>Reorg#1162. CL21-00110          | 11-0000-619000-15110-2130-86% 12-<br>3482-632000-15110-2130-14% |                   |                   |
|                        | Reorg#1162<br>11 Jusay, Modesto                  | REORG#1162<br>1026710 | 1CUST-CF-CUS14                  | Custodian  | SAC        | 6/30/2022              | 63,946                 | Reorg#1162. CL21-00110   | 11-0000-653000-17200-2130                                       | 110,214           | _                 |
|                        | 11 Lopez, Felipe                                 | 1027162               | 1GRDS-CF-WKR4                   | Gardener/Utility Worker  | SAC        | 12/31/2021             | 54,422                 |  | 11-0000-655000-17300-2130                                       | 97,347            |                   |
| 35%-fd 11              | 11 Luque, Ivan                                   | 2216538               | 1LIB-CF-TECH1                   | Library Technician   | SAC        | 3/9/2022               | 65,727                 |  | 11-0000-612000-15915-2130                                       | 98,977            | 1,434,45          |
| 35%-td 11<br>65%-fd 31 | Miranda Zamora, Cristina                         | 1339369               | 1AUX-CF-SPAS3                   | Auxiliary Services Specialist  | SAC        | 11/19/2019             | 20,751                 |  | 11-0000-699000-14121-2130-35% 31-<br>0000-691000-14121-2130-65% | 36,374            |                   |
|                        | 11 Molina Valdez, Jorge A.                       | 1030404               | 1CUST-CF-CUS1                   | Custodian  | SAC        | 1/4/2021               | 20,731                 | Hired Eric Hernandez Eff: 5/2/2022                                 | 11-0000-653000-17200-2130                                       | 30,374            |                   |
|                        | 11 Munoz, Edward J.                              | 1027311               | 1ADMS-CM-ACT                    | P/T Accountant   | SAC        | 7/14/2020              | 28,128                 |  | 11-0000-679000-17100-2310                                       | 37,978            |                   |
| 75%-fd 11<br>25%-fd 13 | Puri Bawdon, Nandini                             | 2383601               | 1SCLR-CF-CORD                   | Scholarship Coordinator  | SAC        | 6/16/2022              | 51,586                 | BCF \$5366 to #2320  | 11-0000-709000-19550-2130-75% 13-<br>3411-709000-19550-2130-25% | 83,505            |                   |
| 2370-IU 13             | Puli Bawuoli, Naliulii                           | 2303001               | 13CLK-CF-COND                   | Scholarship Coordinator  | SAC        | 6/16/2022              | 31,300                 | Hired John Luna#2667458 Eff:9/12/22 CL21                           | 5411-709000-19330-2130-23%                                      | 65,303            |                   |
|                        | 11 Rabot, Irene                                  | 1914065               | 1LIB-CF-TEC2B                   | Library Technician II  | SAC        | 6/4/2021               | _                      | 00111  | 11-0000-612000-15915-2130                                       | -                 |                   |
| 82%-fd 11              | 11 Ramirez, Leonardo                             | 1379054               | 1MAIN-CF-WKR3                   | Skilled Maintenance Worker   | SAC        | 1/3/2022               | 61,877                 |  | 11-0000-651000-17400-2130<br>11-2490-620000-18100-2130-82% 12-  | 107,421           |                   |
| 18%-fd 11              | Reimer, Lillian                                  | 1025907               | 10AR-CF-SPC1                    | Admissions/Records Specialist I                                      | SAC        | 8/16/2022              | 34,749                 |  | 11-2490-620000-18100-2130-82% 12-                               | 54,535            |                   |
|                        | 11 Rodriguez, Hector                             | 2611615               | 1GRDS-CF-WKR3                   | Gardener/Utility Worker  | SAC        | 5/3/2022               | 60,066                 |  | 11-0000-655000-17300-2130                                       | 97,506            |                   |
| 75%-fd 11              | 11 Roman, Alfonso W                              | 1025210               | 1GRDS-CF-WKR6                   | Gardener/Utility Worker  | SAC        | 4/19/2021              | 63,075                 |  | 11-0000-655000-17300-2130                                       | 111,024           |                   |
| 75%-10 11<br>25%-fd 12 | Serratos, Raquel                                 | 1779867               | 1PDEV-CF-CLSR                   | Senior Clerk   | SAC        | 8/31/2022              | 45,050                 |  | 11-0000-649000-19105-2130-75% 12-<br>2549-649000-19105-2130-25% | 68,497            |                   |
| L370 10 IL             | Serratos, riaquer                                | 1775007               | IT DEV CT CEST                  | Schol Gerk   |            | 0/31/2022              | 43,030                 | CL21-00174 Hired Ashley Serna Effec:                               |   | 00,457            |                   |
|                        | 11 Shirley, Jacqueline K.                        | 1029199               | 1CNSL-CF-CLIN                   | Intermediate Clerk   | SAC        | 2/27/2020              | -                      | 5/31/22 (CL20-1396/old req#)                                       | 11-2410-631000-15310-2130<br>11-0000-620000-19205-2130-70% 11-  | -                 |                   |
|                        | 11 Stapleton, Amber                              | 1029657               | 1ADM-CF-SPC1C                   | Admissions/Records Specialist I                                      | SAC        | 5/22/2022              | 42,829                 |  | 2410-620000-19205-2130-70% 11-                                  | 80,451            |                   |
|                        | 11 Stapleton, runder                             | 1023037               | India di di cic                 | , ramasons, records specialises                                      | - JAC      | J/LL/LULL              | 42,023                 |  | 11-2410-632000-19510-2130-20%                                   | 00,451            |                   |
| 40%-fd 11              |  |                       |                                 |  |            |                        |                        |  | 11-0000-632000-19510-2130-20%                                   |                   |                   |
| 60%-fd 12              | Student Services Specialist                      | REORG#1190            | REORG#1190                      | Student Services Specialist  | SAC        | 12/29/2019             | 22,588                 | Reorg#1190 (Nguyen, Cang)  | 12-2416-632000-19510-2130-60%<br>11-0000-620000-19205-2310-30%  | 40,048            | _                 |
|                        | 11 Taylor, Katherine A.                          | 1028961               | 1ADM-CM-SPC1D                   | P/T Admissions/Records Specialist I                                  | SAC        | 10/1/2020              | 20,630                 |  | 11-2410-620000-19205-2310-70%                                   | 27,855            |                   |
|                        |  |                       |                                 |  |            |                        |                        | Hired Michelle Vu#2344157 Eff:9/6/22 CL21                          |   |                   |                   |
|                        | 11 Velazquez, Kimberly S.<br>11 Banderas, Justin | 1627996<br>1026869    | 1CNSL-CM-ASCN6<br>2INFO-CF-TECH | P/T Counseling Assistant<br>Library Technician                       | SAC        | 7/6/2020<br>11/11/2021 | 56,751                 | 00218  | 11-2410-631000-15310-2310<br>11-0000-612000-25430-2130          | 100,494           | _                 |
|                        | 11 Bennett, Lauren A.                            | 1337295               | 2ADM-CF-SPC1A                   | Admission Records Specialist I                                       | SCC        | 10/23/2020             | 50,314                 |  | 11-0000-620000-29100-2130                                       | 91,799            |                   |
| 14%-fd 11              |  |                       |                                 |  |            |                        |                        |  | 11-0000-649000-28100-2130-14%                                   |                   |                   |
| 86%-fd 12              | Berganza, Leyvi C<br>11 Dorling, Jane            | 1030913<br>1433784    | 20SS-CF-SPOR1<br>2INFO-CF-TEC2A | High School & Community Outreach Specialist<br>Library Technician II | OEC        | 3/19/2017<br>8/11/2022 | 9,836<br>50,818        |  | 12-2490-649000-28100-2130-86%<br>11-0000-612000-25430-2130      | 16,624<br>78,217  |                   |
|                        | II Dornig, Jane                                  | 1433/04               | ZIIVI U*CF*TECZA                | Library reclinicali ii   | JUL .      | 0/11/2022              | 30,818                 | Hired Catalina Maldonado#2216388                                   | 11-0000-012000-23430-2130                                       | /6,21/            |                   |
|                        |  | B<br>B<br>B<br>B<br>B |                                 |  |            |                        |                        | Eff:9/6/22 CL22-00278 REORG#1240                                   |   |                   |                   |
|                        | 11 Flores, Jazmine N                             | 1870770               | 2ADM-CF-SPC2                    | Admission Records Specialist II                                      | scc        | 1/8/2021               |                        | Admission & Records Specialist III                                 | 11-0000-620000-29100-2130                                       |                   |                   |
| 65%-fd 13              | 11 Gitonga, Kanana                               | 1030388               | 2INTL-CF-CORD                   | International Student Coordinator                                    | scc        | 1/31/2019              | 80,945                 |  | 11-0000-649000-29110-2130<br>13-3410-709000-29200-2310-65% 12-  | 133,182           |                   |
| 35%-fd 12              | Heim, Tracy                                      | 1463834               | 2COL-CM-CLIN                    | P/T Intermediate Clerk   | scc        | 8/27/2021              | 19,916                 |  | 2572-709000-29200-2310-35%                                      | 26,891            | 939,54            |
|                        | 11 Hermen, Lisa                                  | 1027710               | 2KNAO-CF-CLSR                   | Senior Clerk   | SCC        | 3/31/2022              | 33,614                 |  | 11-0000-601000-25131-2130                                       | 46,208            |                   |
|                        | 11 Martin, Sheryl A.<br>11 Meade, Paul           | 1028421<br>1670778    | 20AD-CF-SECX<br>2GROS-CM-WKR    | Executive Secretary P/T Gardener/Utility Worker                      | SCC<br>SCC | 8/9/2021<br>2/4/2022   | 72,277<br>22,326       |  | 11-0000-601000-28100-2130<br>11-0000-655000-27300-2310          | 121,470<br>30,145 |                   |
|                        | 11 Montana, Tracy                                | 2287174               | 2MS-CF-SECA5                    | Administrative Secretary   | SCC        | 4/24/2022              | 75,479                 |  | 11-0000-655000-27300-2310                                       | 124,067           |                   |
|                        |  |                       |                                 |  |            |                        |                        | Hired Margarito Ramirez#2443392                                    |   |                   |                   |
|                        | 11 Samodumov, Stephan<br>11 Smilde, Mark         | 2221631<br>2635727    | 2CUS-CM-CUS5<br>2CUS-CF-CUSR1   | P/T Custodian Senior Custodian/Utility Worker                        | SCC        | 7/17/2021<br>8/11/2022 | 39,120                 | Eff:8/22/22 CL22-00215   | 11-0000-653000-27200-2310<br>11-0000-653000-27200-2130          | 66,527            |                   |
|                        | 11 Simile, Mark                                  | 2035/2/               | ZCU3+CF+CU3K1                   | Seriioi Custodian/Utility Worker                                     | SCC        | 8/11/2022              | 39,120                 | Hired Misael Mendoza#2387469 Eff:9-8-22                            | 11-000-053000-2/200-2130  | 60,527            |                   |
|                        | 11 Stevenson, Christopher                        | 2455096               | 2GROS-CF-WKR2                   | Gardener/Utility Worker  | scc        | 10/15/2021             |                        | CL22-00216   | 11-0000-655000-27300-2130                                       |                   |                   |
|                        | 11 Tran, Kieu-Loan T.                            | 1030029               | 2ADM-CF-SPC3                    | Admission Records Specialist III                                     | scc        | 3/1/2020               | 59,290                 |  | 11-0000-620000-29100-2130                                       | 103,924           |                   |
|                        |  | 1                     |                                 |  | 1          |                        | 1,917,403<br>5,201,916 | 1  |   | 3,114,160         |                   |

#### Rancho Santiago Community College FD 11/13 Combined -- Unrestricted General Fund Cash Flow Summary FY 2022-23, 2021-22, 2020-21 YTD Actuals- August 31, 2022

|                        |                |                  |                     |                   |                    | FY 2022/2          | 20203             |                    |                 |                 |               |                |
|------------------------|----------------|------------------|---------------------|-------------------|--------------------|--------------------|-------------------|--------------------|-----------------|-----------------|---------------|----------------|
|                        | July<br>Actual | August<br>Actual | September<br>Actual | October<br>Actual | November<br>Actual | December<br>Actual | January<br>Actual | February<br>Actual | March<br>Actual | April<br>Actual | May<br>Actual | June<br>Actual |
| Beginning Fund Balance | \$59,415,833   | \$61,841,045     | \$52,729,284        | \$52,729,284      | \$52,729,284       | \$52,729,284       | \$52,729,284      | \$52,729,284       | \$52,729,284    | \$52,729,284    | \$52,729,284  | \$52,729,284   |
| Total Revenues         | 13,207,623     | 6,127,280        | 0                   | 0                 | 0                  | 0                  | 0                 | 0                  | 0               | 0               | 0             | 0              |
| Total Expenditures     | 10,782,411     | 15,239,041       | 0                   | 0                 | 0                  | 0                  | 0                 | 0                  | 0               | 0               | 0             | 0              |
| Change in Fund Balance | 2,425,212      | (9,111,761)      | 0                   | 0                 | 0                  | 0                  | 0                 | 0                  | 0               | 0               | 0             | 0              |
| Ending Fund Balance    | 61,841,045     | 52,729,284       | 52,729,284          | 52,729,284        | 52,729,284         | 52,729,284         | 52,729,284        | 52,729,284         | 52,729,284      | 52,729,284      | 52,729,284    | 52,729,284     |
|                        |                |                  |                     |                   |                    | FY 2021/2          | 20202             |                    |                 |                 |               |                |
|                        | July<br>Actual | August<br>Actual | September<br>Actual | October<br>Actual | November<br>Actual | December<br>Actual | January<br>Actual | February<br>Actual | March<br>Actual | April<br>Actual | May<br>Actual | June<br>Actual |
| Beginning Fund Balance | \$46,370,067   | \$48,091,696     | \$35,602,855        | \$41,281,989      | \$26,324,996       | \$24,068,300       | \$50,130,982      | \$43,899,530       | \$33,460,128    | \$34,790,561    | \$42,595,206  | \$33,912,083   |
| Total Revenues         | 11,437,098     | 2,884,275        | 21,977,395          | 701,517           | 16,658,801         | 40,835,472         | 9,174,999         | 7,173,633          | 16,255,779      | 23,385,633      | 9,250,271     | 52,842,778     |
| Total Expenditures     | 9,715,469      | 15,373,117       | 16,298,261          | 15,658,510        | 18,915,497         | 14,772,790         | 15,406,451        | 17,613,035         | 14,925,346      | 15,580,988      | 17,933,393    | 27,339,028     |
| Change in Fund Balance | 1,721,630      | (12,488,842)     | 5,679,134           | (14,956,992)      | (2,256,696)        | 26,062,682         | (6,231,452)       | (10,439,402)       | 1,330,433       | 7,804,645       | (8,683,122)   | 25,503,749     |
| Ending Fund Balance    | 48,091,696     | 35,602,855       | 41,281,989          | 26,324,996        | 24,068,300         | 50,130,982         | 43,899,530        | 33,460,128         | 34,790,561      | 42,595,206      | 33,912,083    | 59,415,833     |
|                        |                |                  |                     |                   |                    | FY 2020/2          | 20201             |                    |                 |                 |               |                |
|                        | July<br>Actual | August<br>Actual | September<br>Actual | October<br>Actual | November<br>Actual | December<br>Actual | January<br>Actual | February<br>Actual | March<br>Actual | April<br>Actual | May<br>Actual | June<br>Actual |
| Beginning Fund Balance | \$38,043,629   | \$37,890,520     | \$21,377,062        | \$29,621,168      | \$20,972,596       | \$18,331,844       | \$40,829,056      | \$35,611,009       | \$21,137,122    | \$19,535,152    | \$23,813,198  | \$15,243,357   |
| Total Revenues         | 9,803,314      | (1,484,159)      | 24,214,797          | 7,145,358         | 15,876,235         | 37,159,108         | 7,568,219         | 1,329,565          | 13,748,589      | 19,224,264      | 5,986,870     | 58,955,542     |
| Total Expenditures     | 9,956,422      | 15,029,299       | 15,970,692          | 15,793,930        | 18,516,988         | 14,661,896         | 12,786,266        | 15,803,453         | 15,350,560      | 14,946,217      | 14,556,711    | 27,828,832     |
| Change in Fund Balance | (153,109)      | (16,513,458)     | 8,244,105           | (8,648,571)       | (2,640,753)        | 22,497,212         | (5,218,047)       | (14,473,888)       | (1,601,970)     | 4,278,047       | (8,569,841)   | 31,126,710     |
| Ending Fund Balance    | 37,890,520     | 21,377,062       | 29,621,168          | 20,972,596        | 18,331,844         | 40,829,056         | 35,611,009        | 21,137,122         | 19,535,152      | 23,813,198      | 15,243,357    | 46,370,067     |



## Building the future through quality education

RANCHO SANTIAGO 2323 North Broadway • Santa Ana, CA 92706 -1640 • (714) 480-7300 • www.rsccd.edu

Santa Ana College • Santiago Canyon College

#### **DISTRICTWIDE ENROLLMENT MANAGEMENT WORKGROUP (DEMW) MEETING**

#### AGENDA

August 25, 2022 12:00pm – 1:30pm https://us06web.zoom.us/j/84393867226 or dial 1-669-900-6833, 84393867226#

- I. Welcome
- II. \*Action Items July 21, 2022 Informational (\*attached)
- III. Update from College Enrollment Management Workgroups Dr. Lamb / Jose Vargas
  - a. SAC
  - b. SCC
    - 1. Power BI Enrollment Reporting
- IV. Student Services Report on Strategies/Initiatives Dr. Hubbard / Dr. Castro
  - a. SAC
  - b. SCC
- V. Marketing Efforts Nhadira Brathwaite / Dalilah Davaloz / Lilia Rodriguez
  - a. DO
  - b. SAC
  - c. SCC
- VI. Data and Research Tools

Jesse Gonzalez / Nga Pham

- a. Update on Modifications on RG542 Report and Fall 2022 Enrollment Data
- b. Update from ITS on Student Data
- VII. Other

Next meeting: Thursday, September 15, 2022

Purpose of workgroup: to discuss strategic enrollment management related topics and issues from a districtwide perspective and learn how to better leverage resources districtwide to help our enrollment.

#### Workgroup Members:

Nhadira Brathwaite, Dr. Melba Castro, Dalilah Davaloz, Dr. Adriene (Alex) Davis, Darlene Diaz, Jesse Gonzalez, Adam Howard, Dr. Vaniethia Hubbard, James Isbell, Dr. James Kennedy, Dr. Jeff Lamb, Daniel Martinez, Thao Nguyen, William Nguyen, Nga Pham, Lilia Rodriguez, Craig Rutan, Sarah Santoyo, John Steffens, Jose F. Vargas and Aaron Voelcker



## Building the future through quality education

RANCHO SANTIAGO 2323 North Broadway • Santa Ana, CA 92706 -1640 • (714) 480-7300 • www.rsccd.edu

Santa Ana College • Santiago Canyon College

#### DISTRICTWIDE ENROLLMENT MANAGEMENT WORKGROUP (DEMW) MEETING

#### **Action Items**

July 21, 2022 12:00pm – 1:30pm via zoom

#### Members present:

Nhadira Brathwaite, Dr. Melba Castro, Dalilah Davaloz, Dr. Adriene (Alex) Davis, Darlene Diaz, Adam Howard, Dr. James Kennedy, Dr. Jeff Lamb, Daniel Martinez, Nga Pham, Lilia Rodriguez, Craig Rutan, Sarah Santoyo and Jose F. Vargas.

Ms. Santoyo called meeting to order at 12:03pm

- I. Welcome & Introductions
  Introductions were made.
- II. Review/Reaffirm DEMW focus, what was achieved in 21/22 (development of dashboards, data tools, etc.), and what the workgroup's priorities are for 22/23 Ms. Santoyo opened up discussion. Members agreed workgroup assists with processes maturing, ITS instrumental in process.

Priorities for 2022/23: aligning calendars and establishing targets, efforts being made to link educational plans to schedule building. Workgroup keeps everybody else in loop and on task with an informational focus.

**III.** \*Action Items – June 16, 2022 – Informational (\*item attached) This item provided as informational.

#### IV. Update from College Enrollment Management Workgroups

- a. SAC: Dr. Lamb shared screen of current spring enrollment 0542 report and reported on enrollment and targets. Also shared screen of modified RG0541 report/spreadsheet of enrollment.
- Dr. Kennedy reported on noncredit, hitting targets for both colleges; reported on growth.
- b. SCC: Mr. Vargas reported 22/23 enrollment goal and targets established to hit 7.5%. Current summer is 8.85% above last summer; fall a little under last year. Reported on % of targets for divisions. Now to look into demand and look at lower filled courses and change strategies to maximize enrollment.

#### V. Student Services Report on Strategies/Initiatives

- a. SAC: Dr. Kennedy reported on English 305 course; as 8hr course now, students receive ed plan once completed.
  - Dr. Lamb reported on Family Night/Noche de Familia event at SAC next week; continuing cash for credit program; postcards sent to HS students, seeing increase in enrollment.

b. SCC-Dr. Castro shared screen of SCC Student Services presentation/overview of different strategies and reported on efforts.

#### **VI.** Marketing Efforts

- a. DO-Ms. Brathwaite reported on districtwide efforts on marketing and branding.
- b. SAC-Ms. Davaloz reported on efforts.
- c. SCC-Ms. Rodriguez reported on efforts.

#### VII. Data and Research Tools

a. Modifications on RG542 Report and Fall 2022 Enrollment Data
 Mr. Howard shared screen of Online Report Repository and RG0542 and RG0542X Term
 Based Enrollment Comparison for fall. Changes for registration appointments, can run X report with additional information.

Ms. Pham will send group PowerBI link.

Mr. Martinez noted rates listed as "percent change" in enrollment reports were not accurate – the numbers provided show percent over or under the preceding term, which is not the same as percent change.

b. Update from ITS on Student Data

Mr. Howard reported on RG540A, requested members feedback. Members can send recommendations to both Jesse Gonzalez and Adam Howard.

Dr. Lamb provided input on admin secretaries work with building schedules. Can they be given a report to assist with schedule building?

Dr. Lamb & Mr. Vargas will work together and connect with Admin Secretaries that build schedule and what is needed on report.

Mr. Howard noted suggested changes to 0542 report along with noncredit, no ETA was provided but it is next in line.

Ms. Pham shared screen of 'Student Vaccine Demographics' for RSCCD as district, SAC, SCC. Ms. Pham will follow up with her team on enrollment behavior.

#### **VIII.** Other

Members that attend POE Committee to forward Iris Ingram and Adam O'Connor questions on BAM for scheduled deep dive on August's meeting agenda.

Members will forward Ms. Duenez items shared to add to action items.

August's DEMW meeting falls on Flex Week; Ms. Duenez will forward new dates to group.

Ms. Pham shared screen of Comparison of Enrollment by Department Spring 2018-Spring 2022 by college.

Next meeting: Thursday, August TBA, 2022

Ms. Pham adjourned the meeting at 1:33pm.

## Rancho Santiago Community College District 2022SU College Credit Enrollment Comparison

|                             |                      | 20220    | o conege cree       |                  | 202230 College Credit Emoliment Comparison |           |               |            |           |  |  |  |  |  |  |  |
|-----------------------------|----------------------|----------|---------------------|------------------|--|-----------|---------------|------------|-----------|--|--|--|--|--|--|--|
| TERM                        | START DATE           | EN       | ND DATE             | CEN              | ISUS DATE                                  | SNAF      | PSHOT DATE    |            | DAYS      |  |  |  |  |  |  |  |
| CURRENT: 2022SU             | Monday, June 13, 2   | 022 Su   | unday, August 07,   | 2022 Mon         | day, June 20, 202                          | 2 Thurs   | day, July 21, | 2022       | 38        |  |  |  |  |  |  |  |
| PREVIOUS: 2021SU            | J Monday, June 14, 2 | 021 Su   | unday, August 08, 2 | Monday, June 21, |  | 1 Thurs   | day, July 22, | 2021       | 38        |  |  |  |  |  |  |  |
|                             |                      | All S    | tudents (no acad    | emies)           | Academies                                  | Dual Enro | ollment       | Positive A | ttendance |  |  |  |  |  |  |  |
| Headcount                   |                      | SAC      | SCC                 | TOTAL            | SAC  | SAC       | SCC           | SAC        | SCC       |  |  |  |  |  |  |  |
| 2022SU                      |                      | 8,009    | 3,591               | 11,600           | 1,330                                      | 1,114     | 655           | 116        | 69        |  |  |  |  |  |  |  |
| 2021SU                      |                      | 6,714    | 3,379               | 10,093           | 1,684                                      | 798       | 511           | 220        | 87        |  |  |  |  |  |  |  |
| Percent Change (202         | 2SU / 2021SU)        | 119.29%  | 106.27%             | 114.93%          | 78.98%                                     | 139.60%   | 128.18%       | 52.73%     | 79.31%    |  |  |  |  |  |  |  |
| FTES (Resident Stud         | ent Only)            |          |                     |                  |  |           |               |            |           |  |  |  |  |  |  |  |
| 2022SU                      |                      | 1,131.35 | 528.76              | 1,660.11         | 68.07                                      | 147.68    | 83.85         | 68.46      | 9.85      |  |  |  |  |  |  |  |
| 2021SU                      |                      | 997.37   | 485.74              | 1,483.11         | 157.43                                     | N/A       | N/A           | 157.43     | 8.53      |  |  |  |  |  |  |  |
| Percent Change (202         | 2SU / 2021SU)        | 113.44%  | 108.85%             | 111.93%          | 43.24%                                     | N/A       | N/A           | 43.49%     | 115.47%   |  |  |  |  |  |  |  |
| FTES / FTEF (All Stud       | dents)               |          |                     |                  |  |           |               |            |           |  |  |  |  |  |  |  |
| 2022SU                      |                      | 13.50    | 13.46               | 26.96            | N/A  | N/A       | N/A           | N/A        | N/A       |  |  |  |  |  |  |  |
| 2021SU                      |                      | 13.66    | 13.09               | 26.75            | N/A  | N/A       | N/A           | N/A        | N/A       |  |  |  |  |  |  |  |
| Percent Change (202         | 2SU / 2021SU)        | 98.80%   | 102.85%             | 100.78%          | N/A  | N/A       | N/A           | N/A        | N/A       |  |  |  |  |  |  |  |
| <b>Enrollment (Seat Co</b>  | unt)                 |          |                     |                  |  |           |               |            |           |  |  |  |  |  |  |  |
| 2022SU                      |                      | 10,807   | 4,546               | 15,353           | 1,648                                      | 1,308     | 715           | 116        | 75        |  |  |  |  |  |  |  |
| 2021SU                      |                      | 9,373    | 4,228               | 13,601           | 2,678                                      | 873       | 551           | 220        | 93        |  |  |  |  |  |  |  |
| Percent Change (202         | 2SU / 2021SU)        | 115.30%  | 107.52%             | 112.88%          | 61.54%                                     | 149.83%   | 129.76%       | 52.73%     | 80.65%    |  |  |  |  |  |  |  |
| <b>Section Count (Activ</b> | e Sections)          |          |                     |                  |  |           |               |            |           |  |  |  |  |  |  |  |
| 2022SU                      |                      | 559      | 177                 | 736              | 155  | N/A       | N/A           | 6          | 5         |  |  |  |  |  |  |  |
| 2021SU                      |                      | 542      | 160                 | 702              | 193  | N/A       | N/A           | 5          | 4         |  |  |  |  |  |  |  |
| Percent Change (202         | 2SU / 2021SU)        | 103.14%  | 110.63%             | 104.84%          | 80.31%                                     | N/A       | N/A           | 120.00%    | 125.00%   |  |  |  |  |  |  |  |
| Enrollment divided b        | y Section            |          |                     |                  |  |           |               |            |           |  |  |  |  |  |  |  |
| 2022SU                      |                      | 19.33    | 25.68               | 45.02            | 10.63                                      | N/A       | N/A           | 19.33      | 15.00     |  |  |  |  |  |  |  |
| 2021SU                      |                      | 17.29    | 26.43               | 43.72            | 13.88                                      | N/A       | N/A           | 44.00      | 23.25     |  |  |  |  |  |  |  |
| Percent Change (202         | 2SU / 2021SU)        | 111.79%  | 97.19%              | 102.97%          | 76.63%                                     | N/A       | N/A           | 43.94%     | 64.52%    |  |  |  |  |  |  |  |

### Rancho Santiago Community College District 2022FA College Credit Enrollment Comparison

| 2022FA College Credit Enrollment Comparison |                    |          |                    |         |           |                 |          |            |               |            |           |
|---|--------------------|----------|--------------------|---------|-----------|-----------------|----------|------------|---------------|------------|-----------|
| TERM  | START DATE         | E        | ND DATE            |         | CENS      | US DATE         |          | SNAF       | SHOT DATE     |            | DAYS      |
| CURRENT: 2022FA                             | Monday, August 22, | 2022 Si  | unday, December 1  | 1, 2022 | Tuesd     | ay, September 0 | 06, 2022 | Thurs      | day, July 21, | -32        |           |
| PREVIOUS: 2021FA                            | Monday, August 23, | 2021 S   | unday, December 1  | 2, 2021 | Tuesd     | ay, September 0 | 7, 2021  | Thurs      | day, July 22, | 2021       | -32       |
|   |                    | All S    | Students (no acade | emies)  |           | Academies       | Dua      | l Enro     | llment        | Positive A | ttendance |
| Headcount                                   |                    | SAC      | SCC                | TOTA    | <b>AL</b> | SAC             | SAC      |            | SCC           | SAC        | SCC       |
| 2022FA                                      |                    | 11,841   | 4,624              | 16,46   | 65        | 3,197           | 551      |            | 124           | 569        | 3         |
| 2021FA                                      |                    | 9,536    | 4,408              | 13,94   | 14        | 3,492           | 506      | 6          | 86            | 364        | 198       |
| Percent Change (2022F                       | A / 2021FA)        | 124.17%  | 104.90%            | 118.08  | 8%        | 91.55%          | 108.8    | 9%         | 144.19%       | 156.32%    | 1.52%     |
| FTES (Resident Student                      | Only)              |          |                    |         |           |                 |          |            |               |            |           |
| 2022FA                                      |                    | 2,998.44 | 1,700.97           | 4,699.  | .41       | 0.00            | 59.5     | 6          | 22.48         | 0.00       | 0.00      |
| 2021FA                                      |                    | 2,772.48 | 1,592.63           | 4,365.  | .11       | 0.00            | N/A      | ١          | N/A           | 0.00       | 0.00      |
| Percent Change (2022F                       | A / 2021FA)        | 108.15%  | 106.78%            | 107.60  | 6%        | 0.00%           | N/A      | \          | N/A           | 0.00%      | 0.00%     |
| FTES / FTEF (All Studen                     | its)               |          |                    |         |           |                 |          |            |               |            |           |
| 2022FA                                      |                    | 8.64     | 10.38              | 19.0    | 2         | N/A             | N/A      | ١          | N/A           | N/A        | N/A       |
| 2021FA                                      |                    | 7.83     | 9.73               | 17.5    | 6         | N/A             | N/A      | ١          | N/A           | N/A        | N/A       |
| Percent Change (2022F                       | A / 2021FA)        | 110.40%  | 106.67%            | 108.3   | 4%        | N/A             | N/A      | \          | N/A           | N/A        | N/A       |
| <b>Enrollment (Seat Count</b>               | )                  |          |                    |         |           |                 |          |            |               |            |           |
| 2022FA                                      |                    | 27,482   | 12,448             | 39,93   | 30        | 3,824           | 725      | 5          | 192           | 770        | 3         |
| 2021FA                                      |                    | 23,491   | 11,914             | 35,40   | )5        | 4,274           | 692      | 2          | 119           | 534        | 248       |
| Percent Change (2022F)                      | A / 2021FA)        | 116.99%  | 104.48%            | 112.78  | 8%        | 89.47%          | 104.7    | <b>7</b> % | 161.34%       | 144.19%    | 1.21%     |
| Section Count (Active S                     | ections)           |          |                    |         |           |                 |          |            |               |            |           |
| 2022FA                                      |                    | 1,844    | 768                | 2,61    | 2         | 108             | N/A      | \          | N/A           | 56         | 2         |
| 2021FA                                      |                    | 1,890    | 759                | 2,64    | 9         | 550             | N/A      | ١          | N/A           | 37         | 17        |
| Percent Change (2022F                       | A / 2021FA)        | 97.57%   | 101.19%            | 98.60   | %         | 19.64%          | N/A      | \          | N/A           | 151.35%    | 11.76%    |
| Enrollment divided by S                     | ection             |          |                    |         |           |                 |          |            |               |            |           |
| 2022FA                                      |                    | 14.90    | 16.21              | 31.1    | 1         | 35.41           | N/A      | \          | N/A           | 13.75      | 1.50      |
| 2021FA                                      |                    | 12.43    | 15.70              | 28.1    | 3         | 7.77            | N/A      | 1          | N/A           | 14.43      | 14.59     |
| Percent Change (2022F                       | A / 2021FA)        | 119.91%  | 103.26%            | 110.62  | 2%        | 455.64%         | N/A      |            | N/A           | 95.27%     | 10.28%    |

## DEMW Mtg - Action Items 7/21/22 pg. 5

From: Lamb, Jeffrey
To: Duenez, Patricia
Subject: Chart- DEMW

**Date:** Thursday, July 21, 2022 1:35:06 PM

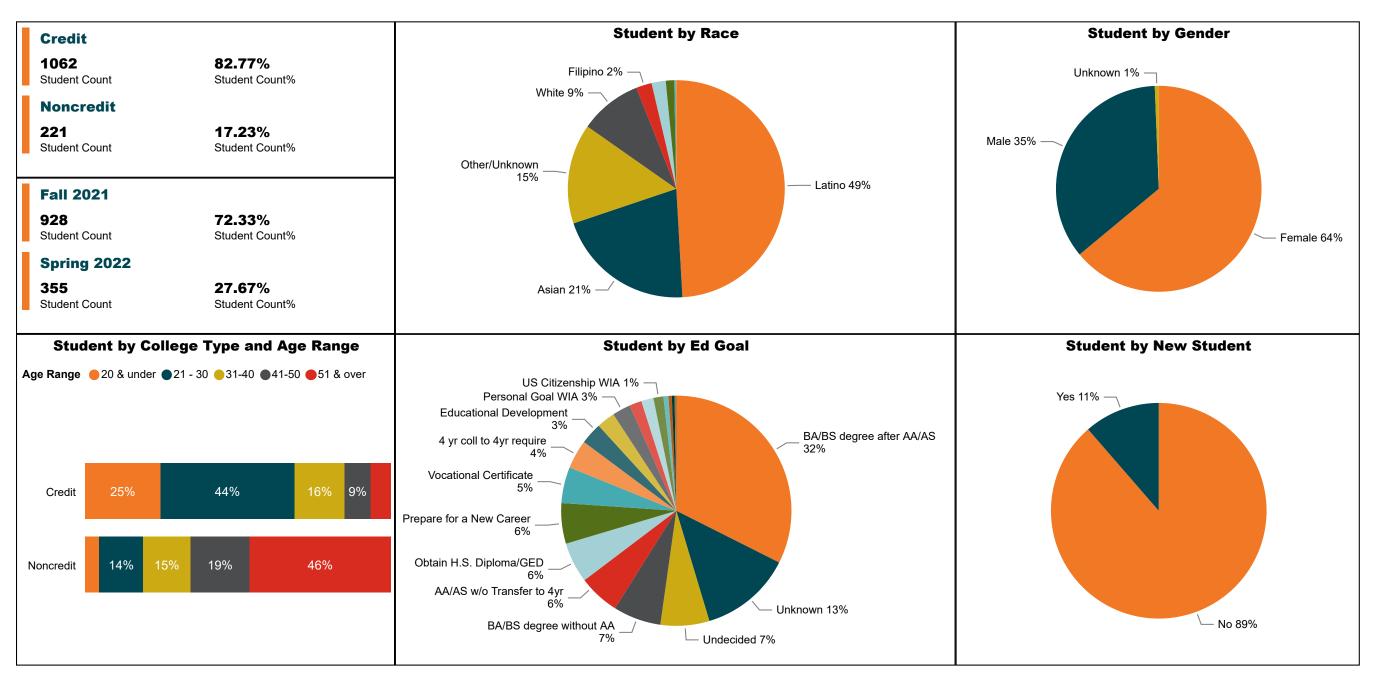
#### From today's meeting:

| Instruction                     | Data                 |               |
|---------------------------------|----------------------|---------------|
| Modality (Method of Instuction) | Count of Section No. | Sum of Field1 |
| Hybrid                          | 98                   | 45%           |
| On-Campus                       | 751                  | 68%           |
| Online                          | 588                  | 49%           |
| Online Live                     | 80                   | 43%           |
| Virtual Hybrid                  | 73                   | 54%           |
| Grand Total                     | 1590                 | 56%           |

Jeffrey N. Lamb, Ph.D. Vice President of Academic Affairs Santa Ana College



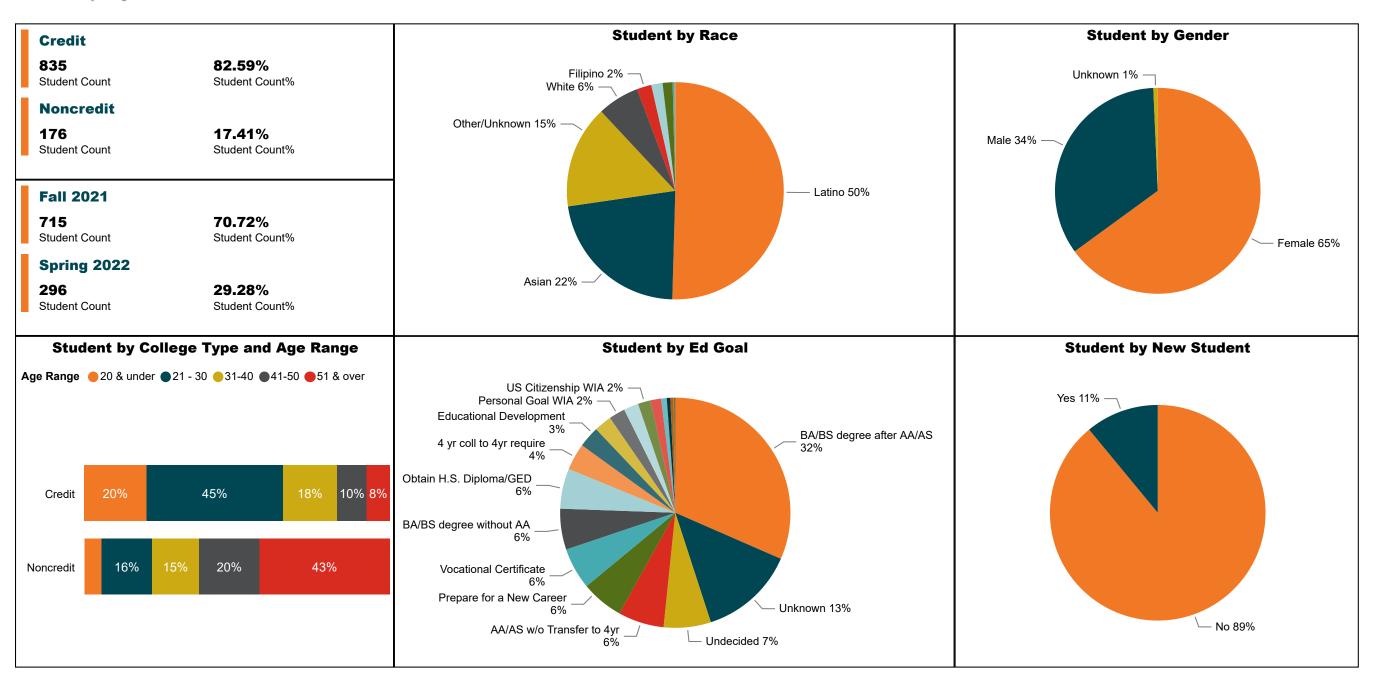
# Rancho Santiago Community College District Vaccinated Population Demographics



DEMW Mtg - Action Items 7/21/22 pg. 7

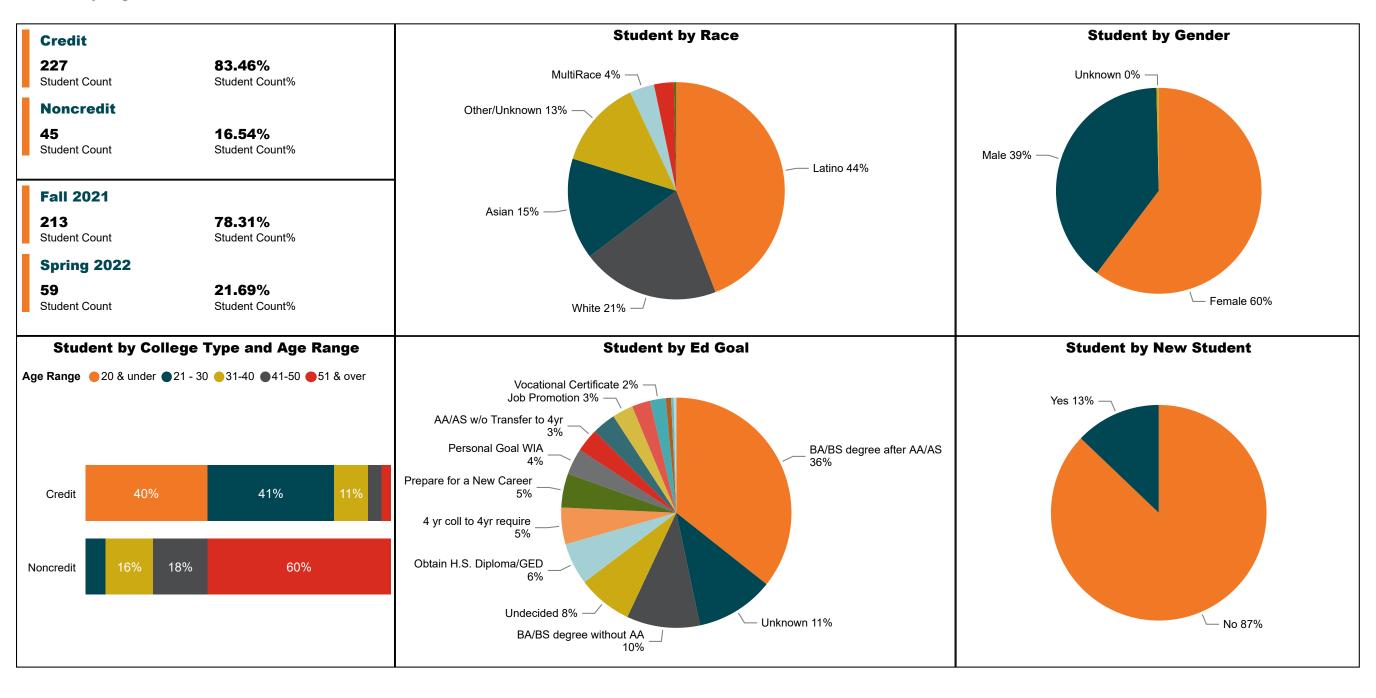


## Santa Ana College Vaccinated Population Demographics





## Santiago Canyon College Vaccinated Population Demographics



#### Rancho Santiago Community College District Comparison of Credit Enrollment and FTES by College, by Division Spring 2018 through Spring 2022

|         |   |             | Enrollment (Resident & Nonresident) |             |             |             |  |  | Census FTE (Resident) |             |             |             |             |  |                                 |
|---------|---|-------------|-------------------------------------|-------------|-------------|-------------|--|--|-----------------------|-------------|-------------|-------------|-------------|--|---------------------------------|
| College | Division                                  | Spring 2018 | Spring 2019                         | Spring 2020 | Spring 2021 | Spring 2022 | % Diff<br>Spring '18<br>vs Spring<br>'22 | % Diff<br>Spring '21<br>vs Spring<br>'22 | Spring 2018           | Spring 2019 | Spring 2020 | Spring 2021 | Spring 2022 | % Diff<br>Spring '18<br>vs Spring<br>'22 | % Diff Spring '21 vs Spring '22 |
|         | 1BUS: SAC Business Division               | 4,851       | 5,275                               | 5,359       | 4,845       | 4,655       | -4%                                      | -4%                                      | 474.23                | 512.78      | 521.32      | 473.93      | 455.80      | -4%                                      | -4%                             |
|         | 1CNSL: SAC Counseling Division            | 1,574       | 1,401                               | 1,471       | 1,102       | 1,098       | -30%                                     | 0%                                       | 148.05                | 129.99      | 135.17      | 99.12       | 97.97       | -34%                                     | -1%                             |
|         | 1FPA: SAC Fine & Performing Arts          | 5,968       | 6,344                               | 6,285       | 4,516       | 4,883       | -18%                                     | 8%                                       | 659.73                | 711.84      | 709.13      | 503.98      | 556.53      | -16%                                     | 10%                             |
| SAC     | 1HSS: SAC Humanities & Social Sciences    | 11,844      | 11,207                              | 11,630      | 9,945       | 8,924       | -25%                                     | -10%                                     | 1,419.04              | 1,337.48    | 1,369.44    | 1,153.27    | 1,033.57    | -27%                                     | -10%                            |
|         | 1HST: SAC Human Services & Technology     | 23,663      | 21,443                              | 15,650      | 15,242      | 16,354      | -31%                                     | 7%                                       | 2,076.48              | 2,003.93    | 1,602.59    | 1,558.85    | 1,764.79    | -15%                                     | 13%                             |
|         | 1KNHA: SAC Kinesiology, Health & Athletic | 1,997       | 2,037                               | 1,987       | 1,313       | 1,707       | -15%                                     | 30%                                      | 209.59                | 209.07      | 205.61      | 169.34      | 177.74      | -15%                                     | 5%                              |
|         | 1SMH: SAC Science, Math, & Health Scienc  | 10,816      | 10,600                              | 10,099      | 8,375       | 7,479       | -31%                                     | -11%                                     | 1,681.59              | 1,659.90    | 1,532.94    | 1,308.50    | 1,140.20    | -32%                                     | -13%                            |
|         | 2AHSS: SCC Arts, Humanities & Social Sci  | 10,887      | 11,157                              | 10,709      | 8,965       | 7,799       | -28%                                     | -13%                                     | 1,271.58              | 1,284.12    | 1,237.71    | 1,016.44    | 887.31      | -30%                                     | -13%                            |
| SCC     | 2BCTE: SCC Business & Career Technical Ed | 8,295       | 8,250                               | 9,101       | 10,275      | 10,408      | 25%                                      | 1%                                       | 803.80                | 772.96      | 825.73      | 826.65      | 862.74      | 7%                                       | 4%                              |
| 3CC     | 2CSS: SCC Counseling & Student Supp Svcs  | 523         | 514                                 | 390         | 253         | 290         | -45%                                     | 15%                                      | 51.35                 | 49.94       | 37.68       | 22.33       | 26.09       | -49%                                     | 17%                             |
|         | 2MS: SCC Mathematics & Sciences           | 7,418       | 6,986                               | 6,790       | 5,660       | 5,023       | -32%                                     | -11%                                     | 1,099.69              | 1,069.53    | 1,058.09    | 893.30      | 777.96      | -29%                                     | -13%                            |

Source: RSCCD Research Data Warehouse (RG0541 as of 7/14/22)

#### Santa Ana College Comparison of Credit Enrollment by Department Spring 2018 through Spring 2022

|            |  | Enrollment (Resident & Nonresident) |             |             |             |             |                                       |                                       |  |  |  |
|------------|--|-------------------------------------|-------------|-------------|-------------|-------------|---------------------------------------|---------------------------------------|--|--|--|
| College    | Dept   | Spring 2018                         | Spring 2019 | Spring 2020 | Spring 2021 | Spring 2022 | % Diff<br>Spring '18 vs<br>Spring '22 | % Diff<br>Spring '21 vs<br>Spring '22 |  |  |  |
| SAC        | 1DM Digital Media - SAC  |                                     |             |             |             | 654         | N/A                                   | N/A                                   |  |  |  |
| SAC        | 1HON Health Sciences Education                                     |                                     | 12          | 14          |             |             | N/A                                   | N/A                                   |  |  |  |
| SAC<br>SAC | 1KNAD Kinesiology Adapted Act-SAC<br>1ETHN Ethnic Studies - SAC    | 16<br>242                           | 16<br>142   | 14<br>204   | 130         | 348         | -100%<br>44%                          | N/A<br>168%                           |  |  |  |
| SAC        | 1DSL Diesel - SAC  | 130                                 | 64          | 102         | 44          | 107         | -18%                                  | 143%                                  |  |  |  |
| SAC        | 1THEA Theatre Arts - SAC   | 252                                 | 413         | 401         | 181         | 363         | 44%                                   | 101%                                  |  |  |  |
| SAC        | 1LIBR Library Technology - SAC                                     | 30                                  | 29          | 70          | 34          | 64          | 113%                                  | 88%                                   |  |  |  |
| SAC<br>SAC | 1KNE Kinesiology-Phys Educat - SAC<br>1MGMT Management - SAC       | 1378<br>26                          | 1410<br>21  | 1391<br>23  | 668<br>55   | 1143<br>80  | -17%<br>208%                          | 71%<br>45%                            |  |  |  |
| SAC        | 1AUTO Automotive Technology - SAC                                  | 212                                 | 234         | 316         | 212         | 307         | 45%                                   | 45%                                   |  |  |  |
| SAC        | 1LIS Library Info Studies - SAC                                    | 61                                  | 58          | 63          | 30          | 43          | -30%                                  | 43%                                   |  |  |  |
| SAC        | 1STDY Study Skills   | 196                                 | 137         | 196         | 149         | 198         | 1%                                    | 33%                                   |  |  |  |
| SAC<br>SAC | 1ITAL Italian - SAC  | 23                                  | 20<br>142   | 15<br>223   | 17<br>147   | 22<br>190   | -4%                                   | 29%                                   |  |  |  |
| SAC        | 1WELD Welding Technology - SAC<br>1NUTR Nutrition & Foods - SAC    | 226<br>256                          | 283         | 347         | 461         | 591         | -16%<br>131%                          | 29%<br>28%                            |  |  |  |
| SAC        | 1CJA Criminal Justice Acad - SAC                                   | 11314                               | 8666        | 4215        | 6139        | 7275        | -36%                                  | 19%                                   |  |  |  |
| SAC        | 1MUS Music - SAC   | 1093                                | 1141        | 1125        | 730         | 803         | -27%                                  | 10%                                   |  |  |  |
| SAC        | 1CHNS Chinese - SAC  | 23                                  | 40          | 29          | 26          | 28          | 22%                                   | 8%                                    |  |  |  |
| SAC<br>SAC | 1ERTH Earth Science - SAC<br>1ASL American Sign Language - SAC     | 354<br>418                          | 379<br>435  | 371<br>477  | 294<br>486  | 312<br>514  | -12%<br>23%                           | 6%<br>6%                              |  |  |  |
| SAC        | 1GEOG Geography and the Environment                                | 425                                 | 321         | 331         | 288         | 304         | -28%                                  | 6%                                    |  |  |  |
| SAC        | 1FIAC Fire Academy - SAC   | 6215                                | 6562        | 4826        | 3288        | 3468        | -44%                                  | 5%                                    |  |  |  |
| SAC        | 1NURS Nursing - SAC  | 941                                 | 987         | 744         | 575         | 606         | -36%                                  | 5%                                    |  |  |  |
| SAC<br>SAC | 1MDA Medical Assistant - SAC<br>1BADM Business Adminstration - SAC | 613<br>1378                         | 692<br>1389 | 690<br>757  | 797<br>534  | 833<br>557  | -60%                                  | 5%<br>4%                              |  |  |  |
| SAC        | 1BA Bus Appls & Technology - SAC                                   | 591                                 | 1001        | 1022        | 939         | 976         | 65%                                   | 4%                                    |  |  |  |
| SAC        | 1ANTH Anthropology - SAC   | 621                                 | 546         | 532         | 499         | 505         | -19%                                  | 1%                                    |  |  |  |
| SAC        | 1ENTR Entrepreneurship - SAC                                       | 102                                 | 98          | 183         | 104         | 105         | 3%                                    | 1%                                    |  |  |  |
| SAC<br>SAC | 1DNCE Dance - SAC<br>1CMST Communication Studies - SAC             | 387<br>1612                         | 386<br>1659 | 344<br>1673 | 137<br>1319 | 138<br>1325 | -64%<br>-18%                          | 1%<br>0%                              |  |  |  |
| SAC        | 1WMNS Womens Studies - SAC   | 45                                  | 60          | 59          | 94          | 94          | 109%                                  | 0%                                    |  |  |  |
| SAC        | 1KNHE Health Education - SAC                                       | 338                                 | 340         | 362         | 353         | 352         | 4%                                    | 0%                                    |  |  |  |
| SAC        | 1ENGL English - SAC  | 3260                                | 3213        | 3097        | 2448        | 2367        | -27%                                  | -3%                                   |  |  |  |
| SAC<br>SAC | 1FDM Fashion Design Merchandising 1CMPR Computer Science - SAC     | 227<br>725                          | 217<br>738  | 349<br>968  | 269<br>945  | 260<br>903  | 15%<br>25%                            | -3%<br>-4%                            |  |  |  |
| SAC        | 1CMSD Communications and Media Studi                               | 196                                 | 189         | 202         | 174         | 166         | -15%                                  | -5%                                   |  |  |  |
| SAC        | 1ENGR Engineering - SAC  | 381                                 | 337         | 309         | 342         | 326         | -14%                                  | -5%                                   |  |  |  |
| SAC        | 1CJ Criminal Justice - SAC   | 841                                 | 689         | 629         | 588         | 559         | -34%                                  | -5%                                   |  |  |  |
| SAC        | 1ECON Economics - SAC  | 488                                 | 444         | 590         | 469         | 445         | -9%                                   | -5%                                   |  |  |  |
| SAC<br>SAC | 1READ SAC Reading 1CNSI Counseling Instruction - SAC               | 283<br>1378                         | 133<br>1264 | 140<br>1275 | 113<br>953  | 107<br>900  | -62%<br>-35%                          | -5%<br>-6%                            |  |  |  |
| SAC        | 1ACCT Accounting - SAC   | 1000                                | 1093        | 1082        | 991         | 923         | -8%                                   | -7%                                   |  |  |  |
| SAC        | 10TA Occup Therapy Asst - SAC                                      | 384                                 | 444         | 406         | 404         | 373         | -3%                                   | -8%                                   |  |  |  |
| SAC        | 1ASTR Astronomy - SAC  | 311                                 | 356         | 424         | 331         | 296         | -5%                                   | -11%                                  |  |  |  |
| SAC<br>SAC | 1FIRE Fire Technology - SAC<br>1PHOT Photography - SAC             | 1357<br>263                         | 1521<br>257 | 1529<br>216 | 1397<br>174 | 1239<br>154 | -9%<br>-41%                           | -11%<br>-11%                          |  |  |  |
| SAC        | 1MATH Mathematics - SAC  | 4712                                | 4244        | 3960        | 2987        | 2636        | -44%                                  | -12%                                  |  |  |  |
| SAC        | 1SLPA Spch Lang Path Asst Prg - SAC                                | 217                                 | 167         | 204         | 208         | 182         | -16%                                  | -13%                                  |  |  |  |
| SAC        | 1PHAR Pharmacy Technology - SAC                                    | 347                                 | 342         | 315         | 285         | 247         | -29%                                  | -13%                                  |  |  |  |
| SAC<br>SAC | 1CDEV Child Development - SAC 1MNFG Manufacturing Technology -SAC  | 1431<br>506                         | 1575<br>537 | 1578<br>611 | 1379<br>421 | 1193<br>363 | -17%<br>-28%                          | -13%<br>-14%                          |  |  |  |
| SAC        | 1BIOL Biology - SAC  | 2559                                | 2567        | 2559        | 2168        | 1852        | -28%<br>-28%                          | -14%<br>-15%                          |  |  |  |
| SAC        | 1PARA Paralegal - SAC  | 522                                 | 483         | 891         | 834         | 712         | 36%                                   | -15%                                  |  |  |  |
| SAC        | 1ART Art - SAC   | 1667                                | 1850        | 1841        | 1379        | 1173        | -30%                                  | -15%                                  |  |  |  |
| SAC        | 1EMT Emergency Med Tech SAC<br>1PSYC Psychology - SAC              | 240                                 | 252         | 238         | 236         | 198         | -18%                                  | -16%                                  |  |  |  |
| SAC<br>SAC | 1PSYC Psychology - SAC<br>1PHYS Physics - SAC                      | 1091<br>173                         | 1171<br>180 | 1422<br>175 | 1202<br>195 | 1002<br>159 | -8%<br>-8%                            | -17%<br>-18%                          |  |  |  |
| SAC        | 1PHIL Philosophy - SAC   | 648                                 | 652         | 647         | 531         | 429         | -34%                                  | -19%                                  |  |  |  |
| SAC        | 1SOC Sociology - SAC   | 636                                 | 599         | 726         | 683         | 540         | -15%                                  | -21%                                  |  |  |  |
| SAC        | 1SPAN Spanish - SAC  | 622                                 | 561         | 581         | 569         | 449         | -28%                                  | -21%                                  |  |  |  |
| SAC<br>SAC | 1CHEM Chemistry - SAC<br>1POLT Political Science - SAC             | 743<br>910                          | 749<br>963  | 756<br>903  | 663<br>698  | 517<br>536  | -30%<br>-41%                          | -22%<br>-23%                          |  |  |  |
| SAC        | 1HIST History - SAC  | 1426                                | 1417        | 1427        | 1319        | 1008        | -29%                                  | -24%                                  |  |  |  |
| SAC        | 1FREN French - SAC   | 62                                  | 81          | 66          | 68          | 50          | -19%                                  | -26%                                  |  |  |  |
| SAC        | 1KNIA Kinesiology-Intercoll Ath-SAC                                | 265                                 | 271         | 220         | 292         | 212         | -20%                                  | -27%                                  |  |  |  |
| SAC        | 1MKTG Marketing - SAC  | 126                                 | 115         | 124         | 101         | 73          | -42%                                  | -28%                                  |  |  |  |
| SAC<br>SAC | 1JAPN Japanese - SAC<br>1VIET Vietnamese - SAC                     | 73<br>80                            | 53<br>68    | 59<br>80    | 87<br>76    | 58<br>48    | -21%<br>-40%                          | -33%<br>-37%                          |  |  |  |
| SAC        | 1GEOL Geology - SAC  | 170                                 | 182         | 168         | 129         | 70          | -59%                                  | -46%                                  |  |  |  |
| SAC        | 1EMLS Eng Multi Lang Stu - SAC                                     | 468                                 | 288         | 245         | 142         | 70          | -85%                                  | -51%                                  |  |  |  |
| SAC        | 1TELV Television/Video - SAC                                       | 407                                 | 362         | 350         | 358         |             | -100%                                 | -100%                                 |  |  |  |

#### Santa Ana College Comparison of Credit FTES (Census) by Department Spring 2018 through Spring 2022

|            |   | Census FTE (Resident) |                  |                  |                  |                  |                                   |                                       |  |  |  |
|------------|---|-----------------------|------------------|------------------|------------------|------------------|-----------------------------------|---------------------------------------|--|--|--|
| College    | Dept  | Spring 2018           | Spring 2019      | Spring 2020      | Spring 2021      | Spring 2022      | % Diff<br>Spring '18<br>vs Spring | % Diff<br>Spring '21 vs<br>Spring '22 |  |  |  |
| SAC        | 1DM Digital Media - SAC   |                       |                  |                  |                  | 90.59            | <b>'22</b><br>N/A                 | N/A                                   |  |  |  |
| SAC        | 1HON Health Sciences Education                                    | +                     | 1.58             | 2.52             |                  | 30.33            | N/A                               | N/A                                   |  |  |  |
| SAC        | 1KNAD Kinesiology Adapted Act-SAC                                 | 1.72                  | 1.72             | 1.4              |                  |                  | -100%                             | N/A                                   |  |  |  |
| SAC        | 1ETHN Ethnic Studies - SAC  | 25.02                 | 14.2             | 20.64            | 12.65            | 34.3             | 37%                               | 171%                                  |  |  |  |
| SAC        | 1THEA Theatre Arts - SAC  | 27.34                 | 58.31            | 54.36            | 20.14            | 47.46            | 74%                               | 136%                                  |  |  |  |
| SAC        | 1LIBR Library Technology - SAC                                    | 3.13                  | 3.1              | 6.42             | 3.4              | 7.65             | 144%                              | 125%                                  |  |  |  |
| SAC        | 1DSL Diesel - SAC   | 36.9                  | 17.69            | 25.45            | 12.31            | 23.97            | -35%                              | 95%                                   |  |  |  |
| SAC<br>SAC | 1KNE Kinesiology-Phys Educat - SAC                                | 130.04                | 134.25           | 129.26           | 59.5             | 107.52           | -17%<br>6%                        | 81%<br>59%                            |  |  |  |
| SAC        | 1STDY Study Skills  1CJA Criminal Justice Acad - SAC              | 15.89<br>621.94       | 11.68<br>572.3   | 13.5<br>211.57   | 10.61<br>265.65  | 16.89<br>421.26  | -32%                              | 59%                                   |  |  |  |
| SAC        | 1MGMT Management - SAC  | 2.8                   | 2.26             | 2.47             | 5.41             | 7.8              | 179%                              | 44%                                   |  |  |  |
| SAC        | 1AUTO Automotive Technology - SAC                                 | 45.07                 | 52.11            | 72.32            | 46.49            | 66.48            | 48%                               | 43%                                   |  |  |  |
| SAC        | 1WELD Welding Technology - SAC                                    | 46.75                 | 30.41            | 50.98            | 30.54            | 43.46            | -7%                               | 42%                                   |  |  |  |
| SAC        | 1LIS Library Info Studies - SAC                                   | 2.04                  | 1.75             | 1.95             | 1                | 1.4              | -31%                              | 40%                                   |  |  |  |
| SAC        | 1NUTR Nutrition & Foods - SAC                                     | 25.8                  | 29.98            | 36.07            | 45.04            | 61.4             | 138%                              | 36%                                   |  |  |  |
| SAC        | 1ITAL Italian - SAC   | 4.07                  | 3.54             | 2.66             | 2.83             | 3.5              | -14%                              | 24%                                   |  |  |  |
| SAC        | 1CHNS Chinese - SAC   | 2.65                  | 4.25             | 3.19             | 3.54             | 4.17             | 57%                               | 18%                                   |  |  |  |
| SAC        | 1DNCE Dance - SAC   | 41.03                 | 41.76            | 38.98            | 12.26            | 13.99            | -66%                              | 14%                                   |  |  |  |
| SAC        | 1FIAC Fire Academy - SAC  | 707.57<br>9.77        | 701.69<br>9.83   | 594.26<br>15.38  | 615.83<br>9.59   | 667.11           | -6%<br>6%                         | 8%<br>8%                              |  |  |  |
| SAC<br>SAC | 1ENTR Entrepreneurship - SAC  1ASL American Sign Language - SAC   | 9.77<br>56.5          | 9.83<br>58.02    | 15.38<br>63.79   | 9.59<br>60.73    | 10.31<br>64.4    | 14%                               | 6%                                    |  |  |  |
| SAC        | 1MDA Medical Assistant - SAC                                      | 57.1                  | 66.32            | 64.09            | 72.45            | 76.29            | 34%                               | 5%                                    |  |  |  |
| SAC        | 1BADM Business Adminstration - SAC                                | 119.94                | 122.54           | 62.02            | 49.88            | 52.5             | -56%                              | 5%                                    |  |  |  |
| SAC        | 1NURS Nursing - SAC   | 127.24                | 128.5            | 134.8            | 118.27           | 122.91           | -3%                               | 4%                                    |  |  |  |
| SAC        | 1GEOG Geography and the Environment                               | 43.25                 | 32.01            | 33.26            | 28.49            | 29.2             | -32%                              | 2%                                    |  |  |  |
| SAC        | 1CMST Communication Studies - SAC                                 | 163.79                | 167.28           | 171              | 128.82           | 131.48           | -20%                              | 2%                                    |  |  |  |
| SAC        | 1ANTH Anthropology - SAC  | 65.15                 | 56.27            | 53.95            | 50.76            | 51.74            | -21%                              | 2%                                    |  |  |  |
| SAC        | 1CMSD Communications and Media Studi                              | 24.22                 | 21.54            | 25.15            | 18.73            | 18.97            | -22%                              | 1%                                    |  |  |  |
| SAC        | 1MKTG Marketing - SAC   | 8.64                  | 8.02             | 8                | 6.46             | 6.5              | -25%                              | 1%                                    |  |  |  |
| SAC        | 1ERTH Earth Science - SAC   | 40.45                 | 46.82            | 44.33            | 36.53            | 36.52            | -10%                              | 0%                                    |  |  |  |
| SAC        | 1FDM Fashion Design Merchandising                                 | 28.31                 | 26.46            | 41.9             | 33.84            | 33.77            | 19%                               | 0%                                    |  |  |  |
| SAC        | 1BA Bus Appls & Technology - SAC                                  | 44.66                 | 81.01            | 78.34            | 73.43            | 73.04            | 64%<br>0%                         | -1%<br>-1%                            |  |  |  |
| SAC<br>SAC | 1ACCT Accounting - SAC<br>1ENGL English - SAC                     | 106.25<br>445.65      | 116.16<br>436.48 | 117.35<br>406.86 | 108.17<br>314.82 | 106.64<br>310.09 | -30%                              | -1%                                   |  |  |  |
| SAC        | 1WMNS Womens Studies - SAC  | 4.73                  | 6.35             | 6.34             | 9.35             | 9.2              | 95%                               | -2%                                   |  |  |  |
| SAC        | 1MUS Music - SAC  | 102.76                | 99.42            | 108.51           | 79.38            | 77.78            | -24%                              | -2%                                   |  |  |  |
| SAC        | 10TA Occup Therapy Asst - SAC                                     | 78.05                 | 82.57            | 77.88            | 76.64            | 74.84            | -4%                               | -2%                                   |  |  |  |
| SAC        | 1KNHE Health Education - SAC                                      | 30.74                 | 29.85            | 32.94            | 32.87            | 31.65            | 3%                                | -4%                                   |  |  |  |
| SAC        | 1READ SAC Reading   | 26.89                 | 12.7             | 14.22            | 10.99            | 10.5             | -61%                              | -4%                                   |  |  |  |
| SAC        | 1CMPR Computer Science - SAC                                      | 75.94                 | 80.35            | 105.7            | 99.24            | 94.45            | 24%                               | -5%                                   |  |  |  |
| SAC        | 1ECON Economics - SAC   | 47.46                 | 42.71            | 56.84            | 45.18            | 42.64            | -10%                              | -6%                                   |  |  |  |
| SAC        | 1MATH Mathematics - SAC   | 735.04                | 661.11           | 509.51           | 386.43           | 363.26           | -51%                              | -6%                                   |  |  |  |
| SAC<br>SAC | 1CJ Criminal Justice - SAC<br>1SLPA Spch Lang Path Asst Prg - SAC | 89.37<br>19.08        | 73.66<br>17.08   | 67.31<br>21.7    | 62.79<br>20.98   | 58.49<br>19.31   | -35%<br>1%                        | -7%<br>-8%                            |  |  |  |
| SAC        | 1CNSI Counseling Instruction - SAC                                | 132.16                | 118.31           | 121.67           | 88.51            | 81.08            | -39%                              | -8%                                   |  |  |  |
| SAC        | 1CDEV Child Development - SAC                                     | 149.2                 | 160.77           | 163.12           | 135.32           | 118.64           | -20%                              | -12%                                  |  |  |  |
| SAC        | 1ASTR Astronomy - SAC   | 31.77                 | 37.08            | 43.7             | 32.8             | 28.57            | -10%                              | -13%                                  |  |  |  |
| SAC        | 1FIRE Fire Technology - SAC                                       | 132.48                | 146.72           | 149.07           | 131.82           | 113.76           | -14%                              | -14%                                  |  |  |  |
| SAC        | 1ENGR Engineering - SAC   | 52.57                 | 44.17            | 39.6             | 38.84            | 33.39            | -36%                              | -14%                                  |  |  |  |
| SAC        | 1PARA Paralegal - SAC   | 53.66                 | 48.44            | 92.46            | 82.91            | 71.17            | 33%                               | -14%                                  |  |  |  |
| SAC        | 1PHOT Photography - SAC   | 34.38                 | 33.12            | 29.29            | 22.92            | 19.59            | -43%                              | -15%                                  |  |  |  |
| SAC        | 1EMT Emergency Med Tech SAC                                       | 55.15                 | 57.97            | 63.34            | 52.46            | 44.22            | -20%                              | -16%                                  |  |  |  |
| SAC        | 1PSYC Psychology - SAC  | 119.85                | 129.47           | 160.75           | 132.96           | 111.58           | -7%                               | -16%                                  |  |  |  |
| SAC        | 1MNFG Manufacturing Technology -SAC                               | 61.19                 | 61.24            | 66.76            | 52.76            | 43.55            | -29%                              | -17%                                  |  |  |  |
| SAC<br>SAC | 1PHIL Philosophy - SAC<br>1ART Art - SAC                          | 76.17<br>215.2        | 77.3<br>242.65   | 77.44<br>233.8   | 60.7<br>180.57   | 49.63<br>147.62  | -35%<br>-31%                      | -18%<br>-18%                          |  |  |  |
| SAC        | 1PHYS Physics - SAC   | 33.36                 | 35.49            | 35.05            | 39.14            | 31               | -7%                               | -18%                                  |  |  |  |
| SAC        | 1BIOL Biology - SAC   | 408.27                | 424.53           | 437.18           | 395.82           | 310.51           | -24%                              | -21%                                  |  |  |  |
| SAC        | 1SOC Sociology - SAC  | 66.74                 | 61.82            | 75.53            | 70               | 54.26            | -19%                              | -22%                                  |  |  |  |
| SAC        | 1HIST History - SAC   | 147.13                | 146.58           | 146.19           | 132.22           | 101.48           | -31%                              | -23%                                  |  |  |  |
| SAC        | 1POLT Political Science - SAC                                     | 93.12                 | 98.26            | 89.48            | 70.64            | 53.82            | -42%                              | -24%                                  |  |  |  |
| SAC        | 1SPAN Spanish - SAC   | 103.17                | 89.72            | 97.69            | 93.95            | 70.66            | -32%                              | -25%                                  |  |  |  |
| SAC        | 1CHEM Chemistry - SAC   | 176.39                | 180.26           | 180.56           | 160.06           | 119.89           | -32%                              | -25%                                  |  |  |  |
| SAC        | 1VIET Vietnamese - SAC  | 12.04                 | 10.27            | 12.58            | 11.68            | 7.79             | -35%                              | -33%                                  |  |  |  |
| SAC        | 1FREN French - SAC  | 10.62                 | 13.18            | 10.59            | 11.45            | 7.52             | -29%                              | -34%                                  |  |  |  |
| SAC        | 1PHAR Pharmacy Technology - SAC                                   | 34.77                 | 31.25            | 24.2             | 28.84            | 18.75            | -46%                              | -35%                                  |  |  |  |
| SAC<br>SAC | 1JAPN Japanese - SAC<br>1KNIA Kinesiology-Intercoll Ath-SAC       | 11.68<br>47.09        | 8.15<br>43.25    | 9.38<br>42.01    | 14.41<br>76.97   | 9.34<br>38.57    | -20%<br>-18%                      | -35%<br>-50%                          |  |  |  |
| JAC        |   |                       |                  |                  | 15.92            |                  |                                   |                                       |  |  |  |
|            | 1FMLS Eng Multi Lang Stu - SAC                                    | 5/15                  |                  |                  |                  |                  |                                   |                                       |  |  |  |
| SAC<br>SAC | 1EMLS Eng Multi Lang Stu - SAC<br>1GEOL Geology - SAC             | 57.15<br>16.82        | 36.2<br>20.24    | 28.06<br>17.86   | 14.54            | 7.75<br>7.03     | -86%<br>-58%                      | -51%<br>-52%                          |  |  |  |

#### Santiago Canyon College Comparison of Credit Enrollment by Department Spring 2018 through Spring 2022

|            |   | Enrollment (Resident & Nonresident) |             |             |             |             |  |  |  |  |  |
|------------|---|-------------------------------------|-------------|-------------|-------------|-------------|--|--|--|--|--|
| College    | Dept  | Spring 2018                         | Spring 2019 | Spring 2020 | Spring 2021 | Spring 2022 | % Diff<br>Spring '18<br>vs Spring<br>'22 | % Diff<br>Spring '21<br>vs Spring<br>'22 |  |  |  |
| SCC        | 2ENGR Engineering - SCC                               | 11                                  | 18          | 15          |             | 14          | 27%                                      | N/A                                      |  |  |  |
| SCC        | 2ITAL Italian - SCC                                   | 17                                  |             | 11          |             |             | -100%                                    | N/A                                      |  |  |  |
| SCC        | 2WMNS Womens Studies - SCC                            | 122                                 |             |             |             |             | -100%                                    | N/A                                      |  |  |  |
| SCC        | 2TELV Television/Video Comm - SCC                     | 193                                 | 204         |             |             |             | -100%                                    | N/A                                      |  |  |  |
| SCC        | 2CIS Computer Info Systems - SCC                      | 56                                  | 102         | 83          | 33          | 101         | 80%                                      | 206%                                     |  |  |  |
| SCC<br>SCC | 2GEM Gemology - SCC                                   | 27<br>443                           | 13<br>618   | 52<br>441   | 10<br>270   | 19<br>464   | -30%<br>5%                               | 90%<br>72%                               |  |  |  |
| SCC        | 2APEL Appr: Electrician - SCC 2COSM Cosmetology - SCC | 105                                 | 99          | 121         | 76          | 119         | 13%                                      | 57%                                      |  |  |  |
| SCC        | 2PBLC Public Works - SCC                              | 90                                  | 217         | 132         | 156         | 239         | 166%                                     | 53%                                      |  |  |  |
| SCC        | 2APCS Appr: Cosmetology - SCC                         | 24                                  | 16          | 13          | 7           | 10          | -58%                                     | 43%                                      |  |  |  |
| SCC        | 2ETHN Ethnic Studies - SCC                            | 47                                  | 69          | 62          | 83          | 117         | 149%                                     | 41%                                      |  |  |  |
| SCC        | 2SURV Survey/Mapping Sciences - SCC                   | 76                                  | 105         | 101         | 84          | 118         | 55%                                      | 40%                                      |  |  |  |
| SCC        | 2BUS Business - SCC                                   | 574                                 | 501         | 618         | 407         | 533         | -7%                                      | 31%                                      |  |  |  |
| SCC        | 2CNSL Counseling - SCC                                | 427                                 | 376         | 390         | 253         | 290         | -32%                                     | 15%                                      |  |  |  |
| SCC        | 2CMPR Computer Science - SCC                          | 419                                 | 344         | 331         | 263         | 300         | -28%                                     | 14%                                      |  |  |  |
| SCC        | 2APSV Appr: Surveying - SCC                           | 242                                 | 217         | 278         | 220         | 247         | 2%                                       | 12%                                      |  |  |  |
| SCC        | 2CINE Cinema Studies - SCC                            |                                     |             | 184         | 244         | 271         | N/A                                      | 11%                                      |  |  |  |
| SCC        | 2APOE Appr: Operating Engin - SCC                     | 503                                 | 506         | 553         | 478         | 521         | 4%                                       | 9%                                       |  |  |  |
| SCC        | 2NUTR Nutrition & Food - SCC                          | 165                                 | 171         | 170         | 138         | 144         | -13%                                     | 4%                                       |  |  |  |
| SCC<br>SCC | 2THEA Theatre Arts - SCC  2RE Real Estate - SCC       | 134<br>193                          | 135<br>223  | 78<br>288   | 69<br>352   | 71<br>362   | -47%<br>88%                              | 3%<br>3%                                 |  |  |  |
| SCC        | 2ERTH Earth Sciences - Scc                            | 281                                 | 245         | 271         | 244         | 242         | -14%                                     | -1%                                      |  |  |  |
| SCC        | 2APCA Appr: Carpentry - SCC                           | 3440                                | 2761        | 3108        | 4626        | 4528        | 32%                                      | -2%                                      |  |  |  |
| SCC        | 2APPL Appr: Power Lineman - SCC                       | 345                                 | 476         | 809         | 1143        | 1106        | 221%                                     | -3%                                      |  |  |  |
| SCC        | 2COMM Communication - SCC                             | 1134                                | 1066        | 1171        | 814         | 786         | -31%                                     | -3%                                      |  |  |  |
| SCC        | 2SPAN Spanish - SCC                                   | 218                                 | 214         | 170         | 254         | 244         | 12%                                      | -4%                                      |  |  |  |
| SCC        | 2POLT Political Science - SCC                         | 816                                 | 792         | 823         | 587         | 559         | -31%                                     | -5%                                      |  |  |  |
| SCC        | 2KNHE Kinesiology-Health Ed - SCC                     | 288                                 | 291         | 291         | 231         | 216         | -25%                                     | -6%                                      |  |  |  |
| SCC        | 2ASTR Astronomy - SCC                                 | 372                                 | 331         | 346         | 267         | 246         | -34%                                     | -8%                                      |  |  |  |
| SCC        | 2ENGL English - SCC                                   | 2139                                | 1980        | 1705        | 1588        | 1447        | -32%                                     | -9%                                      |  |  |  |
| SCC        | 2MATH Math - SCC                                      | 3378                                | 2946        | 2399        | 1849        | 1676        | -50%                                     | -9%                                      |  |  |  |
| SCC        | 2CDEV Child Development - SCC                         | 368                                 | 391         | 590         | 441         | 399         | 8%                                       | -10%                                     |  |  |  |
| SCC        | 2ART Art - SCC  | 486                                 | 527         | 524         | 480         | 434         | -11%                                     | -10%                                     |  |  |  |
| SCC<br>SCC | 2MUS Music - SCC 2IDS Interdisciplinry Studies- SCC   | 634<br>32                           | 721<br>56   | 663<br>62   | 416<br>31   | 376<br>28   | -41%<br>-13%                             | -10%<br>-10%                             |  |  |  |
| SCC        | 2GEOG Geography and the Environment                   | 272                                 | 341         | 363         | 382         | 339         | 25%                                      | -10%                                     |  |  |  |
| SCC        | 2KNPE Kinesiology-Physical Ed - SCC                   | 449                                 | 518         | 503         | 257         | 228         | -49%                                     | -11%                                     |  |  |  |
| SCC        | 2BIOL Biology - SCC                                   | 1491                                | 1446        | 1400        | 1249        | 1103        | -26%                                     | -12%                                     |  |  |  |
| SCC        | 2PHIL Philosophy - SCC                                | 587                                 | 630         | 548         | 414         | 362         | -38%                                     | -13%                                     |  |  |  |
| SCC        | 2WATR Water Utility Science - SCC                     | 522                                 | 671         | 572         | 590         | 508         | -3%                                      | -14%                                     |  |  |  |
| SCC        | 2SOC Sociology - SCC                                  | 579                                 | 538         | 644         | 536         | 460         | -21%                                     | -14%                                     |  |  |  |
| SCC        | 2APMM Appr: Maint Mechanic - SCC                      | 45                                  | 26          | 42          | 28          | 24          | -47%                                     | -14%                                     |  |  |  |
| SCC        | 2ACCT Accounting - SCC                                | 353                                 | 361         | 346         | 310         | 262         | -26%                                     | -15%                                     |  |  |  |
| SCC        | 2CHEM Chemistry - SCC                                 | 582                                 | 552         | 605         | 599         | 505         | -13%                                     | -16%                                     |  |  |  |
| SCC        | 2READ Reading - SCC                                   | 82                                  | 163         | 271         | 261         | 220         | 168%                                     | -16%                                     |  |  |  |
| SCC        | 2ASL American Sign Language - SCC                     | 212                                 | 257         | 273         | 228         | 189         | -11%                                     | -17%                                     |  |  |  |
| SCC        | 2PSYC Psychology - SCC<br>2DNCE Dance - SCC           | 1221                                | 1376        | 1464        | 1265        | 1047        | -14%                                     | -17%<br>10%                              |  |  |  |
| SCC<br>SCC | 2DNCE Dance - SCC<br>2ANTH Anthropology - SCC         | 47<br>404                           | 45<br>421   | 89<br>381   | 58<br>395   | 47<br>316   | 0%<br>-22%                               | -19%<br>-20%                             |  |  |  |
| SCC        | 2MKTG Marketing - SCC                                 | 100                                 | 123         | 139         | 395<br>147  | 117         | 17%                                      | -20%                                     |  |  |  |
| SCC        | 2ECON Economics - SCC                                 | 411                                 | 386         | 382         | 343         | 271         | -34%                                     | -21%                                     |  |  |  |
| SCC        | 2CJ Criminal Justice - SCC                            | 102                                 | 100         | 110         | 62          | 47          | -54%                                     | -24%                                     |  |  |  |
| SCC        | 2HIST History - SCC                                   | 1214                                | 1232        | 1212        | 991         | 747         | -38%                                     | -25%                                     |  |  |  |
| SCC        | 2KNIA Kinesiology-Intercol Ath-SCC                    | 127                                 | 162         | 130         | 135         | 95          | -25%                                     | -30%                                     |  |  |  |
| SCC        | 2PHYS Physics - SCC                                   | 274                                 | 306         | 297         | 309         | 215         | -22%                                     | -30%                                     |  |  |  |
| SCC        | 2GSWS Gender Sexuality Women Studies                  |                                     | 108         | 103         | 107         | 69          | N/A                                      | -36%                                     |  |  |  |
| SCC        | 2EDUC Education - SCC                                 | 96                                  | 138         | 109         | 198         | 113         | 18%                                      | -43%                                     |  |  |  |
| SCC        | 2ACE American College English-SCC                     | 63                                  | 79          | 55          | 23          | 9           | -86%                                     | -61%                                     |  |  |  |
| SCC        | 2MGMT Management - SCC                                | 14                                  | 111         | 16          | 76          |             | -100%                                    | -100%                                    |  |  |  |
| SCC        | 2FREN French - SCC                                    | 16                                  | 21          | 18          | 22          | 1           | -100%                                    | -100%                                    |  |  |  |

#### Santiago Canyon College Comparison of Credit FTES (Census) by Department Spring 2018 through Spring 2022

|            |  | Census FTE (Resident) |             |             |             |             |                             |                             |  |  |  |
|------------|--|-----------------------|-------------|-------------|-------------|-------------|-----------------------------|-----------------------------|--|--|--|
| College    | Dept   | Spring 2018           | Spring 2019 | Spring 2020 | Spring 2021 | Spring 2022 | % Diff Spring '18 vs Spring | % Diff Spring '21 vs Spring |  |  |  |
| scc        | 2ENGR Engineering SCC                          | 1.18                  | 1.04        | 1 51        |             | 1.4         | <b>'22</b><br>19%           | <b>'22</b><br>N/A           |  |  |  |
| SCC<br>SCC | 2ENGR Engineering - SCC<br>2ITAL Italian - SCC | 3.55                  | 1.94        | 1.51<br>2.3 |             | 1.4         | -100%                       | N/A<br>N/A                  |  |  |  |
| SCC        | 2ELCT Electrician - SCC                        | 8.26                  | 8.63        | 2.5         |             |             | -100%                       | N/A<br>N/A                  |  |  |  |
| SCC        | 2WMNS Womens Studies - SCC                     | 12.68                 | 6.03        |             |             |             | -100%                       | N/A<br>N/A                  |  |  |  |
| SCC        | 2TELV Television/Video Comm - SCC              | 19.56                 | 20.42       |             |             |             | -100%                       | N/A                         |  |  |  |
| SCC        | 2CIS Computer Info Systems - SCC               | 5.5                   | 8.9         | 8.14        | 3.3         | 10.17       | 85%                         | 208%                        |  |  |  |
| SCC        | 2APCS Appr: Cosmetology - SCC                  | 2.06                  | 0.66        | 0.41        | 0.37        | 0.8         | -61%                        | 116%                        |  |  |  |
| SCC        | 2GEM Gemology - SCC                            | 2.00                  | 2.8         | 6.63        | 1.04        | 1.96        | N/A                         | 88%                         |  |  |  |
| SCC        | 2COSM Cosmetology - SCC                        | 60.52                 | 45.07       | 42.84       | 24.59       | 44.32       | -27%                        | 80%                         |  |  |  |
| SCC        | 2PBLC Public Works - SCC                       | 8.71                  | 18.27       | 13          | 13.77       | 21.05       | 142%                        | 53%                         |  |  |  |
| SCC        | 2APEL Appr: Electrician - SCC                  | 65.84                 | 78.87       | 68.59       | 42.02       | 63.87       | -3%                         | 52%                         |  |  |  |
| SCC        | 2SURV Survey/Mapping Sciences - SCC            | 8.83                  | 17.09       | 10.34       | 11.04       | 16.48       | 87%                         | 49%                         |  |  |  |
| SCC        | 2ETHN Ethnic Studies - SCC                     | 5.06                  | 6.92        | 6.28        | 8.83        | 11.5        | 127%                        | 30%                         |  |  |  |
| SCC        | 2BUS Business - SCC                            | 56.04                 | 47.52       | 61.47       | 39.86       | 50.93       | -9%                         | 28%                         |  |  |  |
| SCC        | 2CNSL Counseling - SCC                         | 42.63                 | 38.31       | 37.68       | 22.33       | 26.09       | -39%                        | 17%                         |  |  |  |
| SCC        | 2CMPR Computer Science - SCC                   | 45.29                 | 39.71       | 37.21       | 31.12       | 35.83       | -21%                        | 15%                         |  |  |  |
| SCC        | 2CINE Cinema Studies - SCC                     | .5.25                 |             | 16.7        | 23.5        | 26.73       | N/A                         | 14%                         |  |  |  |
| SCC        | 2THEA Theatre Arts - SCC                       | 15.31                 | 14.4        | 9.78        | 7.5         | 8.36        | -45%                        | 11%                         |  |  |  |
| SCC        | 2APOE Appr: Operating Engin - SCC              | 67.2                  | 66.83       | 70.61       | 57.92       | 62.5        | -7%                         | 8%                          |  |  |  |
| SCC        | 2NUTR Nutrition & Food - SCC                   | 17.03                 | 17.04       | 17.12       | 13.6        | 13.89       | -18%                        | 2%                          |  |  |  |
| SCC        | 2RE Real Estate - SCC                          | 19.11                 | 22.11       | 28.43       | 34.32       | 35.03       | 83%                         | 2%                          |  |  |  |
| SCC        | 2APSV Appr: Surveying - SCC                    | 22.53                 | 18.91       | 25.61       | 23.13       | 22.62       | 0%                          | -2%                         |  |  |  |
| SCC        | 2APCA Appr: Carpentry - SCC                    | 233.19                | 162.03      | 182.27      | 296.75      | 286.39      | 23%                         | -3%                         |  |  |  |
| SCC        | 2WATR Water Utility Science - SCC              | 45.74                 | 57.67       | 52.23       | 47          | 44.98       | -2%                         | -4%                         |  |  |  |
| SCC        | 2COMM Communication - SCC                      | 119.45                | 110.65      | 119.68      | 84.06       | 79.93       | -33%                        | -5%                         |  |  |  |
| SCC        | 2BIOL Biology - SCC                            | 251.75                | 256.77      | 249.29      | 214.69      | 203.61      | -19%                        | -5%                         |  |  |  |
| SCC        | 2APPL Appr: Power Lineman - SCC                | 24.2                  | 33.03       | 54.16       | 44.73       | 42.24       | 75%                         | -6%                         |  |  |  |
| SCC        | 2KNHE Kinesiology-Health Ed - SCC              | 29.65                 | 29.84       | 29.47       | 23.15       | 21.81       | -26%                        | -6%                         |  |  |  |
| SCC        | 2POLT Political Science - SCC                  | 82.2                  | 81.29       | 83.27       | 59.55       | 55.95       | -32%                        | -6%                         |  |  |  |
| SCC        | 2ART Art - SCC                                 | 64.05                 | 75.09       | 76.43       | 64.87       | 60.71       | -5%                         | -6%                         |  |  |  |
| SCC        | 2ENGL English - SCC                            | 304.46                | 274.99      | 250.62      | 217.92      | 200.06      | -34%                        | -8%                         |  |  |  |
| SCC        | 2ASL American Sign Language - SCC              | 35.6                  | 43.49       | 47.1        | 33.16       | 30.34       | -15%                        | -9%                         |  |  |  |
| SCC        | 2ASTR Astronomy - SCC                          | 39.26                 | 35.17       | 36.67       | 27.63       | 25.23       | -36%                        | -9%                         |  |  |  |
| SCC        | 2MATH Math - SCC                               | 444.42                | 399.59      | 348.52      | 258.75      | 235.03      | -47%                        | -9%                         |  |  |  |
| SCC        | 2GEOG Geography and the Environment            | 28.86                 | 35.46       | 37.78       | 35.1        | 31.27       | 8%                          | -11%                        |  |  |  |
| SCC        | 2SPAN Spanish - SCC                            | 42.12                 | 41.06       | 32.01       | 48.33       | 42.93       | 2%                          | -11%                        |  |  |  |
| SCC        | 2MUS Music - SCC                               | 62.91                 | 72.34       | 63.94       | 39.98       | 35.43       | -44%                        | -11%                        |  |  |  |
| SCC        | 2CDEV Child Development - SCC                  | 36.9                  | 38.97       | 57.84       | 43.6        | 38.5        | 4%                          | -12%                        |  |  |  |
| SCC        | 2IDS Interdisciplinry Studies- SCC             | 3.44                  | 5.6         | 6.36        | 3           | 2.6         | -24%                        | -13%                        |  |  |  |
| SCC        | 2SOC Sociology - SCC                           | 58.81                 | 55.11       | 64.75       | 51.9        | 44.96       | -24%                        | -13%                        |  |  |  |
| SCC        | 2CHEM Chemistry - SCC                          | 160.74                | 155.98      | 170.01      | 168.17      | 142.38      | -11%                        | -15%                        |  |  |  |
| SCC        | 2PHIL Philosophy - SCC                         | 69.52                 | 71.9        | 63.3        | 47.82       | 40.41       | -42%                        | -15%                        |  |  |  |
| SCC        | 2APMM Appr: Maint Mechanic - SCC               | 6.56                  | 4.43        | 5.64        | 2.43        | 2.04        | -69%                        | -16%                        |  |  |  |
| SCC        | 2PSYC Psychology - SCC                         | 136.14                | 149.67      | 163.65      | 136.41      | 114.04      | -16%                        | -16%                        |  |  |  |
| SCC        | 2ECON Economics - SCC                          | 40.83                 | 38.74       | 37.75       | 34.41       | 27.93       | -32%                        | -19%                        |  |  |  |
| SCC        | 2READ Reading - SCC                            | 8.03                  | 14.29       | 22.35       | 21.43       | 17.3        | 115%                        | -19%                        |  |  |  |
| SCC        | 2ANTH Anthropology - SCC                       | 42.15                 | 43.01       | 38.42       | 37.35       | 29.9        | -29%                        | -20%                        |  |  |  |
| SCC        | 2MKTG Marketing - SCC                          | 9.1                   | 12          | 13.3        | 14.2        | 10.9        | 20%                         | -23%                        |  |  |  |
| SCC        | 2ACCT Accounting - SCC                         | 47.69                 | 46.95       | 45.51       | 38.75       | 29.69       | -38%                        | -23%                        |  |  |  |
| SCC        | 2ERTH Earth Sciences - Scc                     | 30.54                 | 31.62       | 32.31       | 32.07       | 24.5        | -20%                        | -24%                        |  |  |  |
| SCC        | 2HIST History - SCC                            | 123.63                | 126.48      | 123.96      | 98.45       | 74.05       | -40%                        | -25%                        |  |  |  |
| SCC        | 2DNCE Dance - SCC                              | 3.97                  | 4.93        | 8.13        | 5.4         | 3.71        | -7%                         | -31%                        |  |  |  |
| SCC        | 2PHYS Physics - SCC                            | 60.6                  | 67.1        | 64.16       | 68.54       | 47.07       | -22%                        | -31%                        |  |  |  |
| SCC        | 2KNPE Kinesiology-Physical Ed - SCC            | 46.25                 | 53.84       | 52.94       | 23.66       | 16.23       | -65%                        | -31%                        |  |  |  |
| SCC        | 2GSWS Gender Sexuality Women Studies           |                       | 10.7        | 10.4        | 10.4        | 6.6         | N/A                         | -37%                        |  |  |  |
| SCC        | 2CJ Criminal Justice - SCC                     | 10.97                 | 10.54       | 11.61       | 6.68        | 4.13        | -62%                        | -38%                        |  |  |  |
| SCC        | 2EDUC Education - SCC                          | 8.72                  | 11.63       | 11.59       | 18.74       | 11.58       | 33%                         | -38%                        |  |  |  |
| SCC        | 2KNIA Kinesiology-Intercol Ath-SCC             | 18.27                 | 20.64       | 18.31       | 27.94       | 15.54       | -15%                        | -44%                        |  |  |  |
| SCC        | 2ACE American College English- SCC             | 5.68                  | 4.24        | 3.89        | 1.08        | 0.6         | -89%                        | -44%                        |  |  |  |
| SCC        | 2MGMT Management - SCC                         |                       | 11.55       | 1.6         | 7.79        |             | N/A                         | -100%                       |  |  |  |
| SCC        | 2FREN French - SCC                             | 3.13                  | 3.76        | 3.34        | 4.59        |             | -100%                       | -100%                       |  |  |  |

## DEMW Mtg - Action Items 7/21/22 pg. 14

From: <u>Duenez, Patricia</u>
To: <u>Duenez, Patricia</u>

Subject: VII FW: Next DEMW Meeting & Action Items

Date: Tuesday, August 23, 2022 3:54:30 PM

Attachments: <u>image001.png</u>

From: Pham, Nga <Pham\_Nga@rsccd.edu> Sent: Tuesday, August 23, 2022 1:42 PM

To: Duenez, Patricia <Duenez\_Patricia@rsccd.edu>; Castro, Melba <Castro\_Melba@sccollege.edu>; Diaz, Darlene <Diaz\_Darlene@sccollege.edu>; Howard, Adam <Howard\_Adam@rsccd.edu>; Hubbard, Vaniethia <Hubbard\_Vaniethia@sac.edu>; Kennedy, James <Kennedy\_James@sac.edu>; Lamb, Jeffrey <Lamb\_Jeffrey@sac.edu>; Nguyen, Thao <Nguyen\_Thao@rsccd.edu>; Nguyen, William <Nguyen\_William@sac.edu>; Rutan, Craig <Rutan\_Craig@sccollege.edu>; Steffens, John <Steffens\_John@sac.edu>; Isbell, James <Isbell\_James@sac.edu>; Vargas, Jose <Vargas\_Jose@sccollege.edu>; Rodriguez, Lilia <Rodriguez\_Lilia@sccollege.edu>; Davaloz, Dalilah <Davaloz\_Dalilah@sac.edu>; Brathwaite, Nhadira <Brathwaite\_Nhadira@rsccd.edu>; Martinez, Daniel <Martinez\_DanielN@sac.edu>; Gonzalez, Jesse <Gonzalez\_Jesse@rsccd.edu>; Voelcker, Aaron <Voelcker\_Aaron@sccollege.edu>; Santoyo, Sarah <Santoyo\_Sarah@rsccd.edu>
Cc: Davis, Adriene <Davis\_Adriene@rsccd.edu>; Nguyen, Tyler <Nguyen\_Tyler@rsccd.edu>
Subject: RE: Next DEMW Meeting & Action Items

Thank you, Patricia, for reminder to follow up on the action items.

For Item VII, please see attached link of the Power Bi Visual that Tyler Nguyen created in which we can use to track enrollment and FTES (based on IT Repository Report RG541). This interactive tool gives users the ability to query data in many dimensions (college, term, department, course, modality, course funding source, academies/apprenticeship, CTE courses, start date, etc.): <a href="https://rsccd.edu/Departments/Research/Pages/RG541.aspx">https://rsccd.edu/Departments/Research/Pages/RG541.aspx</a>.

Please feel free to "play" the tool from the researchers' perspective and give us feedback as the tool is only effective if users find it useful for their decision making. We look forward to hearing back from you.

Nga

**From:** Duenez, Patricia < <u>Duenez Patricia@rsccd.edu</u>>

**Sent:** Monday, August 15, 2022 3:02 PM

To: Castro, Melba <<u>Castro\_Melba@sccollege.edu</u>>; Diaz, Darlene <<u>Diaz\_Darlene@sccollege.edu</u>>; Howard, Adam <<u>Howard\_Adam@rsccd.edu</u>>; Hubbard, Vaniethia <<u>Hubbard\_Vaniethia@sac.edu</u>>; Kennedy, James <<u>Kennedy\_James@sac.edu</u>>; Lamb, Jeffrey <<u>Lamb\_Jeffrey@sac.edu</u>>; Nguyen, Thao <<u>Nguyen\_Thao@rsccd.edu</u>>; Nguyen, William <<u>Nguyen\_William@sac.edu</u>>; Pham, Nga <<u>Pham\_Nga@rsccd.edu</u>>; Rutan, Craig <<u>Rutan\_Craig@sccollege.edu</u>>; Steffens, John <<u>Steffens\_John@sac.edu</u>>; Isbell, James <<u>Isbell\_James@sac.edu</u>>; Vargas, Jose <<u>Vargas\_Jose@sccollege.edu</u>>; Davaloz, Dalilah

<<u>Davaloz\_Dalilah@sac.edu</u>>; Brathwaite, Nhadira <<u>Brathwaite\_Nhadira@rsccd.edu</u>>; Martinez, Daniel <<u>Martinez\_DanielN@sac.edu</u>>; Gonzalez, Jesse <<u>Gonzalez\_Jesse@rsccd.edu</u>>; Voelcker,

#### Rancho Santiago Community College District 2022FA College Credit Enrollment Comparison

| TERM                         | START DATE              | END DATE            |                           |                    | ENSUS DATE REG S |                   | SNAPSH    | SNAPSHOT DATE  |           |
|------------------------------|-------------------------|---------------------|---------------------------|--------------------|------------------|-------------------|-----------|----------------|-----------|
| CURRENT: 2022FA              | Monday, August 22, 2022 | Sunday, Decem       | ber 11, 2022              | Tuesday, September | 06, 2022 Monda   | y, April 04, 2022 | Thursday, | August 25, 202 | 2 3       |
| PREVIOUS: 2021FA             | Monday, August 23, 2021 | Sunday, Decem       | Sunday, December 12, 2021 |                    | 07, 2021 Thursd  | ay, July 01, 2021 | Thursday, | August 26, 202 | 1 3       |
|                              |                         | All Students (no ac |                           | ademies)           | Academies        | Dual Enro         | llment    | Positive A     | ttendance |
| Headcount                    |                         | SAC                 | SCC                       | TOTAL              | SAC              | SAC               | SCC       | SAC            | SCC       |
| 2022FA                       |                         | 17,927              | 7,288                     | 25,215             | 3,720            | 1,554             | 530       | 963            | 181       |
| 2021FA                       |                         | 17,031              | 7,144                     | 24,175             | 4,920            | 1,445             | 316       | 734            | 247       |
| Percent Change (2022FA       | A / 2021FA)             | 105.26%             | 102.02%                   | 104.30%            | 75.61%           | 107.54%           | 167.72%   | 131.20%        | 73.28%    |
| FTES (Resident Stude         | nt Only)                |                     |                           |                    |                  |                   |           |                |           |
| 2022FA                       |                         | 4,637.30            | 2,340.95                  | 6,978.25           | 0.00             | 216.58            | 77.56     | 0.05           | 9.02      |
| 2021FA                       |                         | 4,365.30            | 2,265.46                  | 6,630.76           | 2.43             | N/A               | N/A       | 2.64           | 0.00      |
| Percent Change (2022FA       | A / 2021FA)             | 106.23%             | 103.36%                   | 105.24%            | 0.00%            | N/A               | N/A       | 1.89%          | 0.00%     |
| FTES / FTEF (All Stud        | ents)                   |                     |                           |                    |                  |                   |           |                |           |
| 2022FA                       |                         | 13.06               | 13.97                     | 27.03              | N/A              | N/A               | N/A       | N/A            | N/A       |
| 2021FA                       |                         | 12.45               | 13.93                     | 26.38              | N/A              | N/A               | N/A       | N/A            | N/A       |
| Percent Change (2022FA       | A / 2021FA)             | 104.91%             | 100.26%                   | 102.45%            | N/A              | N/A               | N/A       | N/A            | N/A       |
| Enrollment (Seat Cou         | nt)                     |                     |                           |                    |                  |                   |           |                |           |
| 2022FA                       |                         | 42,398              | 18,425                    | 60,823             | 4,852            | 2,359             | 686       | 1,245          | 182       |
| 2021FA                       |                         | 39,947              | 18,106                    | 58,053             | 6,368            | 1,896             | 399       | 986            | 297       |
| Percent Change (2022FA       | A / 2021FA)             | 106.14%             | 101.76%                   | 104.77%            | 76.19%           | 124.42%           | 171.93%   | 126.27%        | 61.28%    |
| <b>Section Count (Active</b> | Sections)               |                     |                           |                    |                  |                   |           |                |           |
| 2022FA                       |                         | 2,012               | 745                       | 2,757              | 301              | N/A               | N/A       | 67             | 10        |
| 2021FA                       |                         | 1,870               | 710                       | 2,580              | 550              | N/A               | N/A       | 56             | 17        |
| Percent Change (2022FA       | A / 2021FA)             | 107.59%             | 104.93%                   | 106.86%            | 54.73%           | N/A               | N/A       | 119.64%        | 58.82%    |
| Enrollment divided by        | Section                 |                     |                           |                    |                  |                   |           |                |           |
| 2022FA                       |                         | 21.07               | 24.73                     | 45.80              | 16.12            | N/A               | N/A       | 18.58          | 18.20     |
| 2021FA                       |                         | 21.36               | 25.50                     | 46.86              | 11.58            | N/A               | N/A       | 17.61          | 17.47     |
|                              |                         |                     |                           |                    |                  |                   |           |                |           |

97.74%

139.22%

N/A

N/A

105.54%

104.18%

#### Notes:

Percent Change (2022FA / 2021FA)

98.64%

96.98%

RG0542X: Printed: 8/25/2022 11:23:27 AM

<sup>\*</sup> **Term**: The reporting term where the section ends.

<sup>\*</sup> Days: The number of days into the term from the term start date. A negative number shows the number of days before the term start date.

<sup>\*</sup> Headcount: The unduplicated resident student count enrolled in the term with a status of 'A'dd, 'N'ew, 'D'rop (on or after the census date)

<sup>\*</sup> Enrollment / Seat Count: The duplicated resident student count enrolled in the term with a status of 'A'dd, 'N'ew, 'D'rop (on or after the census date)

<sup>\*</sup> Section Count: All active sections in the term including Crosslisted Sections

<sup>\*</sup> Academies: Census resident student enrollment and sections with a subject of CJA, FAC, FOT, FTC, or FSA at Santa Ana College

<sup>\*</sup> Dual Enrollment: Census resident enrollment of students with student type of CAPU, CAPL, DUALU, DUALL, or MCHS. Handled by Student Type not section based

<sup>\*</sup> Positive Attendance: Current enrollment and sections with 'PAC' Funding Accounting Method and not in Academies or Apprenticeship programs

<sup>\*</sup> All Students (no academies) includes dual enrollment and positive attendance figures for both headcount and FTES.

<sup>\*</sup> Dual enrollment FTES snapshots added to report starting 2/4/2022. Percentage change will be available beginning in February 2023.

<sup>\*</sup> Report Data Sources: RG0540, RG0940, DASHBOARD

#### **Rancho Santiago Community College District 2022FA District Enrollment Comparison TERM** START DATE **END DATE CENSUS DATE REG START DATE SNAPSHOT DATE** DAYS **CURRENT: 2022FA** Monday, August 22, 2022 Sunday, December 11, 2022 Tuesday, September 06, 2022 Monday, April 04, 2022 Thursday, August 25, 2022 2022FAN Monday, August 22, 2022 Thursday, December 15, 2022 Thursday, December 15, 2022 Thursday, August 25, 2022 3 2 PREVIOUS: 2021FA Monday, August 23, 2021 Sunday, December 12, 2021 Tuesday, September 07, 2021 Thursday, July 01, 2021 Wednesday, August 25, 2021FAN Monday, August 23, 2021 Saturday, December 18, 2021 Saturday, December 18, 2021 Wednesday, August 25, 2 **All Students** Headcount SCC SAC CEC OEC RSCCD TOTAL 2022FA 17,927 7,288 6,436 2,774 34,425 2021FA 7.056 16.978 5.150 2.766 31.950 Percent Change (2022FA / 2021FA) 103.29% 107.75% 105.59% 124.97% 100.29% FTES (Resident Student Only) 2022FA 2.340.95 8.048.88 4.637.30 704.47 366.16 2021FA 4,361.70 2,258.96 748.61 356.35 7,725.62 Percent Change (2022FA / 2021FA) 106.30% 103.63% 94.10% 102.75% 104.18% FTES / FTEF (All Students) 2022FA 13.06 13.97 16.58 8.62 52.22 2021FA 12.44 13.89 55.71 19.90 9.47 Percent Change (2022FA / 2021FA) 104.97% 100.54% 83.30% 90.95% 93.74% **Enrollment (Seat Count)** 2022FA 42,398 18,425 10,523 6,331 77,677 17.962 2021FA 39.899 8.932 7.024 73.817 102.58% 105.23% Percent Change (2022FA / 2021FA) 106.26% 117.81% 90.13% Section Count (Active Sections) 2022FA 745 2.012 566 681 4.004 2021FA 1.856 716 475 439 3.486 Percent Change (2022FA / 2021FA) 108.41% 104.05% 119.16% 155.13% 114.86% **Enrollment divided by Section** 2022FA 21.07 24.73 18.59 9.30 73.69 2021FA 21.50 25.09 18.80 16.00 81.39 Percent Change (2022FA / 2021FA) 98.02% 98.58% 98.87% 58.10% 90.54%

#### Notes:

RG0542X: Printed: 8/25/2022 11:24:23 AM

<sup>\*</sup> Term: The reporting term where the section ends.

<sup>\*</sup> Days: The number of days into the term from the term start date. A negative number shows the number of days before the term start date.

<sup>\*</sup> Headcount: The unduplicated resident student count enrolled in the term with a status of 'A'dd, 'N'ew, 'D'rop (on or after the census date)

<sup>\*</sup> Enrollment / Seat Count: The duplicated resident student count enrolled in the term with a status of 'A'dd, 'N'ew, 'D'rop (on or after the census date)

<sup>\*</sup> Section Count: All active sections in the term including Crosslisted Sections

<sup>\*</sup> Academies: Census resident student enrollment and sections with a subject of CJA, FAC, FOT, FTC, or FSA at Santa Ana College

<sup>\*</sup> Dual Enrollment: Census resident enrollment of students with student type of CAPU, CAPL, DUALU, DUALL, or MCHS. Handled by Student Type not section based

<sup>\*</sup> Positive Attendance: Current enrollment and sections with 'PAC' Funding Accounting Method and not in Academies or Apprenticeship programs

<sup>\*</sup> Report Data Sources: RG0540, RG0940, DASHBOARD

#### Fiscal Resources Committee

Via Zoom Video Conference Call 1:34 p.m. – 2:19 p.m.

#### **Meeting Minutes for August 17, 2022**

**FRC Members Present:** Iris Ingram, Morrie Barembaum, Adriene "Alex" Davis, Steven Deeley, Noemi Guzman, Bart Hoffman, Jim Isbell, Adam O'Connor, Craig Rutan and Arleen Satele

**FRC Members Absent:** Safa Hamid, Yara Hernandez, William Nguyen, Veronica Munoz and Vanessa Urbina

**Alternates/Guests Present:** Erika Almaraz, Jason Bui, Melba Castro, Elvia Garcia, Gina Huegli, Kelvin Leeds, Annebelle Nery, Thao Nguyen, Jose Vargas, Kennethia Vega and Barbie Yniguez

- 1. Welcome: Ingram called the meeting to order at 1:34 p.m. via zoom.
- 2. State/District Budget Update
  - 2022/23 Advance Apportionment:
    - Memo
    - o Exhibit R FY 2022-23 Advance Apportionment (July 2022)
    - Exhibit A Payments by Program (July 2022)
  - SSC CCCCO Releases Lottery Rate Accruals and Revenue Projections
  - SSC Minimum Wage-Future Forecast
  - SSC Dartboard for 2022-23 Enacted Budget Now Available
  - SSC Inflation Beginning to Affect State Revenues
  - SSC Economy Gets Bad Signal
  - SSC End of Session Preview
  - SSC Pension Funds Report Investment Losses

Ingram referenced the above documents as information and resources for further understanding including advance apportionment, exhibits R and A, lottery rate accruals and revenue projections, minimum wage forecasting, dartboard and economic changes ahead including projected losses for STRS and PERS pension plans.

#### 3. Proposed Adopted General Fund Budget – Action Item

O'Connor screen shared and reviewed pages 26-62 of the meeting materials related to general fund budget beginning with Fund 11 (ongoing unrestricted general fund), Fund 13 (one-time unrestricted general fund), and combination of the two funds, followed by Fund 12 (restricted general fund). He referenced and reviewed close out documents for 2021-22 that becomes the groundwork for building the proposed adopted budget for 2022-23 as follows:

• Budget Assumptions Update

Changes include P3 at just shy of 25,000 FTES, hopefully recal will demonstrate additional growth. With new rate increases, RSCCD is projected to be out of hold harmless and will add in \$816,000 in new additional revenue. That raised deficit factor slightly over \$3.9 million. Increases to EPA, lottery, part-time faculty compensation, college promise, and mandates block grant were updated using the advance apportionment FTES numbers. Interest rates are going up and now there is an estimated decrease of only \$100,000 (instead of \$200,000) for interest earnings. Apprenticeship revenue is updated with corresponding expenditures at 80%. Scheduled maintenance is now estimated a little lower at \$18.9 million. There were no changes to the expenditure side. Recap of all changes was reviewed to "almost break even" for the fiscal year with small deficit of \$27,000 added to the structural deficit bringing it to a total deficit of \$2.4 million and would be covered through the SRP

DRAFT

right sizing fund. SRP savings of \$5.5 million for 2022/23, one-time faculty allocation and FON penalty will net additional overall savings.

Lastly, the starting place for 2022/23 is based on 2021/22 annual which demonstrates a shift of about a half million between the colleges, however, that isn't shifted, but demonstrates only how the model would work because the numbers will change at recal, P1, P2, and final P3. This is always included in the budget book as information.

2021/22 Recap of Unrestricted General Fund - Major Changes Comparing Adopted Budget to Actuals O'Connor reviewed 2021-22 recap (page 66) and provided explanation of the differences between actual and adopted budget, noting apportionment received was actually \$3.6 million more than budgeted due to no deficit for the year and therefore RSCCD was able to take in one-time funds for the current year. Another \$2.5 million was added for prior year apportionment that was also due to reduction in deficit for the prior year. That made a huge difference in the budget. Also had Intrafund transfer that was anticipated using HEER Funds that wasn't actually needed, and \$1.1 million was booked for lost revenue. There was also \$2 million for full-time faculty funds that were received, but not budgeted because it was a new allocation that arrived after the adopted budget and is for faculty that were hired for this fall semester. Because the funds arrived in 2021-22, but the faculty didn't begin until 2022-23 there were not expenditures against this fund. All totaled, the budget was increased by approximately \$6.7 million on the revenue side. On the expenditure side, the 1300, 1400 hourly accounts were overspent by \$2.9 million. Other salaries and benefits had a big savings because of SRP and not filling all of the positions for those vacancies (approximately \$9 million). This recap is for all the unrestricted fund 11 and fund 13. Adopted budget was at \$205 million (revenue) and adopted budget (expenditures) at \$219 million. However, the difference for actual revenue at \$212 million and actual expenditures at \$199 million is an additional \$13 million added to the ending fund balance.

O'Connor then reviewed details for the 1300 and 1400 accounts with SAC overspent by \$1.9 million and SCC overspent at just over \$1 million. He cautioned that with growth in enrollment, the colleges need to ensure that budget is covered appropriately for these categories.

O'Connor also reviewed the breakdown of the fund balance to include 2021-22 beginning fund balance (\$46 million), 2021/22 change in in fund balance (\$13 million) and ending balance for fiscal year 2021/22 and beginning balance for fiscal year 2023/23 at \$59 million. He reviewed carryover funds and other contingency funds and demonstrated it graphically. Biggest change is the SRP savings. The commitment to the Board of Trustees was to save over \$32 million in five years.

Questions were asked and answers provided including the inquiry regarding 5900 account that increased by 1000%. T. Nguyen explained that many times, the 5999 account is used as a holding account until the budget is distributed to other lines. As of recent, the current fund 12, 5900 account, is just over \$15 million and includes carryover budget, deletions, and set-up for any new budgets. It was confirmed that actuals for this account at the end of the year may not be here but distributed to other places within the budget. It was further explained that fund 12 is built all year long as new grants are received and changes made throughout the year. Most allocations aren't received until the fall and therefore approximately 85% of the prior level is used to develop the next budget. When asked about the projected SCFF Base Increase (\$816,202), O'Connor explained it is the difference beyond hold harmless. Though the district received several million more in the calculation, it represents the actual amount which passes hold harmless that can be booked as additional revenue.

For clarification purposes, it was stated the purpose of today's action is to approve the proposed adopted general fund budget as presented knowing there will be changes in the future. There will be opportunity to continue dialog as changes are made.

It was moved by Hoffman and seconded by Isbell to approve the proposed adopted general fund budget 2022-23 as presented. The motion passed unanimously.

#### 4. Closeout of 2021/22 Budget

• Recap of 2021/22 SCFF Metrics

O'Connor reviewed the metrics for SCFF with final annual total at 67.73% SAC and 32.27% SCC and into hold harmless for \$8.1 million for 2021-22. Based on new rate increases, RSCCD is projected to be out of hold harmless for 2022-23. Ingram further explained being out of hold harmless makes RSCCD eligible for COLA next year and any eligible state-wide growth money – next year would be additional revenue for the district. While this is good news, and technically, RSCCD will be out of the hold harmless and must maintain growth, the fiscal cliff still exists but may not be as steep. Potentially the fiscal cliff looms in the background and staff remains mindful of potential affects. It was stated that RSCCD is out of hold harmless due to funding rate increases not growth. For 2022-23 all new rates will be included in the RSCCD model as well. The colleges still need to grow and maintain a large college status. A recal for 2021-22 may change the FTES to maintain the large college status.

• Final Budget Allocation Model Distribution of Carryover

O'Connor reviewed the closeout of 2021-22 using the earned rates as of annual and a couple of additions, including the additional handout that was included on the website. It was noted that institutional costs had increased significantly because of the Less SRP Carryover and Less One Time Faculty Hiring that doesn't change the bottom line, but they aren't actually costs but unspent funds due to SRP and one-time faculty hiring funds; both are added to the SRP right sizing contingency account and are not shown as an expense. That left \$138 million of revenue to flow to the colleges. The end result of carryover for fund 11 of \$8 million for SAC and \$3.8 million for SCC. This adds to carryover funds in fund 13 for a total of \$6.5 million for SAC and just over \$5 million for SCC.

#### • 50% Law Compliance Update

O'Connor reviewed how the district ended the year for the 50% law compliance with SAC at 65.45%, SCC at 61.94% the district is low at 15.65% and the combined total is 54.10% as compared to 54.16% last year. The district overall is very close and well above the 50% law. There was a question about the trend line for expenditures for the 50% over the last five (5) years...slowly increasing or remaining steady. Prior year combined totals include 54.16% for last year, 54% prior to that, 55.11% for 2018-19 and 55.08% for 2017-18. So it has trended down slightly in the last few years. It was agreed that prior year information would be distributed to all FRC members and posted as an additional handout which includes the college specific data as well for the last five (5) as it was stated the faculty want to know how much was spent on instruction.

#### 5. Standing Report from District Council – Jim Isbell

Through a collaborative effort of Rutan and Isbell a brief report on the actions of the July 18, 2022, District Council were noted with approval of three new positions in P&C and revised Administrative Regulations 7125 – Reclassification and Special Pay, 7250 – Educational Administration – Workweek and 7260 – Classified Supervisors and Managers – Workweek (that outlines the 40-hour workweek) and prohibits managers from teaching classes in the district.

#### 6. Informational Handouts

- District-wide expenditure report link: <a href="https://intranet.rsccd.edu">https://intranet.rsccd.edu</a>
- Vacant Funded Position List as of August 10, 2022
- FINAL Measure "Q" Project Cost Summary as of June 30, 2022
- Monthly Cash Flow Summary as of July 31, 2022
- SAC Planning and Budget Committee Agendas and Minutes
- SCC Budget Committee Agendas and Minutes
- Districtwide Enrollment Management Workgroup Minutes

Information handouts above were referenced for further review. O'Connor further explained the Measure Q project cost summary is the final report and all funds have been spent.

#### 7. Approval of FRC Minutes – July 6, 2022

A motion by O'Connor was seconded by Satele to approve the minutes of the July 6, 2022 meeting as presented. There were no questions, comments or corrections and the motion passed with two abstentions by Hoffman and Davis.

#### 8. Other

#### **Next FRC Committee Meeting:**

The next FRC meeting is scheduled for Wednesday, September 21, 2022, 1:30-3:00 p.m.

It was moved by Hoffman and seconded by Davis to adjourn the meeting at 2:19 p.m. The motion passed unanimously.